

## REPORT OF TRUST FUNDS

REQUIRED BY SECTION 215.3206(3), FLORIDA STATUTES

For Fiscal Year Ended June 30, 2013

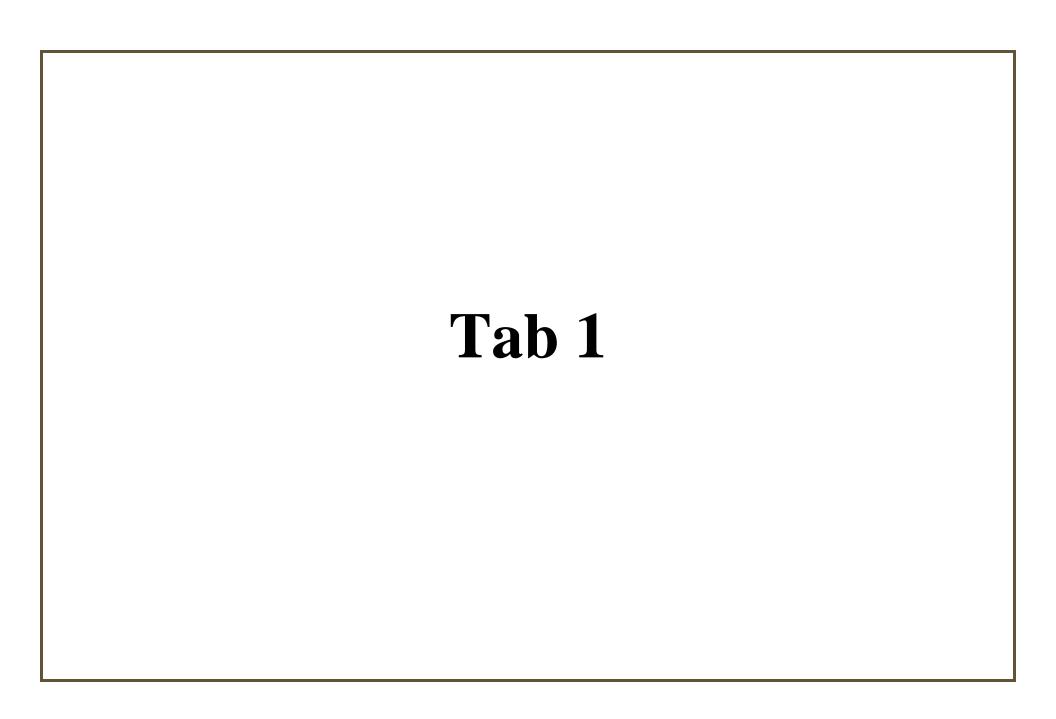
## REPORT OF TRUST FUNDS

REQUIRED BY SECTION 215.3206(3), FLORIDA STATUTES

- **Tab 1:** List of trust funds that are exempt from automatic termination pursuant to the provisions of Section 19(f)(3), Article III of the State Constitution. Revenues of these trust funds are presented by revenue categories for each of the last four fiscal years ended June 30.
- **Tab 2:** List of trust funds that are scheduled to terminate during the period September 1, 2013 through August 31, 2014.

## **SUPPLEMENTAL INFORMATION**

**Tab 3**: Trust funds scheduled for legislative review in accordance with Section 215.3208, Florida Statutes, during the regular session of the Legislature in year 2014.



#### **Trust Funds Exempt from Automatic Termination**

Revenues for the Fiscal Years Ended June 30

	2013	2012	2011	2010
370000 DEPARTMENT OF ENVIRONMENTAL PROTECTION	ON			
370000 - 20 - 2 - 332011 FLORIDA PRESERVATION 2000	TRUST FUND			
002100 LAND SALES OR LEASES	19,350.00	4,150.00	.00	.00
Total Revenues for Fund 332011	19,350.00	4,150.00	.00	.00
370000 - 20 - 2 - 348014 FL FOREVER NON-BOND FUND	ING SOURCES			
000500 INTEREST	.00	.00	92,710.72	.00
001500 TRANSFERS	.00	1,864,369.00	10,500,000.00	.00
001800 REFUNDS	397,662.20	69,287.20	.00	.00
002000 SALE OF INVESTMENTS	3,367,054.38	1,774,276.29	305,430.12	5,261,097.05
002100 LAND SALES OR LEASES	.00	9,400.00	.00	866,674.34
Total Revenues for Fund 348014	3,764,716.58	3,717,332.49	10,898,140.84	6,127,771.39
370000 - 20 - 2 - 348018 FL FOREVER TF SER 2008 ISS3/	/SER2009 ISS1			
001500 TRANSFERS	.00	.00	.00	.00
001800 REFUNDS	.00	.00	.00	.00
002000 SALE OF INVESTMENTS	.00	.00	.00	51,078,887.99
Total Revenues for Fund 348018	.00	.00	.00	51,078,887.99
370000 - 20 - 2 - 348019 FL FOREVER SERIES 2009 ISSU	JE 2 - TAX EXEMPT			
001800 REFUNDS	.00	.00	.00	.00
002000 SALE OF INVESTMENTS	.00	.00	32,081,402.22	56,435,352.96
002200 SALE OF BONDS/REVENUE CERTIFIC	.00	.00	.00	83,348,334.79
Total Revenues for Fund 348019	.00	.00	32,081,402.22	139,783,687.75
370000 - 20 - 2 - 348020 FL FOREVER SERIES 2009 ISSU	JE 3 - BUILD AMERICA			
000500 INTEREST	.00	.00	.00	.00
001800 REFUNDS	.00	.00	2,809.94	.00
002000 SALE OF INVESTMENTS	14,164,207.77	27,609,824.72	74,221,382.82	.00
002200 SALE OF BONDS/REVENUE CERTIFIC	.00	.00	.00	157,651,665.21
Total Revenues for Fund 348020	14,164,207.77	27,609,824.72	74,224,192.76	157,651,665.21

370000 - 2	20 - 2 - 423001 LAND ACQUISITION TRUST FUND				
000100	FEES	220,992.35	377,960.21	361,992.00	346,114.55
000400	MISCELLANEOUS RECEIPTS	138.00	13,489.18	2,161.64	1,377.00
000500	INTEREST	33,769.91	80,421.73	49,511.96	18,506.52
001100	OTHER GRANTS	.00	237.99	.00	.00
001200	FINES, FORFEITURES, JUDGEMENTS	.00	10,163.95	77.36	5,846.32
001202	PENALTIES	.00	.00	.00	.00
001204	RESTITUTION	.00	.00	.00	.00
001500	TRANSFERS	10,003,582.34	10,100,631.23	13,970,906.39	3,017,585.41
001600	DISTRIBUTION-TRANSFERS REQUIRE	482,402,823.63	501,294,794.00	495,858,422.44	485,578,885.33
001800	REFUNDS	850,814.93	56,465.28	35,521.40	69,033.26
001801	REIMBURSEMENTS	195.65	.00	.00	.00
001900	SALES OF GOODS AND SERVICES	.00	11,558.80	21,308.50	21,388.75
001903	SALES OF GOODS/SERVICES TO STA	110,000.00	.00	.00	.00
001904	SALE OF GOODS OUTSIDE STATE GO	23.45	.00	.00	.00
002000	SALE OF INVESTMENTS	114,625,000.00	105,850,000.00	162,500,000.00	161,650,000.00
002100	LAND SALES OR LEASES	117,157.70	6,475.36	150,001.15	12,673.18
002900	SALE OF SURPLUS PROPERTY	10,998.09	4,795.42	2,052.17	2,769.43
003700	PRIOR YEAR WARRANT CANCELLATIO	6.25	5.00	1,499.94	208.40
Total Rev	venues for Fund 423001	608,375,502.30	617,806,998.15	672,953,454.95	650,724,388.15

430000 E	DEPARTMENT OF FINANCIAL SERVICES	2013	2012	2011	2010
430000 -	20 - 2 - 123001 TOBACCO SETTLEMENT CLEAR	ING TRUST FUND			
001200	FINES, FORFEITURES, JUDGEMENTS	379,612,382.56	372,736,763.54	383,122,369.51	382,538,060.40
001500	TRANSFERS	186,246,533.70	201,326,994.84	182,251,444.01	207,521,252.89
002000	SALE OF INVESTMENTS	376,890,066.00	378,781,788.87	381,932,613.26	404,429,354.49
Total Re	venues for Fund 123001	942,748,982.26	952,845,547.25	947,306,426.78	994,488,667.78
430000 -	71 - 2 - 720001 TREASURY CASH DEPOSIT TRU	ST FUND DFS			
001200	FINES, FORFEITURES, JUDGEMENTS	.00	.00	.00	.00
002000	SALE OF INVESTMENTS	554,573,924.60	339,255,527.92	302,456,204.89	398,028,969.92
002700	SECURITY/ESCROW DEPOSITS	653,214,955.20	523,817,261.32	269,824,299.64	409,056,597.92
003700	PRIOR YEAR WARRANT CANCELLATIO	.00	.00	6,673.17	.00
Total Re	venues for Fund 720001	1,207,788,879.80	863,072,789.24	572,287,177.70	807,085,567.84
430000 -	71 - 2 - 728001 TREASURER-INVESTMENT TRU	ST FUND DFS			
000500	INTEREST	120,839,231.46	136,843,636.04	154,160,283.85	120,959,094.51
001500	TRANSFERS	.00	295,522.00	.00	.00
004000	OTHER NON OPERATING RECEIPTS	15,629,437,727.42	14,463,387,379.02	14,241,838,620.93	15,503,456,226.45
Total Re	venues for Fund 728001	15,750,276,958.88	14,600,526,537.06	14,395,998,904.78	15,624,415,320.96
430000 -	73 - 2 - 155001 DEFERRED COMPENSATION TF				
000100	FEES	1,210,156.04	1,208,314.81	1,899,252.77	1,294,431.38
000600	EMPLOYEE AND EMPLOYER CONTRIBU	105,140,166.37	110,896,947.02	121,280,915.55	119,924,212.02
001800	REFUNDS	589.08	25,143.54	70,076.21	4,488.67
002000	SALE OF INVESTMENTS	30,516,104.51	498,000.00	350,000.00	565,000.00
Total Re	venues for Fund 155001	136,867,016.00	112,628,405.37	123,600,244.53	121,788,132.07
430000 -	74 - 2 - 024001 AGENTS COUNTY LICENSE TAX	TF			
000300	TAXES	5,176,239.30	4,851,945.00	4,797,651.00	4,874,552.00
Total Re	venues for Fund 024001	5,176,239.30	4,851,945.00	4,797,651.00	4,874,552.00
430000 -	74 - 2 - 385001 PRISON INDUSTRIES TRUST FU	ND			
000400	MISCELLANEOUS RECEIPTS	1,028,675.88	893,966.95	777,475.58	642,430.47
002000	SALE OF INVESTMENTS	154,273.00	.00	.00	318,000.00
Total Re	venues for Fund 385001	1,182,948.88	893,966.95	777,475.58	960,430.47

439000 DIVISION OF ACCOUNTING AND AUDITING	2013	2012	2011	2010
439000 - 74 - 2 - 081001 CHILD SUPPORT CLEARING TRI	IST FLIND R&F			
003700 PRIOR YEAR WARRANT CANCELLATIO	186.72	300.00	.00	451.51
004000 OTHER NON OPERATING RECEIPTS	19,808,600.00	21,672,027.04	23,015,729.71	22,450,054.17
Total Revenues for Fund 081001	19,808,786.72	21,672,327.04	23,015,729.71	22,450,505.68
439000 - 74 - 2 - 101001 COLL. INTERNAL REV. CLEAR T	F BANKG-ACCT/AUD DIV			
000600 EMPLOYEE AND EMPLOYER CONTRIBU	482,987,185.07	500,474,032.09	528,113,462.84	494,987,498.58
Total Revenues for Fund 101001	482,987,185.07	500,474,032.09	528,113,462.84	494,987,498.58
439000 - 74 - 2 - 139001 CONSOLIDATED MISC. DEDUC.	CLEAR B&F ACCTG/AUD	DIV		
004000 OTHER NON OPERATING RECEIPTS	132,539,499.18	145,212,239.92	162,280,006.91	171,401,662.88
Total Revenues for Fund 139001	132,539,499.18	145,212,239.92	162,280,006.91	171,401,662.88
439000 - 74 - 2 - 139002 MISC DEDUC OPS ALTERNATIV	E RETIREMENT PLAN			
004000 OTHER NON OPERATING RECEIPTS	13,546,035.08	13,317,844.26	6,787,005.21	.00
Total Revenues for Fund 139001	13,546,035.08	13,317,844.26	6,787,005.21	.00
439000 - 74 - 2 - 188001 ELECTRONIC FUNDS TRANSFER	R CLEARING TF/SETTLEN	MENT		
004000 OTHER NON OPERATING RECEIPTS	45,425,482,944.45	43,786,477,979.97	46,799,071,719.75	44,845,484,172.96
Total Revenues for Fund 188001	45,425,482,944.45	43,786,477,979.97	46,799,071,719.75	44,845,484,172.96
439000 - 74 - 2 - 188002 FORGED WARRANTS/RECONCIL	LIATION			
004000 OTHER NON OPERATING RECEIPTS	57,282.64	49,971.17	587,851.88	152,776.72
Total Revenues for Fund 188002	57,282.64	49,971.17	587,851.88	152,776.72
439000 - 74 - 2 - 188003 ELECTRONIC FUNDS TRANSFER	R CLEARING TF/RETURNS	S		
004000 OTHER NON OPERATING RECEIPTS	(93,359.45)	202,657.63	1,086,818.02	(809,825.55)
Total Revenues for Fund 188003	(93,359.45)	202,657.63	1,086,818.02	(809,825.55)
439000 - 74 - 2 - 274001 FED. TAX LEVY CLEARING TF B	&F ACCTG/AUD DIV			
001500 TRANSFERS	.00	.00	.00	.00
003700 PRIOR YEAR WARRANT CANCELLATIO	1,101.64	.00	.00	449.24
004000 OTHER NON OPERATING RECEIPTS	4,233,055.99	4,952,879.42	5,066,218.03	4,949,187.42
Total Revenues for Fund 274001	4,234,157.63	4,952,879.42	5,066,218.03	4,949,636.66

439000 - 74 - 2 - 323001 FLORIDA RETIREMENT CLEARING T	RUST FUND DFS			
000600 EMPLOYEE AND EMPLOYER CONTRIBU	447,153,138.99	442,469,768.76	676,437,101.76	622,134,928.88
Total Revenues for Fund 323001	447,153,138.99	442,469,768.76	676,437,101.76	622,134,928.88
439000 - 74 - 2 - 370001 HOSPITAL INSURANCE TAX CLEARIN	NG TRUST FUND B & F			
000600 EMPLOYEE AND EMPLOYER CONTRIBU	131,977,909.24	135,348,937.20	143,432,140.74	145,348,628.51
001800 REFUNDS	.00	.00	.00	.00
Total Revenues for Fund 370001	131,977,909.24	135,345,937.20	143,432,140.74	145,348,628.51
439000 - 74 - 2 - 643001 SOCIAL SECURITY CLEARING TRUS	T FUND B&F-DIV A/A			
000600 EMPLOYEE AND EMPLOYER CONTRIBU	491,587,436.52	459,824,631.00	545,913,040.03	612,675,344.27
Total Revenues for Fund 643001	491,587,436.52	459,824,631.00	545.913.040.03	612.675.344.27

400000 5		2013	2012	2011	2010
480000 L	DEPARTMENT OF EDUCATION				
480000 -	20 - 2 - 004001 LOTTERY CAPITAL OUTLAY & DEE	BT SERVICE TF			
001500	TRANSFERS	302,061,103.45	313,273,423.13	311,268,487.93	310,673,493.75
001800	REFUNDS	.00	.00	.00	.00
002000	SALE OF INVESTMENTS	64,842,464.96	21,237,147.19	67,365,115.30	262,137,316.23
002200	SALE OF BONDS/REVENUE CERTIFIC	99,401,261.64	.00	.00	150,350,973.14
Total Rev	venues for Fund 004001	466,304,830.05	334,510,570.32	378,633,603.23	723,161,783.12
480000 -	20 - 2 - 071001 DIV.OF UNIV CAPITAL IMPROVEMI	ENT FEE TF BOR			
000100	FEES	52,346,363.49	40,055,011.33	37,798,130.33	35,551,838.65
001800	REFUNDS	.00	.00	.00	.00
002000	SALE OF INVESTMENTS	29,168,272.71	36,208,760.41	77,498,069.90	70,799,088.83
Total Re	venues for Fund 071001	81,514,636.20	76,263,771.74	115,296,200.23	106,350,927.48
480000 -	20 - 2 - 178001 EDUCATIONAL ENHANCEMENT TR	RUST FUND DOE & BOR			
001500	TRANSFERS	1,580,612,874.27	1,422,664,893.94	1,248,076,516.43	1,461,915,161.45
001600	DISTRIBUTION-TRANSFERS REQUIRED BY I	142,204,053.64	142,666,705.66	125,017,679.53	136,037,990.67
001800	REFUNDS	474,274.42	1,550,333.16	683,683.15	410,718.47
002000	SALE OF INVESTMENTS	1,482,046,042.37	1,280,586,906.83	1,185,606,220.48	1,330,716,754.03
003700	PRIOR YEAR WARRANT CANCELLATIO	917.10	5,084.75	380.00	2,762.53
Total Re	venues for Fund 178001	3,205,338,161.80	2,847,473,924.34	2,559,384,479.59	2,929,083,387.15
480000 -	20 - 2 - 543001 STATE SCHOOL TRUST FUND DOE	<b>.</b>			
000100	FEES	485,952.27	528,950.29	1,381,762.08	1,356,088.60
000300	TAXES	.00	.00	28,760.18	.00
000400	MISCELLANEOUS RECEIPTS	.00	.00	.00	.00
001200	FINES, FORFEITURES, JUDGEMENTS	1,011,176.43	1,738,334.05	1,579,896.28	1,980,678.67
001500	TRANSFERS	.00	150,000,000.00	.00	.00
001800	REFUNDS	.00	5,920.15	26,427.38	74,792.53
002000	SALE OF INVESTMENTS	272,731,313.67	387,087,091.37	120,245,754.40	92,033,415.00
003600	UNCLAIMED PROPERTY RECEIPTS	221,196,714.86	213,557,179.02	207,508,919.78	154,249,559.05
Total Re	venues for Fund 543001	495,425,157.23	752,917,474.88	330,771,520.10	249,694,533.85

480000 -	20 - 2 - 555001 PUB EDUC CAPITAL OUTLAY & DE	BT SERVICE TF DOE			
000300	TAXES	584,779,276.64	611,034,319.83	639,455,315.48	666,002,731.39
000500	INTEREST	12,125,031.05	12,676,456.94	.00	.00
001500	TRANSFERS	.00	250,000,000.00	.00	.00
001600	DISTRIBUTION-TRANSFERS REQUIRED BY I	418,268,665.92	424,384,069.11	432,191,862.22	431,699,858.51
001800	REFUNDS	680,485.18	945,993.11	1,221,350.06	2,874,496.18
002000	SALE OF INVESTMENTS	2,045,380,148.70	1,500,259,062.14	1,929,974,134.53	1,986,463,763.22
002200	SALE OF BONDS/REVENUE CERTIFIC	.00	75,476,637.60	557,059,256.18	795,326,274.08
Total Re	venues for Fund 555001	3,061,233,607.49	2,874,776,538.73	3,559,901,918.47	3,882,367,123.38
480000 -	20 - 2 - 612001 SCH/DIST & COM COLL DIST CAP	OUTLAY &DEPT SER TF	=		
001500	TRANSFERS	122,244,451.00	119,156,161.00	121,178,075.21	119,570,400.00
001800	REFUNDS	44,000.00	18,869.80	1,811,745.19	.00
002000	SALE OF INVESTMENTS	121,523,290.39	123,540,991.30	125,764,390.37	127,263,627.83
002200	SALE OF BONDS/REVENUE CERTIFIC	.00	.00	32,776,635.61	13,745,688.48
Total Re	venues for Fund 612001	243,811,741.39	242,716,022.10	281,530,846.38	260,579,716.31

	2013	2012	2011	2010
489000 FLORIDA SCHOOL FOR THE DEAF AND THE BLIND				
489000 - 20 - 2 - 555002 PUB ED CAP OUTLAY & DEBT SV FSI	ОВ			
001500 TRANSFERS	6,170,023.81	8,291,647.49	6,938,445.10	14,916,528.67
001800 REFUNDS	1,337.30	.00	3,455.57	42,201.97
Total Revenues for Fund 555002	6,171,361.11	8,291,647.49	6,941,900.67	14,958,730.64

550000 D	EPARTMENT OF TRANSPORTATION	2013	2012	2011	2010
550000 -	10 - 2 - 540001 STATE TRANSPORTATION TF DO	DΤ			
000100	FEES	11,089,414.31	12,564,538.68	5,781,746.38	6,799,001.20
000107	OUTDOOR ADVERTISING FEES	1,428,144.75	.00	.00	.00
000115	ROYALTIES	294,716.38	.00	.00	.00
000200	LICENSES	8,247,958.00	7,936,340.45	8,008,026.27	7,184,449.40
000400	MISCELLANEOUS RECEIPTS	.00	127,195.07	17,501.41	48,091.97
000500	INTEREST	1,453,592.79	2,083,988.06	1,994,983.55	920,561.16
000700	U S GRANTS	1,964,852,936.54	1,971,574,872.60	2,017,757,600.55	1,844,897,360.03
000750	FEDERAL ARRA GRANTS	126,130,827.11	.00	.00	.00
001000	STATE GRANTS	.00	.00	.00	.00
001100	OTHER GRANTS	37,780,222.64	36,081,923.38	51,156,491.76	51,770,186.11
001200	FINES, FORFEITURES, JUDGEMENTS	710,776.50	1,989,131.84	16,543,071.48	15,806,454.40
001202	PENALTIES	.00	.00	.00	.00
001204	RESTITUTION	1,853,351.42	.00	.00	.00
001500	TRANSFERS	3,160,227,721.69	2,840,048,039.39	2,685,845,827.80	2,876,361,595.64
001510	TRANSFER OF FEDERAL FUNDS	1,522,752.49	.00	.00	.00
001520	TRANSFERS - SUBJECT TO SERVICE	7,969,737.93	8,313,249.84	.00	.00
001800	REFUNDS	79,087,701.00	471,333,945.64	503,785,570.92	501,588,275.05
001801	REIMBURSEMENTS	401,611,499.31	.00	.00	.00
001900	SALES OF GOODS AND SERVICES	12,592,435.58	12,121,979.90	14,076,912.79	10,038,891.52
002000	SALE OF INVESTMENTS	3,890,300,000.00	3,722,000,000.00	3,956,000,000.00	4,150,000,000.00
002100	LAND SALES OR LEASES	25,712,511.20	11,036,771.01	12,174,112.78	9,382,261.73
002300	REPAYMENT OF LOANS	8,279,582.38	516,490.38	.00	4,624,401.00
002500	COLLECTIONS OF FEDERAL AND/OR	710,673.54	814,612.22	801,916.47	982,847.94
002700	SECURITY/ESCROW DEPOSITS	1,445,866.23	1,259,979.96	3,556,944.98	1,502,637.41
002800	INSURANCE RECOVERIES-FIRE LOSS	.00	.00	972.90	4,328.35
002900	SALE OF SURPLUS PROPERTY	625,222.26	792,271.08	1,007,351.96	584,811.93
003600	UNCLAIMED PROPERTY RECEIPTS	115,778.95	4,182.02	.00	5,867.86
003700	PRIOR YEAR WARRANT CANCELLATIO	1,222,937.71	314,092.91	235,511.48	262,468.61
003800	12 MONTH OLD WARRANTS (12 MO V	35,894.47	5,699.09	28,592.90	511.75
004000	OTHER NON OPERATING RECEIPTS	8,616,016.90	1,631,063.88	1,787,420.92	1,559,965.80
004700	REPAYMENT OF REVOLVING FUNDS	.00	100.00	.00	.00
005000	SUSPENSE	.00	.00	.00	.00
Total Rev	venues for Fund 540001	9,753,918,272.08	9,102,550,467.40	9,280,560,557.30	9,484,324,968.86

550000 -	20 - 2 - 586001 RIGHT-OF-WAY ACQUISITION/BR	IDGE CONSTRUCTION TF	:		
001500	TRANSFERS	258,176,715.00	185,000,000.00	186,500,000.00	244,000,000.00
001800	REFUNDS	254,100.00	.00	.00	.00
002000	SALE OF INVESTMENTS	212,957,000.00	204,777,000.00	218,163,783.00	122,215,000.00
003700	PRIOR YEAR WARRANT CANCELLATIO	.00	1,107,190.40	1,186,025.00	94,169.00
Total Rev	venues for Fund 586001	471,387,815.00	390,884,190.40	405,849,808.00	366,309,169.00
550000 -	20 - 2 - 586012 ROW/ACQUISITION AND BRIDGE	CONS 2011B			
002200	SALE OF BONDS/REVENUE CERTIFIC	.00	106,326,711.69	.00	.00
Total Rev	venues for Fund 586012	.00	106,326,711.69	.00	.00
550000 -	50 - 2 - 324001 TURNPIKE RENEWAL & REPLACE	EMENT TRUST FUND DOT	г		
001500	TRANSFERS	35,280,000.00	31,300,000.08	22,200,000.00	14,200,000.08
001800	REFUNDS	.00	.00	.00	46,688.63
002000	SALE OF INVESTMENTS	56,080,000.00	23,270,000.00	17,842,000.00	30,763,000.00
2800	INSURANCE RECOVERIES - FIRE LOSSES	.00	.00	.00	.00
Total Rev	venues for Fund 324001	91,360,000.00	54,570,000.08	40,042,000.00	45,009,688.71
550000 -	50 - 2 - 326001 TURNPIKE GENERAL RESERVE T	RUST FUND DOT			
000100	FEES	170,278.00	199,298.72	256,719.24	182,808.99
000120	TOLLS AND ADMISSIONS	16,061.20	.00	.00	.00
000400	MISCELLANEOUS RECEIPTS	.00	.00	2,000.00	1,087.40
000500	INTEREST	463,040.01	296,612.64	167,488.87	9.72
001100	OTHER GRANTS	.00	91,716.07	.00	322,839.28
001200	FINES, FORFEITURES, JUDGEMENTS	30,585.09	31,968.39	7,256.41	8,682.52
001500	TRANSFERS	188,077,889.30	50,645,714.85	231,044,237.55	302,291,372.56
001800	REFUNDS	650,880.46	4,023,737.42	8,828,054.33	9,599,203.51
001801	REIMBURSEMENTS	916,014.11	.00	.00	.00
001900	SALE OF GOODS OUTSIDE STATE GO	965.80	844.35	1,592.91	1,659.69
002000	SALE OF INVESTMENTS	742,773,000.00	340,683,000.00	377,370,000.00	568,018,000.00
002100	LAND SALES OR LEASES	508,014.79	6,967,938.15	9,113,053.78	11,032,483.78
002102	CONCESSIONS	7,055,344.72	.00	.00	.00
002800	INSURANCE RECOVERIES - OTHER	.00	.00	730,763.14	96,847.35
002900	SALE OF SURPLUS PROPERTY	1,557.42	.00	2,880.00	1,520.00
003000	RECEIPTS FROM SBA-EXCLUDING	463,815,173.67	334,077,984.84	346,248,823.29	357,032,972.02
003600	UNCLAIMED PROPERTY RECEIPTS	3,610.20	.00	.00	.00
Total Rev	venues for Fund 326001	1,404,482,414.77	737,018,815.43	973,772,869.52	1,248,589,486.82

550000 - 50	- 2 - 340016 TPK BOND CONST TF 2010B				
002000 S	SALE OF INVESTMENTS	.00	22,880,281.63	229,463,140.55	.00
002200 S	SALE OF BONDS/REVENUE CERTIFIC	.00	.00	.00	250,055,000.00
Total Reven	ues for Fund 340016	.00	22,880,281.63	229,463,140.55	250,055,000.00
550000 - 50	- 2 - 340017 TPK BOND CONST TF 2011A				
002000 S	SALE OF INVESTMENTS	73,987,182.97	27,681,104.59	.00	.00
002200 S	SALE OF BONDS/REVENUE CERTIFIC	.00	108,321,191.10	.00	.00
Total Reven	ues for Fund 340017	73,987,182.97	136,002,295.69	.00	.00
550000 - 50	- 2 - 340018 TPK BOND CONST TF 2012A				
002000 S	SALE OF INVESTMENTS	72,570,129.48	.00	.00	.00
002200 S	SALE OF BONDS/REVENUE CERTIFIC	113,578,748.84	.00	.00	.00
Total Reven	ues for Fund 340018	186,148,878.32	.00	.00	.00

720000 D	DEPARTMENT OF MANAGEMENT SERVICES	2013	2012	2011	2010
720000 -	20 - 2 - 532002 POLICE AND FIREFIGHTERS PR	FMIUM TAX TF DMS			
001500	TRANSFERS	.00	.00	437,358.00	512,354.00
001620	DISTRIBUTIONS - SUBJECT TO SER	170,549,174.95	149,905,041.01	168,378,099.61	154,000,000.00
001800	REFUNDS	231,695.19	2,500.00	12,856.91	197,769.02
001801	REIMBURSEMENTS	.00	.00	.00	.00
002000	SALE OF INVESTMENTS	156,068,000.00	152,021,110.00	146,286,965.00	152,510,000.00
Total Rev	venues for Fund 532002	326,848,870.14	301,928,651.01	315,115,279.52	307,220,123.02
720000 -	60 - 2 - 313001 FLORIDA FACILITIES POOL CLE	ARING TRUST FUND DMS	<b>;</b>		
001500	TRANSFERS	.00	.00	2,491,512.00	2,494,088.00
002100	LAND SALES OR LEASES	190,315.75	97,051,546.54	94,604,576.95	91,415,379.27
002103	RENT FROM STATE AGENCIES	93,939,044.37	.00	.00	.00
Total Rev	venues for Fund 313001	94,129,360.12	97,051,546.54	97,096,088.95	93,909,467.27
720000 -	73 - 2 - 309001 FLORIDA RETIREMENT SYSTEM	TRUST FUND DMS			
000600	EMPLOYEE AND EMPLOYER CONTRIBU	3,493,676.72	1,455,453.84	3,175,453.64	3,139,613.92
001500	TRANSFERS	7,330,905.91	7,567,032.52	629.13	.00
001800	REFUNDS	35,435.83	70,841.25	60,638.04	96,259.19
002000	SALE OF INVESTMENTS	7,495,321,000.00	6,968,930,000.00	6,486,283,000.00	6,246,161,000.00
003700	PRIOR YEAR WARRANT CANCELLATIO	162,950.97	290,373.71	183,644.07	157,737.32
003800	12 MONTH OLD WARRANTS (12 MO V	852,635.21	955,615.26	808,424.52	663,991.70
Total Rev	venues for Fund 309001	7,507,196,604.64	6,979,269,316.58	6,490,511,789.40	6,250,218,602.13
720000 -	73 - 2 - 345001 FL RETIREMENT SYS PRESERVA	ATION OF BENEFITS T F			
000600	EMPLOYEE AND EMPLOYER CONTRIBU	679,029.84	678,691.34	277,239.60	220,816.58
Total Rev	venues for Fund 345001	679,029.84	678,691.34	277,239.60	220,816.58
720000 -	73 - 2 - 515002 SENIOR MANAGEMENT SERVICI	E OPTIONAL ANNTY PRG	DMS		
000600	EMPLOYEE AND EMPLOYER CONTRIBU	361,506.75	505,207.05	584,933.21	596,140.42
002000	SALE OF INVESTMENTS	165,000.00	280,000.00	399,000.00	243,000.00
	venues for Fund 515002	526,506.75	785,207.05	983,933.21	839,140.42

720000 -	73 - 2 - 517001 OPTIONAL RETIREMENT PROGR	AM TRUST FUND DMS			
000600	EMPLOYEE AND EMPLOYER CONTRIBU	165,654,642.73	220,601,340.53	221,688,501.85	207,059,647.56
002000	SALE OF INVESTMENTS	45,537,200.00	31,213,500.00	51,859,500.00	26,851,073.18
Total Rev	venues for Fund 517001	211,191,842.73	251,814,840.53	273,548,001.85	233,910,720.74
700000	72 2 502004 DETIDES USALTHUNGUDANCE C	HDCIDY TRUCT FUND DM	10		
	73 - 2 - 583001 RETIREE HEALTH INSURANCE S		-	70.054.07	400 700 54
000600	EMPLOYEE AND EMPLOYER CONTRIBU	56,231.69	94,617.40	79,951.97	108,730.54
001800	REFUNDS	.00	959.35	.00	.00
002000	SALE OF INVESTMENTS	390,900,000.00	374,400,000.00	356,200,000.00	338,800,000.00
lotal Rev	venues for Fund 583001	390,956,231.69	374,495,576.75	356,279,951.97	338,908,730.54
720000 -	73 - 2 - 667002 STATE EMPLOYEES LIFE INSURA	ANCE TRUST FUND DMS			
000600	EMPLOYEE AND EMPLOYER CONTRIBU	31,007,318.97	30,117,127.53	31,395,733.52	35,332,349.61
001500	TRANSFERS	.00	.00	.00	1,400,000.00
001800	REFUNDS	.00	.00	.00	665,010.00
002000	SALE OF INVESTMENTS	26,874,000.00	25,977,000.00	31,121,000.00	31,095,000.00
003700	PRIOR YEAR WARRANT CANCELLATIO	372.18	370.60	148.23	170.48
Total Rev	venues for Fund 667002	57,881,691.15	56,094,498.13	62,516,881.75	68,492,530.09
720000 -	73 - 2 - 668003 STATE EMPLOYEES HEALTH INS	SURANCE TRUST FUND D	MS		
000600	EMPLOYEE AND EMPLOYER CONTRIBU	1,804,807,551.91	1,841,249,842.21	1,796,192,056.77	1,736,545,372.38
001200	FINES, FORFEITURES, JUDGEMENTS	70,162.40	282,605.13	832,752.60	6,548.15
001202	PENALTIES	910,651.01	.00	.00	.00
001500	TRANSFERS	23,500,000.00	19,000,000.00	15,550,000.00	19,600,000.00
001800	REFUNDS	19,042,286.24	38,112,797.66	34,908,639.24	33,777,400.21
001801	REIMBURSEMENTS	34,056,935.41	.00	.00	.00
002000	SALE OF INVESTMENTS	863,971,000.00	969,281,000.00	1,157,266,098.08	1,030,420,000.00
003700	PRIOR YEAR WARRANT CANCELLATIO	19,963.19	64,238.13	7,965.00	4,699.89
Total Rev	venues for Fund 668003	2,746,378,550.16	2,867,990,483.13	3,004,757,511.69	2,820,354,020.63
720000 -	73 - 2 - 671002 STATE EMPLOYEES DISABILITY	INSURANCE TF DMS			
000600	EMPLOYEE AND EMPLOYER CONTRIBU	513,598.28	526,797.87	537,624.86	555,726.87
001800	REFUNDS	745.15	7,242.03	975.74	826.13
002000	SALE OF INVESTMENTS	.00	.00	32,000.00	1,322,000.00
Total Rev	venues for Fund 671002	514,343.43	534,039.90	570,600.60	1,878,553.00

#### 720000 - 73 - 2 - 705001 FRS CONTRIBUTIONS CLEARING TF

 000600
 EMPLOYEE AND EMPLOYER CONTRIBU
 2,754,699,383.12
 2,735,133,036.01
 3,775,796,222.99
 3,495,417,484.16

 Total Revenues for Fund 705001
 2,754,699,383.12
 2,735,133,036.01
 3,775,796,222.99
 3,495,417,484.16

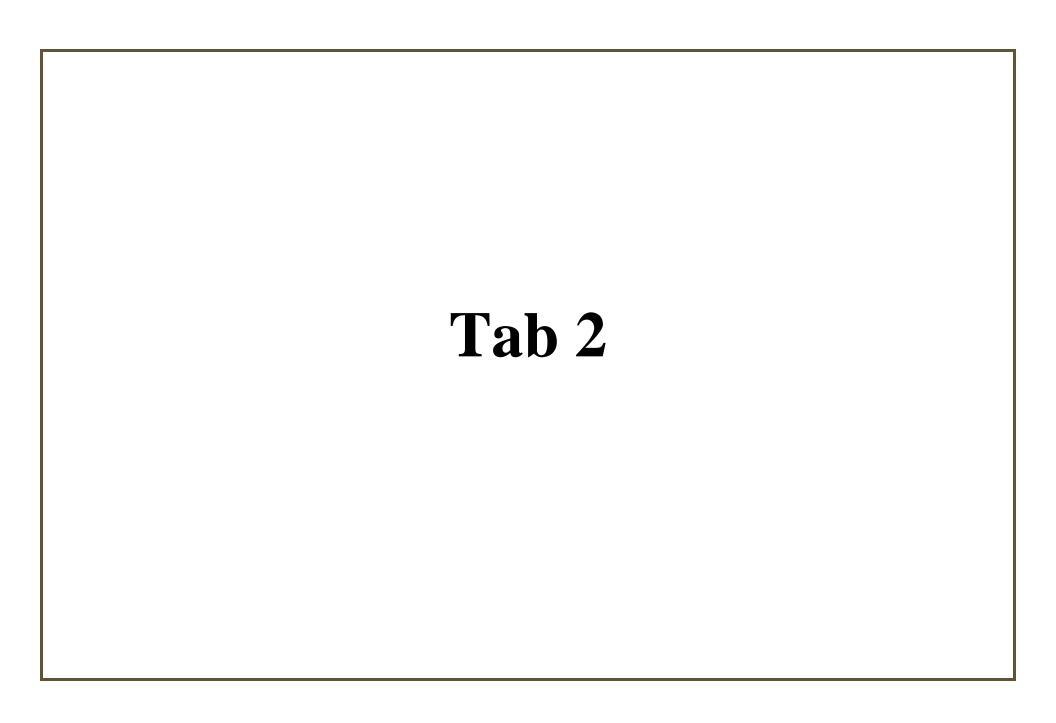
		2013	2012	2011	2010
730000 D	DEPARTMENT OF REVENUE				
730000 -	20 - 2 - 166001 DOCUMENTARY STAMP TAX CL	EARING TRUST FUND			
000300	TAXES	1,643,367,427.85	1,261,620,630.72	1,150,750,496.00	1,078,561,961.07
001800	REFUNDS	2,187.73	19,803.83	125,413.04	604,007.38
003700	PRIOR YEAR WARRANT CANCELLATIO	.00	.00	.00	718.20
004000	OTHER NON OPERATING RECEIPTS	28,673,920.36	23,716,398.78	19,804,772.46	14,422,771.76
Total Rev	venues for Fund 166001	1,672,043,535.94	1,285,356,833.33	1,170,680,681.50	1,093,589,458.41
730000 -	20 - 2 - 319001 FUEL TAX COLLECTION TRUST	FUND			
000300	TAXES	1,693,652,097.33	2,266,705,361.50	2,337,397,845.66	2,266,911,197.70
000318	AVIATION FUEL TAX	42,621,925.86	.00	.00	.00
000331	STATE COMP. ENHANCED TRANSPORT	603,812,098.20	.00	.00	.00
001800	REFUNDS	110,621.45	36,053.25	353,991.09	248,969.38
003700	PRIOR YEAR WARRANT CANCELLATIO	.00	187,514.15	6,396.42	.00
Total Rev	venues for Fund 319001	2,340,196,742.84	2,266,928,928.90	2,337,758,233.17	2,267,160,167.08
730000 -	20 - 2 - 492002 MOTOR VEHICLE WARRANTY T	RUST FUND DOR			
000100	FEES	1,886,156.32	1,685,907.21	1,523,778.24	1,350,685.40
001500	TRANSFERS	402.00	576.00	540.00	1,104.00
001800	REFUNDS	3,578.33	3,642.00	5,358.00	18,082.93
Total Rev	venues for Fund 492002	1,890,136.65	1,690,125.21	1,529,676.24	1,369,872.33
730000 -	20 - 2 - 494001 MOTOR VEHICLE RENTAL SUR	CHARGE CLEARING TF DO	OR .		
000100	FEES	145,637,173.95	137,383,036.98	125,331,687.66	116,799,468.53
001800	REFUNDS	13,095,409.84	12,395,685.13	10,973,638.93	9,763,737.05
Total Rev	venues for Fund 494001	158,732,583.79	149,778,722.11	136,305,326.59	126,563,205.58
730000 -	20 - 2 - 508001 OIL AND GAS TAX TRUST FUND	DOR			
000300	TAXES	11,194,357.86	13,452,859.43	10,055,882.81	3,928,740.19
001800	REFUNDS	.00	.00	.00	135,087.03
Total Rev	venues for Fund 508001	11,194,357.86	13,452,859.43	10,055,882.81	4,063,827.22

730000 -	20 - 2 - 544001 POLLUTANT TAX CLEARING TR	UST FUND DOR			
000300	TAXES	231,144,555.29	233,143,855.03	235,956,824.08	236,418,360.67
001800	REFUNDS	31,399.74	257.10	466,677.57	7,761.99
Total Rev	venues for Fund 544001	231,175,955.03	233,144,112.13	236,423,501.65	236,426,122.66
730000 -	20 - 2 - 618001 STATE ALTERNATIVE FUEL US	ER FEES DOR			
000100	FEES	306,827.59	191,937.67	150,188.90	118,587.95
Total Rev	venues for Fund 618001	306,827.59	191,937.67	150,188.90	118,587.95
730000 -	20 - 2 - 636001 SEVERANCE TAX SOLID MINER	AL TRUST FUND DOR			
000100	FEES	18,778,801.95	9,991,729.38	7,529,235.64	15,282,026.66
000300	TAXES	35,857,828.37	34,478,926.22	43,941,184.88	58,554,365.59
Total Rev	venues for Fund 636001	54,636,630.32	44,470,655.60	51,470,420.52	73,836,392.25
730000 -	20 - 2 - 645002 SOLID WASTE MANAGEMENT (	CLEARING TRUST FUND DO	DR .		
000100	FEES	25,280,743.74	24,318,023.02	24,490,769.90	23,433,891.02
000105	SOLID WASTE/ANNUAL ST REGISTRA	.00	.00	.00	.00
000300	TAXES	6,621,295.77	6,529,142.79	6,862,373.12	6,958,521.89
001800	REFUNDS	146,479.13	195,396.75	51,998.78	198,262.86
005000	SUSPENSE	17,372,853.79	15,924,364.25	17,036,071.34	13,671,765.47
Total Rev	venues for Fund 645002	49,421,372.43	46,966,926.81	48,441,213.14	44,262,441.24
730000 -	20 - 2 - 733001 DEPT OF REVENUE PREMIUM 1	TAX CLEARING TF			
000300	TAXES	701,799,289.28	703,253,003.19	696,183,370.36	667,354,612.60
001800	REFUNDS	6,506,526.12	2,092,890.00	1,256,480.37	3,735,684.99
Total Rev	venues for Fund 733001	708,305,815.40	705,345,893.19	697,439,850.73	671,090,297.59
730000 -	71 - 2 - 625002 SECURITY DEPOSITS TRUST FI	JNDADMIN DIV-HSMV/DOR			
001800	REFUNDS	.00	5,974.69	.00	.00
002700	SECURITY/ESCROW DEPOSITS	98,941.50	11,263.70	204,657.64	105,339.40
Total Rev	venues for Fund 625002	98,941.50	17,238.39	204,657.64	105,339.40
730000 -	74 - 2 - 081002 CHILD SUPPORT CLEARING TR	UST FUND DOR			
001500	TRANSFERS	2,241,987.00	2,242,099.00	2,241,987.00	2,241,987.00
001800	REFUNDS	462,800.29	36,014.53	708.10	34,664.18
005900	CLIENT DEPOSITS	192,308,875.73	359,173,482.25	338,117,910.10	318,365,678.07
Total Rev	venues for Fund 081002	195,013,663.02	361,451,595.78	340,360,605.20	320,642,329.25

	74 - 2 - 144001 REVENUE SHARING TRUST FUND	FOR COUNTIES				
001500	TRANSFERS	50,000,000.00	50,000,000.00	50,000,000.00	50,000,000.00	
001600	DISTRIBUTION-TRANSFERS REQUIRED BY I	364,516,957.38	353,959,842.78	336,933,650.57	324,589,888.91	
001612	CIGARETTE TAX	7,673,756.33	.00	.00	.00	
Total Rev	venues for Fund 144001	422,190,713.71	403,959,842.78	386,933,650.57	374,589,888.91	
720000	74 - 2 - 448001 LOCAL OPTION FUEL TAX TF-COL	L & ENCORCEMENT DO	ND.			
	TRANSFERS			4 260 447 20	E 076 470 64	
001500		3,882,823.71	3,461,224.41	4,369,447.30	5,076,472.61	
001800	REFUNDS	.00	3,000,000.00	.00	.00	
004000	OTHER NON OPERATING RECEIPTS	743,248,678.82	756,990,535.26	694,054,348.57	749,859,638.19	
rotal Rev	venues for Fund 448001	747,131,502.53	763,451,759.67	698,423,795.87	754,936,110.80	
730000 -	74 - 2 - 449001 LOCAL ALTERNATIVE FUEL USER	FEES CLEARING TF DO	OR			
001800	REFUNDS	74,072.55	59,799.91	47,032.58	48,700.01	
004000	OTHER NON OPERATING RECEIPTS	.00	1,970.45	.00	.00	
Total Rev	venues for Fund 449001	74,072.55	61,770.36	47,032.58	48,700.01	
730000 -	74 - 2 - 455001 LOCAL GOV HALF-CENT SALES TA	AX CLEAR TF DOR				
	74 - 2 - 455001 LOCAL GOV HALF-CENT SALES TA TRANSFERS		1.521.638.005.92	1.449.396.390.21	1.382.960.687.96	
001500	TRANSFERS	1,601,161,194.52	1,521,638,005.92 55,158.672.69	1,449,396,390.21 56,958,569.39	1,382,960,687.96 55,600.637.19	
			1,521,638,005.92 55,158,672.69 .00	1,449,396,390.21 56,958,569.39 .00	1,382,960,687.96 55,600,637.19 2,932.89	
001500 001600 003700	TRANSFERS DISTRIBUTION-TRANSFERS REQUIRED BY I	1,601,161,194.52 51,107,142.16	55,158,672.69	56,958,569.39	55,600,637.19	
001500 001600 003700 <b>Total Rev</b>	TRANSFERS DISTRIBUTION-TRANSFERS REQUIRED BY I PRIOR YEAR WARRANT CANCELLATIO Venues for Fund 455001	1,601,161,194.52 51,107,142.16 .00 1,652,268,336.68	55,158,672.69 .00	56,958,569.39 .00	55,600,637.19 2,932.89	
001500 001600 003700 Total Rev	TRANSFERS DISTRIBUTION-TRANSFERS REQUIRED BY I PRIOR YEAR WARRANT CANCELLATIO venues for Fund 455001 74 - 2 - 459002 DISCRETIONARY SALES SURTAX	1,601,161,194.52 51,107,142.16 .00 1,652,268,336.68 CLEARING TF DOR	55,158,672.69 .00 <b>1,576,796,678.61</b>	56,958,569.39 .00 <b>1,506,354,959.60</b>	55,600,637.19 2,932.89 <b>1,438,564,258.04</b>	
001500 001600 003700 <b>Total Rev</b> <b>730000</b> -	TRANSFERS DISTRIBUTION-TRANSFERS REQUIRED BY I PRIOR YEAR WARRANT CANCELLATIO Venues for Fund 455001	1,601,161,194.52 51,107,142.16 .00 1,652,268,336.68 CLEARING TF DOR 53,801,353.87	55,158,672.69 .00	56,958,569.39 .00 <b>1,506,354,959.60</b> 61,328,122.30	55,600,637.19 2,932.89 <b>1,438,564,258.04</b> 67,225,693.24	
001500 001600 003700 Total Rev	TRANSFERS DISTRIBUTION-TRANSFERS REQUIRED BY I PRIOR YEAR WARRANT CANCELLATIO Venues for Fund 455001  74 - 2 - 459002 DISCRETIONARY SALES SURTAX O DISTRIBUTION-TRANSFERS REQUIRED BY I REFUNDS	1,601,161,194.52 51,107,142.16 .00 1,652,268,336.68 CLEARING TF DOR 53,801,353.87 40,088.36	55,158,672.69 .00 <b>1,576,796,678.61</b> 56,201,966.38 .00	56,958,569.39 .00 <b>1,506,354,959.60</b> 61,328,122.30 36,936.64	55,600,637.19 2,932.89 <b>1,438,564,258.04</b> 67,225,693.24 1,186,911.11	
001500 001600 003700 <b>Total Rev</b> <b>730000 -</b> 001600 001800 004000	TRANSFERS DISTRIBUTION-TRANSFERS REQUIRED BY I PRIOR YEAR WARRANT CANCELLATIO Venues for Fund 455001 74 - 2 - 459002 DISCRETIONARY SALES SURTAX O DISTRIBUTION-TRANSFERS REQUIRED BY I	1,601,161,194.52 51,107,142.16 .00 1,652,268,336.68 CLEARING TF DOR 53,801,353.87	55,158,672.69 .00 <b>1,576,796,678.61</b> 56,201,966.38	56,958,569.39 .00 <b>1,506,354,959.60</b> 61,328,122.30	55,600,637.19 2,932.89 <b>1,438,564,258.04</b> 67,225,693.24	
001500 001600 003700 <b>Total Rev</b> <b>730000 -</b> 001600 001800 004000	TRANSFERS DISTRIBUTION-TRANSFERS REQUIRED BY I PRIOR YEAR WARRANT CANCELLATIO Venues for Fund 455001  74 - 2 - 459002 DISCRETIONARY SALES SURTAX DISTRIBUTION-TRANSFERS REQUIRED BY I REFUNDS OTHER NON OPERATING RECEIPTS	1,601,161,194.52 51,107,142.16 .00 1,652,268,336.68 CLEARING TF DOR 53,801,353.87 40,088.36 1,707,920,228.69	55,158,672.69 .00 <b>1,576,796,678.61</b> 56,201,966.38 .00 1,664,363,608.87	56,958,569.39 .00 <b>1,506,354,959.60</b> 61,328,122.30 36,936.64 1,673,230,020.67	55,600,637.19 2,932.89 <b>1,438,564,258.04</b> 67,225,693.24 1,186,911.11 1,652,807,019.17	
001500 001600 003700 <b>Total Rev</b> <b>730000 -</b> 001600 001800 004000 <b>Total Rev</b>	TRANSFERS DISTRIBUTION-TRANSFERS REQUIRED BY I PRIOR YEAR WARRANT CANCELLATIO Venues for Fund 455001  74 - 2 - 459002 DISCRETIONARY SALES SURTAX DISTRIBUTION-TRANSFERS REQUIRED BY I REFUNDS OTHER NON OPERATING RECEIPTS	1,601,161,194.52 51,107,142.16 .00 1,652,268,336.68 CLEARING TF DOR 53,801,353.87 40,088.36 1,707,920,228.69 1,761,761,670.92	55,158,672.69 .00 <b>1,576,796,678.61</b> 56,201,966.38 .00 1,664,363,608.87	56,958,569.39 .00 <b>1,506,354,959.60</b> 61,328,122.30 36,936.64 1,673,230,020.67	55,600,637.19 2,932.89 <b>1,438,564,258.04</b> 67,225,693.24 1,186,911.11 1,652,807,019.17	
001500 001600 003700 <b>Total Rev</b> <b>730000 -</b> 001600 001800 004000 <b>Total Rev</b>	TRANSFERS DISTRIBUTION-TRANSFERS REQUIRED BY I PRIOR YEAR WARRANT CANCELLATIO Venues for Fund 455001  74 - 2 - 459002 DISCRETIONARY SALES SURTAX O DISTRIBUTION-TRANSFERS REQUIRED BY I REFUNDS OTHER NON OPERATING RECEIPTS Venues for Fund 459002	1,601,161,194.52 51,107,142.16 .00 1,652,268,336.68 CLEARING TF DOR 53,801,353.87 40,088.36 1,707,920,228.69 1,761,761,670.92	55,158,672.69 .00 <b>1,576,796,678.61</b> 56,201,966.38 .00 1,664,363,608.87	56,958,569.39 .00 <b>1,506,354,959.60</b> 61,328,122.30 36,936.64 1,673,230,020.67	55,600,637.19 2,932.89 <b>1,438,564,258.04</b> 67,225,693.24 1,186,911.11 1,652,807,019.17	
001500 001600 003700 Total Rev 730000 - 001600 001800 004000 Total Rev 730000 -	TRANSFERS DISTRIBUTION-TRANSFERS REQUIRED BY I PRIOR YEAR WARRANT CANCELLATIO Venues for Fund 455001  74 - 2 - 459002 DISCRETIONARY SALES SURTAX OF DISTRIBUTION-TRANSFERS REQUIRED BY I REFUNDS OTHER NON OPERATING RECEIPTS Venues for Fund 459002  74 - 2 - 460001 LOCAL OPTION TOURIST DEVELO	1,601,161,194.52 51,107,142.16 .00 1,652,268,336.68 CLEARING TF DOR 53,801,353.87 40,088.36 1,707,920,228.69 1,761,761,670.92 PMENT TF DOR	55,158,672.69 .00 1,576,796,678.61 56,201,966.38 .00 1,664,363,608.87 1,720,565,575.25	56,958,569.39 .00 <b>1,506,354,959.60</b> 61,328,122.30 36,936.64 1,673,230,020.67 <b>1,734,595,079.61</b>	55,600,637.19 2,932.89 <b>1,438,564,258.04</b> 67,225,693.24 1,186,911.11 1,652,807,019.17 <b>1,721,219,623.52</b>	

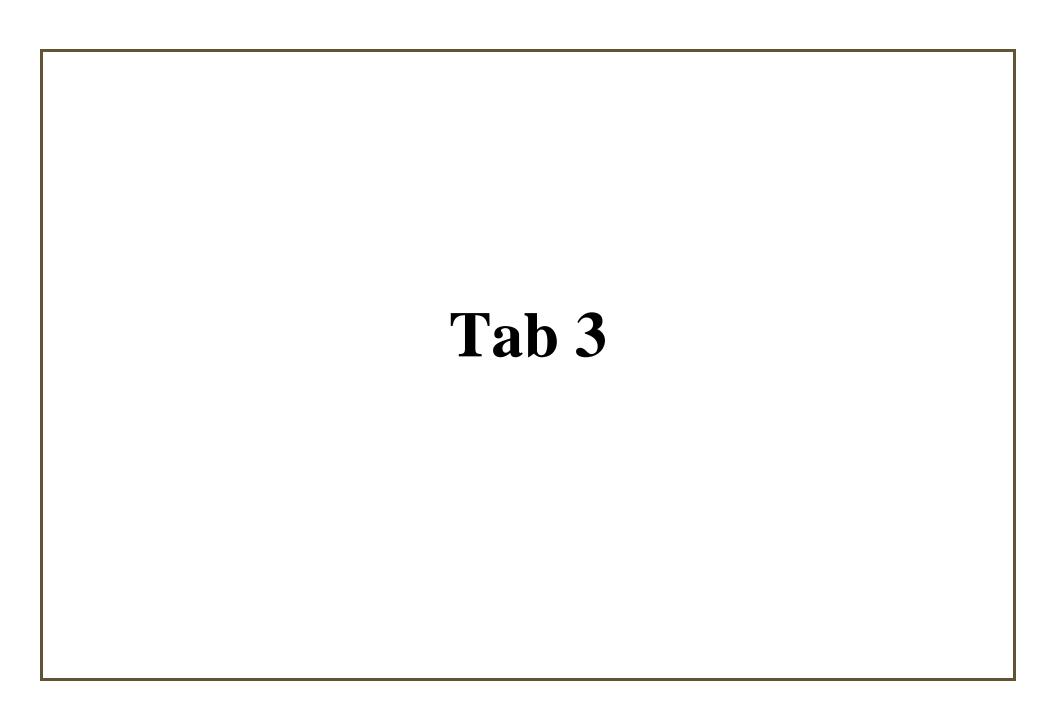
730000 - 7	74 - 2 - 465001 COMMUNICATIONS SERVICES TAX	CL TRUST FUND			
000300	TAXES	.00	1,324,768,034.83	1,308,752,553.25	1,348,975,918.71
000307	COMMUNICATIONS SERVICES TAX	1,247,944,792.41	.00	.00	.00
001800	REFUNDS	4,232,088.80	271,717.68	48,263.48	1,764,731.17
003700	PRIOR YEAR WARRANT CANCELLATIO	.00	12.50	.00	.00
Total Rev	enues for Fund 465001	1,252,176,881.21	1,325,039,765.01	1,308,800,816.73	1,350,740,649.88
730000 - 7	74 - 2 - 501001 REVENUE SHARING FOR MUNICIP	ALITIES TF DOR			
001500	TRANSFERS	45,000,000.00	45,000,000.00	45,000,000.00	45,000,000.00
001600	DISTRIBUTION-TRANSFERS REQUIRED BY I	325,461,524.89	312,964,839.33	302,848,288.40	294,135,354.87
003700	PRIOR YEAR WARRANT CANCELLATIO	.00	.00	6,311.60	2,434.49
Total Rev	enues for Fund 501001	370,461,524.89	357,964,839.33	347,854,600.00	339,137,789.36
730000 - 7	74 - 2 - 662001 LOCAL COMM SVCS TAX CL TF				
001600	DISTRIBUTION-TRANSFERS REQUIRED BY I	734,000,000.00	745,100,000.00	752,000,000.00	807,000,000.00
001800	REFUNDS	.00	480,070.19	.00	.00
Total Rev	enues for Fund 662001	734,000,000.00	745,580,070.19	752,000,000.00	807,000,000.00
730000 - 7	74 - 2 - 777001 NINTH-CENT FUEL TAX TRUST FU	ND DOR			
004000	OTHER NON OPERATING RECEIPTS	78,371,158.01	80,328,266.02	73,221,495.77	79,573,428.57
Total Rev	enues for Fund 777001	78,371,158.01	80,328,266.02	73,221,495.77	79,573,428.57

		2013	2012	2011	2010
760000 D	EPARTMENT OF HIGHWAY SAFETY AND MO	TOR VEHICLES			
760000 -	20 - 2 - 452001 LICENSE TAX COLLECTION T	F HSMV			
000200	LICENSES	16,878,163.21	17,165,170.84	17,423,028.11	17,722,344.46
001800	REFUNDS	.00	.00	2,928.25	.00
Total Rev	enues for Fund 452001	16,878,163.21	17,165,170.84	17,425,956.36	17,722,344.46
760000 -	20 - 2 - 488001 MOTOR VEHICLE LICENSE CI	EARING TF-ADMIN SER HSM	V		
000100	FEES	.00	.00	.00	.00
000200	LICENSES	1,170,269,057.60	966,807,460.16	917,631,071.10	1,002,524,872.74
000400	MISCELLANEOUS RECEIPTS	.00	96.00	42,574.04	.00
001500	TRANSFERS	1,272.00	5,520.80	848,302.30	48,937.75
001800	REFUNDS	.00	.00	58,716.91	.00
001900	SALES OF GOOD AND SERVICES	159,916.70	117,552.96	139,471.33	169,552.51
Total Rev	enues for Fund 488001	1,170,430,246.30	966,930,629.92	918,720,135.68	1,002,743,363.00
760000 -	74 - 2 - 625002 SECURITY DEPOSITS TRUST	FUNDADMIN DIV-HSMV/DOR			
002700	SECURITY/ESCROW DEPOSITS	2,055,372.04	2,188,088.25	2,327,204.98	2,042,348.62
Total Rev	venues for Fund 625002	2,055,372.04	2,188,088.25	2,327,204.98	2,042,348.62



**Trust Funds Scheduled To Terminate**During the period of September 1, 2013 through August 31, 2014

No Trust Funds scheduled for termination between September 1, 2013 and August 31, 2014



#### **OLO - 310000 EXECUTIVE OFFICE OF THE GOVERNOR**

L1	SF	FID	Fund Title
31	2	021	ADMINISTRATIVE TRUST FUND
31	2	191	EMERGENCY MANAGEMENT PREPAREDNESS AND ASSISTANCE TRUST FUND
31	2	261	FEDERAL GRANTS TRUST FUND
31	2	339	GRANTS AND DONATIONS TRUST FUND
31	2	510	OPERATING TRUST FUND
31	2	525	FEDERAL EMERGENCY MANAGEMENT PROGRAMS SUPPORT TRUST FUND
31	2	535	PLANNING AND BUDGETING SYSTEM TRUST FUND
31	2	750	U.S. CONTRIBUTIONS TRUST FUND

#### **OLO - 370000 DEPARTMENT OF ENVIRONMENTAL PROTECTION**

37 2 792 WORKING CAPITAL TRUST FUND

L1	SF	FID	Fund Title
37	2	021	ADMINISTRATIVE TRUST FUND
37	2	035	AIR POLLUTION CONTROL TRUST FUND
37	2	044	DRINKING WATER REVOLVING LOAN TRUST FUND
37		050	ENVIRONMENTAL LABORATORY TRUST FUND
37	_	099	COASTAL PROTECTION TRUST FUND
37		131	
37		193	
37		212	INLAND PROTECTION TRUST FUND
37		221	SAVE OUR EVERGLADES TRUST FUND
37		244	
37		261	FEDERAL GRANTS TRUST FUND
37		332	FLORIDA PRESERVATION 2000 TRUST FUND
37		339	
37		348	
37		408	INTERNAL IMPROVEMENT TRUST FUND
37		423	
37	_	499	MINERALS TRUST FUND
37		506	NON-MANDATORY LAND RECLAMATION TRUST FUND
37		526	PERMIT FEE TRUST FUND
37		603	WATER PROTECTION AND SUSTAINABILITY PROGRAM TRUST FUND
37		644	SOLID WASTE MANAGEMENT TRUST FUND
37		661	WASTEWATER TREATMENT AND STORMWATER MANAGEMENT REVOLVING LOAN TRUST FUND
37		675	STATE PARK TRUST FUND
37		776	WATER MANAGEMENT LANDS TRUST FUND
37	2	780	WATER QUALITY ASSURANCE TRUST FUND

#### **OLO - 400000 DEPARTMENT OF ECONOMIC OPPORTUNITY**

L1	SF	FID	Fund Title
40	2	021	ADMINISTRATIVE TRUST FUND
40	2	041	STATE ECONOMIC ENHANCEMENT AND DEVELOPMENT TRUST FUND
40	2	109	FLORIDA SMALL CITIES COMMUNITY DEVELOPMENT BLOCK GRANT PROGRAM FUND
40	2	160	DISPLACED HOMEMAKER TRUST FUND
40	2	175	ECONOMIC DEVELOPMENT TRANSPORTATION TRUST FUND
40	2	177	ECONOMIC DEVELOPMENT TRUST FUND
40	2	195	EMPLOYMENT SECURITY ADMINISTRATION TRUST FUND
40	2	250	LOCAL GOVERNMENT HOUSING TRUST FUND
40	2	255	STATE HOUSING TRUST FUND
40	2	261	FEDERAL GRANTS TRUST FUND
40	2	338	FLORIDA INTERNATIONAL TRADE AND PROMOTION TRUST FUND
40	2	339	GRANTS AND DONATIONS TRUST FUND
40	2	401	WELFARE TRANSITION TRUST FUND
40	2	551	PROFESSIONAL SPORTS DEVELOPMENT TRUST FUND
40	2	600	REVOLVING TRUST FUND
40	2	648	SPECIAL EMPLOYMENT SECURITY ADMINISTRATION TRUST FUND
40	2	722	TOURISM PROMOTIONAL TRUST FUND
40	2	765	UNEMPLOYMENT COMPENSATION BENEFIT TRUST FUND
40	2	767	UNEMPLOYMENT COMPENSATION CLEARING TRUST FUND

#### **OLO - 420000 DEPARTMENT OF AGRICULTURE AND CONSUMER SERVICES**

L1	SF	FID	Fund Title
42	2	021	ADMINISTRATIVE TRUST FUND
42	2	025	AGRICULTURAL LAW ENFORCEMENT TRUST FUND
42	2	093	CITRUS INSPECTION TRUST FUND
42	2	163	DIVISION OF LICENSING TRUST FUND
42	2	261	FEDERAL GRANTS TRUST FUND
42	2	315	FOOD AND NUTRITION SERVICES TRUST FUND
42	2	321	GENERAL INSPECTION TRUST FUND
42	2	349	FLORIDA FOREVER PROGRAM TRUST FUND
42	2	360	AGRICULTURAL EMERGENCY ERADICATION TRUST FUND
42	2	381	INCIDENTAL TRUST FUND
42	2	466	MARKET TRADE SHOW TRUST FUND
42	2	473	MARKET IMPROVEMENTS WORKING CAPITAL TRUST FUND
42	2	507	PLANT INDUSTRY TRUST FUND
42	2	528	PEST CONTROL TRUST FUND
42	2	584	RELOCATION AND CONSTRUCTION TRUST FUND
42	2	609	SALTWATER PRODUCTS PROMOTION TRUST FUND
42	2	719	FEDERAL LAW ENFORCEMENT TRUST FUND
42	2	773	VITICULTURE TRUST FUND
42	2	920	FLORIDA AGRICULTURAL PROMOTION CAMPAIGN TRUST FUND
42	2	931	CONSERVATION AND RECREATION LANDS PROGRAM TRUST FUND

#### **OLO - 450000 DEPARTMENT OF STATE**

L1	SF	FID	Fund Title
45	2	339	GRANTS AND DONATIONS TRUST FUND
45	2	510	OPERATING TRUST FUND
45	2	572	RECORDS MANAGEMENT TRUST FUND

#### **OLO - 570000 DEPARTMENT OF CITRUS**

L1 SF FID Fund Title

57 2 090 CITRUS ADVERTISING TRUST FUND

#### **OLO - 610000 PUBLIC SERVICE COMMISSION**

L1 SF FID Fund Title

61 2 573 REGULATORY TRUST FUND

#### **OLO - 720000 DEPARTMENT OF MANAGEMENT SERVICES**

L1 SF FID Fund Title

72	2	021	ADMINISTRATIVE TRUST FUND
72	2	033	ARCHITECTS INCIDENTAL TRUST FUND
72	2	105	COMMUNICATIONS WORKING CAPITAL TRUST FUND
72	2	225	FLORIDA FACILITIES POOL WORKING CAPITAL TRUST FUND
72	2	309	FLORIDA RETIREMENT SYSTEM TRUST FUND
72	2	313	FLORIDA FACILITIES POOL CLEARING TRUST FUND
72	2	339	GRANTS AND DONATIONS TRUST FUND
72	2	344	EMERGENCY COMMUNICATIONS NUMBER E911 SYSTEM TRUST
72	2	345	FL RETIREMENT SYSTEM PRESERVATION OF BENEFITS PLAN TF
72	2	432	LAW ENFORCEMENT RADIO SYSTEM TRUST FUND
	2		PUBLIC FACILITIES FINANCING TRUST FUND
	2		OPERATING TRUST FUND
	2		
72	_	517	OPTIONAL RETIREMENT PROGRAM TRUST FUND
72	_	532	POLICE AND FIREFIGHTER'S PREMIUM TAX TRUST FUND
72	_	558	PUBLIC EMPLOYEES RELATIONS COMMISSION TRUST FUND
72	_	570	PRETAX BENEFITS TRUST FUND
72		583	RETIREE HEALTH INSURANCE SUBSIDY TRUST FUND
72	_	667	STATE EMPLOYEES LIFE INSURANCE TRUST FUND
72	_	668	STATE EMPLOYEES HEALTH INSURANCE TRUST FUND
72		671	STATE EMPLOYEES DISABILITY INSURANCE TRUST FUND
72	_	678	STATE PERSONNEL SYSTEM TRUST FUND
72	_	696	SUPERVISION TRUST FUND
72	_	699	SURPLUS PROPERTY REVOLVING TRUST FUND
	2		
72	2	792	WORKING CAPITAL TRUST FUND

#### **OLO - 729600 NORTHWOOD SHARED RESOURCE CENTER**

L1 SF FID Fund Title

72 2 792 WORKING CAPITAL TRUST FUND

#### **OLO - 729700 DIVISION OF ADMINISTRATIVE HEARINGS**

L1 SF FID Fund Title

72 2 510 OPERATING TRUST FUND

#### OLO - 729800 SOUTHWOOD SHARED RESOURCE CENTER

L1 SF FID Fund Title

72 2 792 WORKING CAPITAL TRUST FUND

#### **OLO - 790000 DEPT OF BUSINESS AND PROFESSIONAL REGULATION**

L1 SF FID	Fund Title
79 2 021	ADMINISTRATIVE TRUST FUND
79 2 022	ALCOHOLIC BEVERAGE AND TOBACCO TRUST FUND
79 2 086	CIGARETTE TAX COLLECTION TRUST FUND
79 2 261	FEDERAL GRANTS TRUST FUND
79 2 289	DIVISION OF FLORIDA CONDOMINIUMS, TIMESHARES AND MOBILE HOMES TRUST FUND
79 2 375	HOTEL AND RESTAURANT TRUST FUND
79 2 520	PARI-MUTUEL WAGERING TRUST FUND
79 2 547	PROFESSIONAL REGULATION TRUST FUND
79 2 719	FEDERAL LAW ENFORCEMENT TRUST FUND
79 2 865	FLORIDA MOBILE HOME RELOCATION TRUST FUND



# JEFF ATWATER CHIEF FINANCIAL OFFICER STATE OF FLORIDA

Florida Department of Financial Services