

REPORT OF TRUST FUNDS

REQUIRED BY SECTION 215.3206(3), FLORIDA STATUTES

For Fiscal Year Ended June 30, 2011

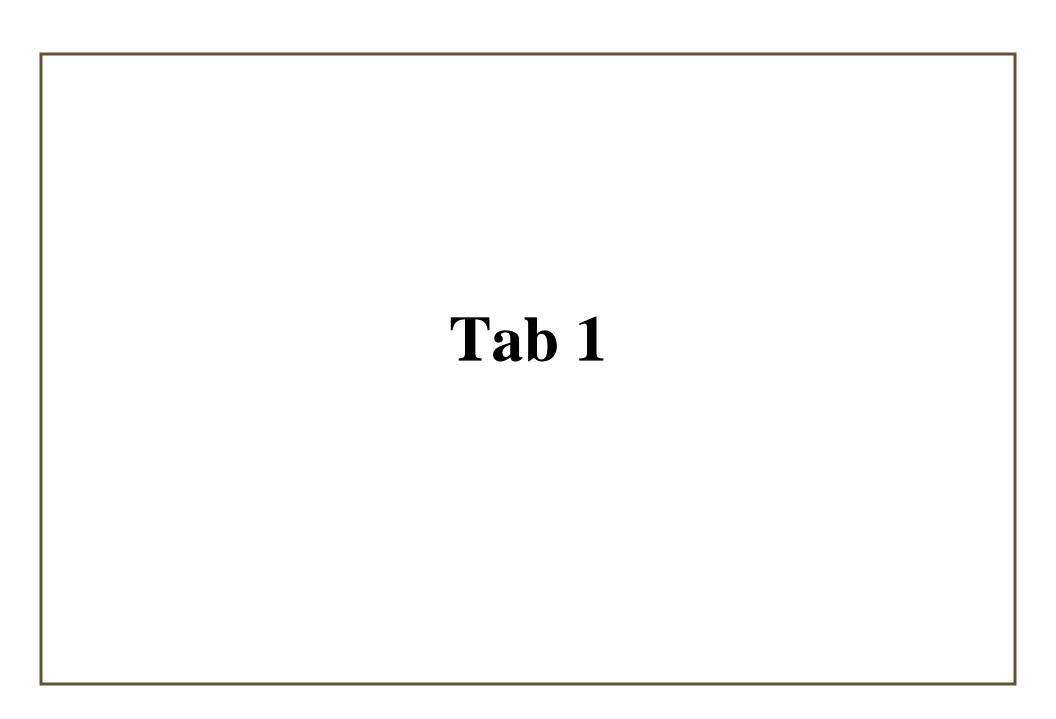
REPORT OF TRUST FUNDS

REQUIRED BY SECTION 215.3206(3), FLORIDA STATUTES

- **Tab 1:** List of trust funds that are exempt from automatic termination pursuant to the provisions of Section 19(f)(3), Article III of the State Constitution. Revenues of these trust funds are presented by revenue categories for each of the last four fiscal years ended June 30.
- **Tab 2:** List of trust funds that are scheduled to terminate during the period September 1, 2011 through August 31, 2012.

SUPPLEMENTAL INFORMATION

Tab 3: Trust funds scheduled for legislative review in accordance with Section 215.3208, Florida Statutes, during the regular session of the Legislature in year 2012.



Trust Funds Exempt from Automatic Termination Revenues for the Fiscal Years Ended June 30

			FY 2011	FY 2010	FY 2009	FY 2008
370000	Departi	ment Of Environmental Protection				
370000-20-2-348014 FL FOR NON-BOND FUNDING SOURCES		5				
000500	INTEREST		92,710.72	0.00	28,261.31	0.00
001500	TRANSFERS	3	10,500,000.00	0.00	0.00	0.00
001800	REFUNDS		0.00	0.00	10,425.00	505.00
002000	SALE OF IN	/ESTMENTS	305,430.12	5,261,097.05	69,023,970.51	151,262,859.09
002100	LAND SALES	S OR LEASES	0.00	866,674.34	0.00	0.00
		Total Revenues For Fund	\$10,898,140.84	\$6,127,771.39	\$69,062,656.82	\$151,263,364.09
370000-20-2	-348015	FL FOREVER TF SER 2006-ISSUE 2				
002000	SALE OF IN\	/ESTMENTS	0.00	0.00	0.00	173,224,803.80
		Total Revenues For Fund	\$0.00	\$0.00	\$0.00	\$173,224,803.80
370000-20-2	-348016	FL FOREVER SERIES 2008-ISSUE 1				
002000	SALE OF IN\	/FSTMENTS	0.00	0.00	0.00	147,153,466.25
002000		NDS/REVENUE CERTIFICATES	0.00	0.00	0.00	150,004,962.22
002200	OFFICE OF BO					
		Total Revenues For Fund	\$0.00	\$0.00	\$0.00	\$297,158,428.47
370000-20-2	-348017	FL FOREVER SER 2008-2ND ISSUE				
002000	SALE OF IN\	/ESTMENTS	0.00	0.00	134,737,633.55	20,536,833.51
002100	LAND SALES	S OR LEASES	0.00	0.00	2,070.00	0.00
002200	SALE OF BO	NDS/REVENUE CERTIFICATES	0.00	0.00	0.00	150,002,243.87
		Total Revenues For Fund	\$0.00	\$0.00	\$134,739,703.55	\$170,539,077.38
370000-20-2	-348018	FL FOREVER SER2008 ISS3/SER2009				
002000	SALE OF IN\	/FSTMENTS	0.00	51,078,887.99	102,468,340.88	0.00
002100		S OR LEASES	0.00	0.00	18,630.00	0.00
002200		NDS/REVENUE CERTIFICATES	0.00	0.00	150,002,699.23	0.00
	-	Total Revenues For Fund	\$0.00	\$51,078,887.99	\$252,489,670.11	\$0.00

			FY 2011	FY 2010	FY 2009	FY 2008
370000	Departi	ment Of Environmental Protection				
370000-20-2	-348019	FL FOR SER2009 ISS 2 TAX EXEMPT				
002000	00 SALE OF INVESTMENTS		32,081,402.22	56,435,352.96	0.00	0.00
002200	SALE OF BO	NDS/REVENUE CERTIFICATES	0.00	83,348,334.79	0.00	0.00
		Total Revenues For Fund	\$32,081,402.22	\$139,783,687.75	\$0.00	\$0.00
370000-20-2	-348020	FL FOR SER2009 ISS 3 BUILD AMER				
001800	REFUNDS		2,809.94	0.00	0.00	0.00
002000	SALE OF IN	/ESTMENTS	74,221,382.82	0.00	0.00	0.00
002200	SALE OF BO	NDS/REVENUE CERTIFICATES	0.00	157,651,665.21	0.00	0.00
		Total Revenues For Fund	\$74,224,192.76	\$157,651,665.21	\$0.00	\$0.00
370000-20-2	-423001	LAND ACQUISITION TF				
000100	FEES		361,992.00	346,114.55	349,365.77	335,720.80
000400	MISCELLANI	EOUS RECEIPTS	2,161.64	1,377.00	3,058.11	1,762.00
000500	INTEREST		49,511.96	18,506.52	20,960.34	0.00
001200	FINES, FORI	FEITURES, JUDGEMENTS, AND PENALTIES	77.36	5,846.32	12,000.00	0.00
001500	TRANSFERS	S	13,970,906.39	3,017,585.41	2,867,579.12	2,972,154.41
001600	DISTRIBUTION	ON-TRANSFERS REQUIRED BY LAW	495,858,422.44	485,578,885.33	495,443,646.40	517,512,401.55
001800	REFUNDS		35,521.40	69,033.26	26,898.10	448,714.00
001900	SALES OF G	OOD AND SERVICES	21,308.50	21,388.75	27,085.20	17,004.05
002000	SALE OF IN	/ESTMENTS	162,500,000.00	161,650,000.00	181,475,000.00	173,525,000.00
002100	LAND SALES	S OR LEASES	150,001.15	12,673.18	5,990.36	20,340.36
002900	SALE OF SU	RPLUS PROPERTY	2,052.17	2,769.43	0.00	0.00
003700	PRIOR YEAR	R WARRANT CANCELLATIONS	1,499.94	208.40	0.00	123.02
		Total Revenues For Fund	\$672,953,454.95	\$650,724,388.15	\$680,231,583.40	\$694,833,220.19

			FY 2011	FY 2010	FY 2009	FY 2008		
430000	Departr	ment Of Financial Services						
430000-20-2-	123001	TOBACCO SETTLEMENT CLEARING 1	ACCO SETTLEMENT CLEARING TF					
001200 001500 002000	FINES, FORF TRANSFERS SALE OF INV		383,122,369.51 182,251,444.01 381,932,613.26	382,538,060.40 207,521,252.89 404,429,354.49	797,856,584.19 279,939,872.45 786,369,695.15	444,420,090.99 123,502,967.70 486,456,176.04		
		Total Revenues For Fund	\$947,306,426.78	\$994,488,667.78	\$1,864,166,151.79	\$1,054,379,234.73		
430000-71-2-	720001	TREASURY CASH DEPOSIT TF						
001500 TRANSFERS 002000 SALE OF INV 002700 SECURITY/ES			0.00 0.00 302,456,204.89 269,824,299.64 6,673.17 \$572,287,177.70	0.00 0.00 398,028,969.92 409,056,597.92 0.00 \$807,085,567.84	0.00 7,748.97 340,385,441.70 296,971,852.23 0.00 \$637,365,042.90	15.00 0.00 417,831,649.46 485,382,807.87 2,968.12 \$903,217,440.45		
430000-71-2-	728001	TREASURY INVESTMENT TF						
000500 004000	INTEREST OTHER NON	OPERATING RECEIPTS Total Revenues For Fund	154,160,283.85 14,241,838,620.93 \$14,395,998,904.78	120,959,094.51 15,503,456,226.45 \$15,624,415,320.96	207,494,239.56 15,815,147,066.13 \$16,022,641,305.69	473,231,097.63 18,559,034,784.18 \$19,032,265,881.81		
430000-73-2-	155001	DEFERRED COMPENSATION TF						
000100 000600 001800 002000	FEES EMPLOYEE A REFUNDS SALE OF INV	AND EMPLOYER CONTRIBUTIONS /ESTMENTS Total Revenues For Fund	1,899,252.77 121,280,915.55 70,076.21 350,000.00 \$123,600,244.53	1,294,431.38 119,924,212.02 4,488.67 565,000.00 \$121,788,132.07	513,887.43 124,296,806.32 11,707.97 280,000.00 \$125,102,401.72	669,240.50 142,989,239.39 7,007.76 238,100.00 \$143,903,587.65		
400000 74.0	00.400.4	ACENTO COUNTY TAY TO						
430000-74-2-		AGENTS COUNTY TAX TF			-			
000300	TAXES	Total Revenues For Fund	4,797,651.00 \$4,797,651.00	4,874,552.00 \$4,874,552.00	5,458,581.00 \$5,458,581.00	5,519,358.00 \$5,519,358.00		

		FY 2011	FY 2010	FY 2009	FY 2008
Departm	ent Of Financial Services				
?-385001	PRISON INDUSTRIES TF				
MISCELLANEO	OUS RECEIPTS	777,475.58	642,430.47	553,497.44	467,807.74
SALE OF INVE	STMENTS	0.00	318,000.00	457,356.86	478,434.95
	Total Revenues For Fund	\$777,475.58	\$960,430.47	\$1,010,854.30	\$946,242.69
	2-385001 MISCELLANEC	MISCELLANEOUS RECEIPTS SALE OF INVESTMENTS	Department Of Financial Services 2-385001 PRISON INDUSTRIES TF MISCELLANEOUS RECEIPTS 777,475.58 SALE OF INVESTMENTS 0.00	Department Of Financial Services 2-385001 PRISON INDUSTRIES TF MISCELLANEOUS RECEIPTS 777,475.58 642,430.47 SALE OF INVESTMENTS 0.00 318,000.00	Department Of Financial Services 2-385001 PRISON INDUSTRIES TF MISCELLANEOUS RECEIPTS 777,475.58 642,430.47 553,497.44 SALE OF INVESTMENTS 0.00 318,000.00 457,356.86

			FY 2011	FY 2010	FY 2009	FY 2008
439000	Division	Of Accounting And Auditing				
439000-74-2-	-081001	CHILD SUPPORT CLEARING TF				
003700 004000		WARRANT CANCELLATIONS OPERATING RECEIPTS	0.00 23,015,729.71	451.51 22,450,054.17	0.00 21,833,762.50	0.00 22,917,946.97
		Total Revenues For Fund	\$23,015,729.71	\$22,450,505.68	\$21,833,762.50	\$22,917,946.97
439000-74-2-	101001	COLL INTERNAL REV CLEARING TI	=			
000600	EMPLOYEE A	ND EMPLOYER CONTRIBUTIONS	528,113,462.84	494,987,498.58	535,767,861.13	619,602,545.19
		Total Revenues For Fund	\$528,113,462.84	\$494,987,498.58	\$535,767,861.13	\$619,602,545.19
439000-74-2-	139001	CONSOLIDATED MISC DED CLEAR	TF			
004000	OTHER NON	OPERATING RECEIPTS	162,280,006.91	171,401,662.88	177,260,774.00	187,435,260.78
		Total Revenues For Fund	\$162,280,006.91	\$171,401,662.88	\$177,260,774.00	\$187,435,260.78
439000-74-2-139002 MISC. DEDUCT OPS ALTERN RETIREM		PEM				
004000	OTHER NON	OPERATING RECEIPTS	6,787,005.21	0.00	0.00	0.00
		Total Revenues For Fund	\$6,787,005.21	\$0.00	\$0.00	\$0.00
439000-74-2-	188001	EFT-CLEARING-SETTLEMENT				
004000	OTHER NON	OPERATING RECEIPTS	46,799,071,719.75	44,845,484,172.96	44,484,311,205.24	46,573,063,816.51
		Total Revenues For Fund	\$46,799,071,719.75	\$44,845,484,172.96	\$44,484,311,205.24	\$46,573,063,816.51
439000-74-2-	188002	EFT-CLEARING-RECONCILIATION				
004000	OTHER NON	OPERATING RECEIPTS	587,851.88	152,776.72	273,670.80	80,464.70
		Total Revenues For Fund	\$587,851.88	\$152,776.72	\$273,670.80	\$80,464.70
439000-74-2-	-188003	EFT-CLEARING-RETURNS				
004000	OTHER NON	OPERATING RECEIPTS	1,086,818.02	-809,825.55	459,015.79	2,828,513.70
		Total Revenues For Fund	\$1,086,818.02	(\$809,825.55)	\$459,015.79	\$2,828,513.70

			FY 2011	FY 2010	FY 2009	FY 2008
439000	Divisio	n Of Accounting And Auditing				
439000-74-2	2-274001	FEDERAL TAX LEVY CLEARING TF				
003700 004000		R WARRANT CANCELLATIONS N OPERATING RECEIPTS	0.00 5,066,218.03	449.24 4,949,187.42	0.00 4,425,476.11	0.00 4,436,779.06
		Total Revenues For Fund	\$5,066,218.03	\$4,949,636.66	\$4,425,476.11	\$4,436,779.06
439000-74-2	2-323001	FLORIDA RETIREMENT CLEARING T	F			
000600	EMPLOYEE	AND EMPLOYER CONTRIBUTIONS	676,437,101.76	622,134,928.88	619,859,109.77	643,032,567.78
		Total Revenues For Fund	\$676,437,101.76	\$622,134,928.88	\$619,859,109.77	\$643,032,567.78
439000-74-2-370001 H		HOSPITAL INSURANCE TAX CLEAR	TF			
000600	EMPLOYEE	AND EMPLOYER CONTRIBUTIONS	143,432,140.74	145,348,628.51	144,288,591.61	153,726,309.84
		Total Revenues For Fund	\$143,432,140.74	\$145,348,628.51	\$144,288,591.61	\$153,726,309.84
439000-74-2-643001 SOCIAL SECURITY CONTRIB		SOCIAL SECURITY CONTRIBUTION	ΤF			
000600	EMPLOYEE	AND EMPLOYER CONTRIBUTIONS	545,913,040.03	612,675,344.27	606,827,037.57	644,595,664.81
		Total Revenues For Fund	\$545,913,040.03	\$612,675,344.27	\$606,827,037.57	\$644,595,664.81

			FY 2011	FY 2010	FY 2009	FY 2008
480000	Departi	ment Of Education				
480000-20-2	-004001	LOTTERY CAPITAL OUTLAY AND				
001500	TRANSFERS	8	311,268,487.93	310,673,493.75	279,320,078.81	236,500,633.86
002000	SALE OF IN	/ESTMENTS	67,365,115.30	262,137,316.23	498,155,576.51	526,069,942.51
002200	SALE OF BO	NDS/REVENUE CERTIFICATES	0.00	150,350,973.14	462,228,602.57	679,811,028.63
		Total Revenues For Fund	\$378,633,603.23	\$723,161,783.12	\$1,239,704,257.89	\$1,442,381,605.00
480000-20-2	-071001	CAPITAL IMPROVEMENT FEE TF				
000100	FEES		37,798,130.33	35,551,838.65	34,935,664.98	36,531,647.79
001500	TRANSFERS	S	0.00	0.00	4,550,000.00	121,984.09
002000	SALE OF IN\	/ESTMENTS	77,498,069.90	70,799,088.83	51,694,424.60	37,333,767.11
002200	SALE OF BO	NDS/REVENUE CERTIFICATES	0.00	0.00	54,291,407.30	0.00
		Total Revenues For Fund	\$115,296,200.23	\$106,350,927.48	\$145,471,496.88	\$73,987,398.99
480000-20-2	-137003	CONSTRUCTION TF				
002000	SALE OF IN\	/ESTMENTS	0.00	0.00	0.00	4,691,789.90
		Total Revenues For Fund	\$0.00	\$0.00	\$0.00	\$4,691,789.90
480000-20-2	-178001	EDUCATIONAL ENHANCEMENT TF				
001500	TRANSFERS	S	1,248,076,516.43	1,461,915,161.45	1,465,272,238.69	1,288,291,452.26
001600	DISTRIBUTION	ON-TRANSFERS REQUIRED BY LAW	125,017,679.53	136,037,990.67	104,127,566.09	122,264,363.79
001800	REFUNDS		683,683.15	410,718.47	252,812.68	1,658,394.23
002000	SALE OF IN		1,185,606,220.48	1,330,716,754.03	1,196,814,622.62	1,217,483,391.02
003700	PRIOR YEAR	R WARRANT CANCELLATIONS	380.00	2,762.53	3,129.71	0.00
		Total Revenues For Fund	\$2,559,384,479.59	\$2,929,083,387.15	\$2,766,470,369.79	\$2,629,697,601.30
480000-20-2-	-543001	STATE SCHOOL TF				
000100	FEES		1,381,762.08	1,356,088.60	1,088,479.45	1,163,183.22
000300	TAXES		28,760.18	0.00	0.00	0.00
001200	FINES, FORI	FEITURES, JUDGEMENTS, AND PENALTIES	1,579,896.28	1,980,678.67	2,120,238.95	1,768,643.35
001800	REFUNDS		26,427.38	74,792.53	717,660.98	1,644,702.35
002000	SALE OF IN	/ESTMENTS	120,245,754.40	92,033,415.00	246,286,218.35	178,157,915.03
003600	UNCLAIMED	PROPERTY RECEIPTS	207,508,919.78	154,249,559.05	151,992,985.66	197,000,000.00
		Total Revenues For Fund	\$330,771,520.10	\$249,694,533.85	\$402,205,583.39	\$379,734,443.95

			FY 2011	FY 2010	FY 2009	FY 2008
480000	Departn	Department Of Education				
480000-20-2	-555001	PUBLIC EDUCATION CAPITAL OUTL	AY			
000300	TAXES		639,455,315.48	666,002,731.39	653,150,600.52	648,250,493.32
001500	TRANSFERS		0.00	0.00	0.00	4,695,437.62
001600	DISTRIBUTIO	N-TRANSFERS REQUIRED BY LAW	432,191,862.22	431,699,858.51	473,100,960.08	455,857,328.46
001800	REFUNDS		1,221,350.06	2,874,496.18	7,633,323.91	9,169,954.67
002000	SALE OF INVESTMENTS		1,929,974,134.53	1,986,463,763.22	2,403,900,216.63	2,187,587,818.57
002200	002200 SALE OF BONDS/REVENUE CERTIFICATES		557,059,256.18	795,326,274.08	969,203,955.90	1,207,293,331.96
		Total Revenues For Fund	\$3,559,901,918.47	\$3,882,367,123.38	\$4,506,989,057.04	\$4,512,854,364.60
480000-20-2	-612001	SCHOOL DIST & COM.COLLEGE DIS	Τ			
001500	TRANSFERS		121,178,075.21	119,570,400.00	119,244,262.00	114,810,342.21
001800	REFUNDS		1,811,745.19	0.00	0.00	0.00
002000	SALE OF INVESTMENTS		125,764,390.37	127,263,627.83	121,018,190.99	122,982,967.52
002200	SALE OF BO	NDS/REVENUE CERTIFICATES	32,776,635.61	13,745,688.48	0.00	43,778,061.15
		Total Revenues For Fund	\$281,530,846.38	\$260,579,716.31	\$240,262,452.99	\$281,571,370.88

			FY 2011	FY 2010	FY 2009	FY 2008
489000	Florida S	School For The Deaf And The Blind				
489000-20-2-	555002	PUBLIC EDUCATION CAPITAL OUTLAY				
001500	TRANSFERS		6,938,445.10	14,916,528.67	7,617,855.43	15,094,257.82
001800 REFUNDS			3,455.57	42,201.97	0.00	0.00
		Total Revenues For Fund	\$6,941,900.67	\$14,958,730.64	\$7,617,855.43	\$15,094,257.82

			FY 2011	FY 2010	FY 2009	FY 2008
550000	Department Of Tr	ansportation				
550000-10-2	-540001 STATE T	RANSPORTATION(PRIMARY)T	F			
000100	FEES		5,781,746.38	6,799,001.20	3,884,669.56	1,909,650.31
000200	LICENSES		8,008,026.27	7,184,449.40	8,290,720.48	9,674,137.22
000400	MISCELLANEOUS RECEIPT	TS	17,501.41	48,091.97	179,395.11	101,064.99
000500	INTEREST		1,994,983.55	920,561.16	785,953.31	1,428,531.94
000700	U S GRANTS		2,017,757,600.55	1,844,897,360.03	1,989,317,220.85	2,076,037,549.99
001100	OTHER GRANTS		51,156,491.76	51,770,186.11	18,648,812.04	175,234.54
001200	FINES, FORFEITURES, JUI	OGEMENTS, AND PENALTIES	16,543,071.48	15,806,454.40	17,830,858.07	23,826,840.90
001500	TRANSFERS		2,685,845,827.80	2,876,361,595.64	2,889,832,858.08	3,479,037,359.84
001800	REFUNDS		503,785,570.92	501,588,275.05	547,214,192.54	626,403,922.86
001900	SALES OF GOOD AND SER	RVICES	14,076,912.79	10,038,891.52	10,472,655.44	13,884,249.21
002000	SALE OF INVESTMENTS		3,956,000,000.00	4,150,000,000.00	4,694,000,000.00	5,251,000,000.00
002100	LAND SALES OR LEASES		12,174,112.78	9,382,261.73	10,700,081.46	11,824,615.22
002300	REPAYMENT OF LOANS		0.00	4,624,401.00	3,120,904.45	2,700,000.00
002500	COLLECTIONS OF FEDERA	AL AND/OR STATE TAXES	801,916.47	982,847.94	972,688.77	1,134,384.82
002700	SECURITY/ESCROW DEPC	SITS	3,556,944.98	1,502,637.41	942,120.68	1,280,179.10
002800	INSURANCE RECOVERIES	-FIRE LOSSES	972.90	4,328.35	76,757.34	0.00
002900	SALE OF SURPLUS PROPE	ERTY	1,007,351.96	584,811.93	760,612.05	760,806.27
003600	UNCLAIMED PROPERTY R	ECEIPTS	0.00	5,867.86	4,416.22	622.23
003700	PRIOR YEAR WARRANT CA	ANCELLATIONS	235,511.48	262,468.61	782,584.02	3,619,680.25
003800	12 MONTH OLD WARRANT	S (12 MO VOID)	28,592.90	511.75	15,637.41	187,813.37
004000	OTHER NON OPERATING F	RECEIPTS	1,787,420.92	1,559,965.80	1,297,533.65	2,739,767.07
004700	REPAYMENT OF REVOLVII	NG FUNDS	0.00	0.00	102,500.00	0.00
	Total Re	evenues For Fund	\$9,280,560,557.30	\$9,484,324,968.86	\$10,199,233,171.53	\$11,507,726,410.13
550000-20-2	-586001 ROW AC	QUISITION BRIDGE CONS				
330000-20-2	-380001 ROWAC	GOIGHTON BRIDGE GOING				
001500	TRANSFERS		186,500,000.00	244,000,000.00	287,000,000.00	210,000,000.00
002000	SALE OF INVESTMENTS		218,163,783.00	122,215,000.00	292,328,000.00	156,398,000.00
003700	PRIOR YEAR WARRANT CA	ANCELLATIONS	1,186,025.00	94,169.00	666,817.00	39,113.00
	Total Re	evenues For Fund	\$405,849,808.00	\$366,309,169.00	\$579,994,817.00	\$366,437,113.00

			FY 2011	FY 2010	FY 2009	FY 2008
550000	Departi	ment Of Transportation				
550000-50-2-	-324001	TURNPIKE RENEWAL & REPLACE TF				
001500 001800	TRANSFERS REFUNDS		22,200,000.00 0.00	14,200,000.08 46,688.63	51,699,999.96 0.00	60,300,000.00 0.00
002000 002800	SALE OF IN\ INSURANCE	/ESTMENTS RECOVERIES-FIRE LOSSES	17,842,000.00 0.00	30,763,000.00 0.00	33,387,000.00 104,192.28	91,014,000.00
		Total Revenues For Fund	\$40,042,000.00	\$45,009,688.71	\$85,191,192.24	\$151,314,000.00
550000-50-2-	-326001	TURNPIKE GENERAL RESERVE TF				
000100	FEES		256,719.24	182,808.99	90,748.57	59,774.16
000400	MISCELLAN	EOUS RECEIPTS	2,000.00	1,087.40	4,701.85	4,918.92
000500	INTEREST		167,488.87	9.72	71,119.05	130,730.30
001100	OTHER GRA	NTS	0.00	322,839.28	622,505.94	37,421.25
001200	FINES, FORE	FEITURES, JUDGEMENTS, AND PENALTIES	7,256.41	8,682.52	10,757.38	13,810.61
001500	TRANSFERS		231,044,237.55	302,291,372.56	172,782,698.87	404,220,968.28
001800	REFUNDS		8,828,054.33	9,599,203.51	14,444,453.81	3,521,461.64
001900	SALES OF G	OOD AND SERVICES	1,592.91	1,659.69	3,679.82	3,830.00
002000	SALE OF IN\	/ESTMENTS	377,370,000.00	568,018,000.00	654,443,000.00	748,985,000.00
002100	LAND SALES	S OR LEASES	9,113,053.78	11,032,483.78	9,130,384.52	10,754,701.32
002700	SECURITY/E	SCROW DEPOSITS	0.00	0.00	150,000.00	0.00
002800	INSURANCE	RECOVERIES-FIRE LOSSES	730,763.14	96,847.35	44,075.42	1,617,276.19
002900	SALE OF SU	RPLUS PROPERTY	2,880.00	1,520.00	3,329.00	7,618.39
003000	RECEIPTS F	ROM SBA-EXCLUDING	346,248,823.29	357,032,972.02	247,908,339.26	398,249,216.64
003700	PRIOR YEAR	R WARRANT CANCELLATIONS	0.00	0.00	0.00	20,000.00
		Total Revenues For Fund	\$973,772,869.52	\$1,248,589,486.82	\$1,099,709,793.49	\$1,567,626,727.70
550000-50-2-	-340008	TURNPIKE BOND CONSTRUCTION TF 2	2000B			
002000	SALE OF IN\	/ESTMENTS	0.00	0.00	558,702.55	2,488,806.46
		Total Bayanyaa Fay Fund			•	
		Total Revenues For Fund	\$0.00	\$0.00	\$558,702.55	\$2,488,806.46
550000-50-2-	-340011	TURNPIKE BOND CONSTRUCTION TF 2	2006A			
002000	SALE OF IN\	/ESTMENTS	0.00	0.00	0.00	92,166,300.63
		Total Revenues For Fund	\$0.00	\$0.00	\$0.00	\$92,166,300.63

		FY 2011	1 FY 2010	FY 2009	FY 2008
550000	Department Of Transportation	1			
550000-50-2-340	0013 TURNPIKE BOND CONS	T TF-2008A			
002000	SALE OF INVESTMENTS	0.00	0.00	159,242,300.50	38,488,589.74
002200	SALE OF BONDS/REVENUE CERTIFICATES	0.00	0.00	0.00	193,124,059.15
	Total Revenues For Fu	nd \$0.00	\$0.00	\$159,242,300.50	\$231,612,648.89
550000-50-2-340016 TPK BOND CONS		010B			
002000	SALE OF INVESTMENTS	229,463,140.55	0.00	0.00	0.00
002200	SALE OF BONDS/REVENUE CERTIFICATES	0.00	250,055,000.00	0.00	0.00
	Total Revenues For Fu	nd \$229,463,140.55	\$250,055,000.00	\$0.00	\$0.00
550000-74-2-413003 JAX TRANSPORTATION A		AUTH PROJ 1997			
002000	SALE OF INVESTMENTS	0.00	0.00	0.00	16,595,397.09
	Total Revenues For Fu	nd \$0.00	\$0.00	\$0.00	\$16,595,397.09

			FY 2011	FY 2010	FY 2009	FY 2008
720000	Departm	nent Of Management Services				
720000-20-2-	-532002	POLICE&FIREFIGHTERS PREM.TAX	TF			
001500 001600 001800 002000	TRANSFERS DISTRIBUTIO REFUNDS SALE OF INVI	N-TRANSFERS REQUIRED BY LAW ESTMENTS Total Revenues For Fund	437,358.00 168,378,099.61 12,856.91 146,286,965.00 \$315,115,279.52	512,354.00 154,000,000.00 197,769.02 152,510,000.00 \$307,220,123.02	0.00 150,116,965.20 211,716.12 159,510,000.00 \$309,838,681.32	0.00 206,099,663.38 388,940.89 161,219,000.00 \$367,707,604.27
720000-60-2-	-313001	FL FACILITIES POOL CLEARING TF				
001500 TRANSFERS 002100 LAND SALES		OR LEASES	2,491,512.00 94,604,576.95	2,494,088.00 91,415,379.27	0.00 91,621,639.09	0.00 92,738,385.08
		Total Revenues For Fund	\$97,096,088.95	\$93,909,467.27	\$91,621,639.09	\$92,738,385.08
720000-73-2-	-309001	FLORIDA RETIREMENT SYSTEM TF				
000600 001500 001800	EMPLOYEE AND EMPLOYER CONTRIBUTIONS TRANSFERS REFUNDS		3,175,453.64 629.13 60,638.04	3,139,613.92 0.00 96,259.19	1,726,977.33 119.02 124,832.04	858,278.72 124.65 39,944.51
002000 003700 003800		ESTMENTS WARRANT CANCELLATIONS LD WARRANTS (12 MO VOID)	6,486,283,000.00 183,644.07 808,424.52	6,246,161,000.00 157,737.32 663,991.70	5,670,377,000.00 559,122.76 1,022,164.03	5,166,870,993.00 848,212.97 1,408,796.13
00000		Total Revenues For Fund	\$6,490,511,789.40	\$6,250,218,602.13	\$5,673,810,215.18	\$5,170,026,349.98
720000-73-2-	-345001	FRS PRESERV.OF BENEFIT PLAN TE	:			
000600	EMPLOYEE A	ND EMPLOYER CONTRIBUTIONS	277,239.60	220,816.58	223,883.37	59,847.27
		Total Revenues For Fund	\$277,239.60	\$220,816.58	\$223,883.37	\$59,847.27
720000-73-2-	-515002	SENIOR MGMT SVC OPTIONAL				
000600 002000	EMPLOYEE A SALE OF INVI	ND EMPLOYER CONTRIBUTIONS ESTMENTS Total Revenues For Fund	584,933.21 399,000.00 \$983,933.21	596,140.42 243,000.00 \$839,140.42	637,088.08 382,580.18 \$1,019,668.26	718,656.14 627,763.00 \$1,346,419.14

			FY 2011	FY 2010	FY 2009	FY 2008
720000	Departr	nent Of Management Services				
720000-73-2-	517001	OPTIONAL RETIREMENT PROGRAM T	F			
000600 001500	TRANSFERS		221,688,501.85 0.00	207,059,647.56 0.00	198,970,718.28 4,023.66	207,726,752.01 0.00
002000	SALE OF INV	ESTMENTS	51,859,500.00	26,851,073.18	40,066,066.00	77,832,000.00
		Total Revenues For Fund	\$273,548,001.85	\$233,910,720.74	\$239,040,807.94	\$285,558,752.01
720000-73-2-	583001	RETIREE HEALTH INS SUBSIDY TF				
000600 002000	EMPLOYEE A	AND EMPLOYER CONTRIBUTIONS VESTMENTS	79,951.97 356,200,000.00	108,730.54 338,800,000.00	3,222,984.13 318,600,000.00	2,128,822.93 303,811,000.00
		Total Revenues For Fund	\$356,279,951.97	\$338,908,730.54	\$321,822,984.13	\$305,939,822.93
720000-73-2-	667002	STATE EMPLOYEES LIFE INS TF				
000600 001500 001800	EMPLOYEE AND EMPLOYER CONTRIBUTIONS TRANSFERS REFUNDS		31,395,733.52 0.00 0.00	35,332,349.61 1,400,000.00 665,010.00	37,292,049.30 0.00 0.00	38,071,813.13 1,100,000.00 0.00
002000	SALE OF INV	/ESTMENTS	31,121,000.00	31,095,000.00	29,459,000.00	35,416,000.00
003700	PRIOR YEAR	WARRANT CANCELLATIONS	148.23	170.48	287.81	343.05
		Total Revenues For Fund	\$62,516,881.75	\$68,492,530.09	\$66,751,337.11	\$74,588,156.18
720000-73-2-	668003	STATE EMPLOYEES HEALTH INS TF				
001200 FINES, FC 001500 TRANSFE 001800 REFUNDS 002000 SALE OF I		AND EMPLOYER CONTRIBUTIONS FEITURES, JUDGEMENTS, AND PENALTIES VESTMENTS E WARRANT CANCELLATIONS Total Revenues For Fund	1,796,192,056.77 832,752.60 15,550,000.00 34,908,639.24 1,157,266,098.08 7,965.00 \$3,004,757,511.69	1,736,545,372.38 6,548.15 19,600,000.00 33,777,400.21 1,030,420,000.00 4,699.89 \$2,820,354,020.63	1,560,996,455.90 89,316.19 21,000,000.00 29,319,779.16 1,075,220,000.00 11,565.46 \$2,686,637,116.71	1,490,512,108.74 247,589.54 25,407,057.19 37,810,615.55 1,017,888,000.00 22,312.74 \$2,571,887,683.76
		rotal Neverlace For Fund	φο,σοτ,γον,σν	<i>\$2,020,004,020.00</i>	ψ <u>ε,σσσ,σσ</u> ν, ι ισ.ν ι	φ2,011,001,000.10
720000-73-2-0	668004	ST EMP HLTH INS-TRI CARE				
000600	EMPLOYEE A	AND EMPLOYER CONTRIBUTIONS	0.00	0.00	0.00	3,334,029.55
002000	SALE OF INV	ESTMENTS	0.00	0.00	0.00	3,494,936.97
		Total Revenues For Fund	\$0.00	\$0.00	\$0.00	\$6,828,966.52

			FY 2011	FY 2010	FY 2009	FY 2008
720000	Depart	ment Of Management Services				
720000-73-	2-671002	STATE EMP.DISABILITY INS. TF				
000600	EMPLOYEE	AND EMPLOYER CONTRIBUTIONS	537,624.86	555,726.87	754,560.38	1,002,123.68
001800	REFUNDS		975.74	826.13	0.00	0.00
002000	SALE OF IN	VESTMENTS	32,000.00	1,322,000.00	0.00	193,000.00
		Total Revenues For Fund	\$570,600.60	\$1,878,553.00	\$754,560.38	\$1,195,123.68
720000-73-	2-705001	FRS CONTRIBUTIONS CLEARING TH	=			
000600	EMPLOYEE	AND EMPLOYER CONTRIBUTIONS	3,775,796,222.99	3,495,417,484.16	3,710,667,048.41	3,592,757,760.87
		Total Revenues For Fund	\$3,775,796,222.99	\$3,495,417,484.16	\$3,710,667,048.41	\$3,592,757,760.87

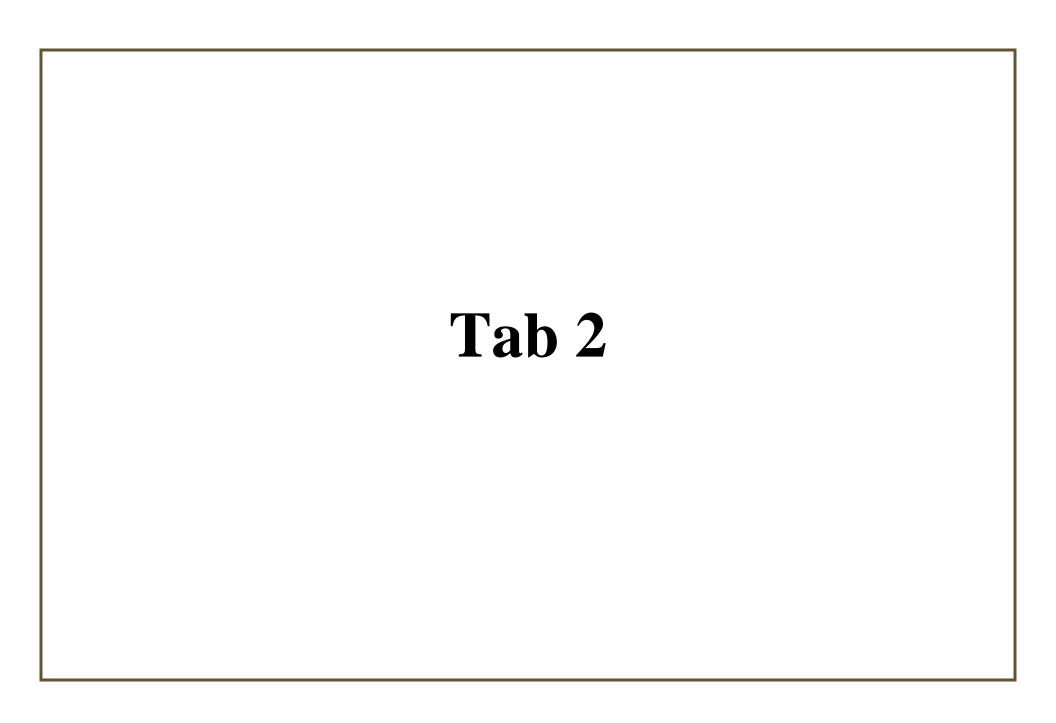
730000 Department (Of Revenue OC. STAMP TAX CLEARING TF				
730000-20-2-166001 DO	OC. STAMP TAX CLEARING TF				
750000 20 2 100001					
000300 TAXES 001800 REFUNDS 003700 PRIOR YEAR WARR 004000 OTHER NON OPERA	RANT CANCELLATIONS ATING RECEIPTS	1,150,750,496.00 125,413.04 0.00 19,804,772.46	1,078,561,961.07 604,007.38 718.20 14,422,771.76	1,122,781,683.99 1,474,063.93 0.00 12,282,702.56	1,954,931,180.92 708,754.83 0.00 24,176,322.57
To	otal Revenues For Fund	\$1,170,680,681.50	\$1,093,589,458.41	\$1,136,538,450.48	\$1,979,816,258.32
730000-20-2-319001 FUL	EL TAX COLLECTION TF				
000300 TAXES 001800 REFUNDS 003700 PRIOR YEAR WARR	RANT CANCELLATIONS	2,337,397,845.66 353,991.09 6,396.42	2,266,911,197.70 248,969.38 0.00	2,226,487,657.50 38,367.47 0.00	2,294,863,554.14 240,286.81 11.24
To	otal Revenues For Fund	\$2,337,758,233.17	\$2,267,160,167.08	\$2,226,526,024.97	\$2,295,103,852.19
730000-20-2-492002 MO	OTOR VEHICLE WARRANTY TF				
000100 FEES 001500 TRANSFERS 001800 REFUNDS	otal Revenues For Fund	1,523,778.24 540.00 5,358.00 \$1,529,676.24	1,350,685.40 1,104.00 18,082.93 \$1,369,872.33	1,324,765.40 441.00 5,950.00 \$1,331,156.40	2,098,792.28 452.00 21,902.57 \$2,121,146.85
730000-20-2-494001 MO	OTOR VEHICLE RENTAL SURCHARG	îE			
000100 FEES 001800 REFUNDS	otal Revenues For Fund	125,331,687.66 10,973,638.93 \$136,305,326.59	116,799,468.53 9,763,737.05 \$126,563,205.58	120,477,469.58 13,712,091.59 \$134,189,561.17	138,441,244.23 12,886,589.08 \$151,327,833.31
730000-20-2-508001 OIL	L AND GAS TAX TF				
000300 TAXES 001800 REFUNDS	otal Revenues For Fund	10,055,882.81 0.00 \$10,055,882.81	3,928,740.19 135,087.03 \$4,063,827.22	7,860,482.89 0.00 \$7,860,482.89	13,263,928.76 122,636.16 \$13,386,564.92

			FY 2011	FY 2010	FY 2009	FY 2008
730000	Departm	ent Of Revenue				
730000-20-2	-544001	POLLUTANT TAX CLEARING TF				
000300 001800	TAXES REFUNDS		235,956,824.08 466,677.57	236,418,360.67 7,761.99	236,530,384.15 5,250.38	253,530,922.54 12,048.98
		Total Revenues For Fund	\$236,423,501.65	\$236,426,122.66	\$236,535,634.53	\$253,542,971.52
730000-20-2	-618001	ST ALT.FUEL USER FEE CLEAR TF				
000100	FEES		150,188.90	118,587.95	122,645.43	142,513.20
		Total Revenues For Fund	\$150,188.90	\$118,587.95	\$122,645.43	\$142,513.20
730000-20-2	-636001	SEVERANCE TAX SOLID MINERAL TF				
000100	FEES		7,529,235.64	15,282,026.66	7,894,077.57	10,412,471.56
000300	TAXES		43,941,184.88	58,554,365.59	73,455,876.93	43,229,733.19
		Total Revenues For Fund	\$51,470,420.52	\$73,836,392.25	\$81,349,954.50	\$53,642,204.75
730000-20-2	-645002	SOLID WASTE MANAGEMENT CLR TF				
000100	FEES		24,490,769.90	23,433,891.02	23,043,594.47	27,190,226.09
000300	TAXES		6,862,373.12	6,958,521.89	7,816,690.95	9,026,680.19
001800	REFUNDS		51,998.78	198,262.86	2,900,459.57	76,231.01
005000	SUSPENSE		17,036,071.34	13,671,765.47	12,625,400.18	15,601,276.31
		Total Revenues For Fund	\$48,441,213.14	\$44,262,441.24	\$46,386,145.17	\$51,894,413.60
730000-20-2	-733001	TWO PERCENT PREMIUM TAX CLR TF				
000300	TAXES		696,183,370.36	667,354,612.60	654,045,281.45	718,285,950.12
001800	REFUNDS		1,256,480.37	3,735,684.99	1,263,609.38	7,439,014.19
		Total Revenues For Fund	\$697,439,850.73	\$671,090,297.59	\$655,308,890.83	\$725,724,964.31
730000-71-2	-625002	SECURITY DEPOSITS TF				
002700	SECURITY/ES	SCROW DEPOSITS	204,657.64	105,339.40	165,606.48	35,154.59
		Total Revenues For Fund	\$204,657.64	\$105,339.40	\$165,606.48	\$35,154.59

			FY 2011	FY 2010	FY 2009	FY 2008
730000	Departm	ent Of Revenue				
730000-74-2-	081002	CHILD SUPPORT CLEARING TF				
001500 001800 005900	TRANSFERS REFUNDS CLIENT DEPO	SITS	2,241,987.00 708.10 338,117,910.10	2,241,987.00 34,664.18 318.365.678.07	2,241,987.00 413,552.34 289,457,109.16	2,241,987.00 333,531.73 218,058,132.68
		Total Revenues For Fund	\$340,360,605.20	\$320,642,329.25	\$292,112,648.50	\$220,633,651.41
730000-74-2-	144001	REVENUE SHARING TF FOR COUNTI	ES			
001500 001600	TRANSFERS DISTRIBUTION	N-TRANSFERS REQUIRED BY LAW	50,000,000.00 336,933,650.57	50,000,000.00 324,589,888.91	50,000,000.00 339,394,623.46	50,000,000.00 376,961,910.31
		Total Revenues For Fund	\$386,933,650.57	\$374,589,888.91	\$389,394,623.46	\$426,961,910.31
730000-74-2-448001 L		LOCAL OPTION FUEL TAX TF				
001500 001800	TRANSFERS REFUNDS		4,369,447.30 0.00	5,076,472.61 0.00	5,801,289.91 2,428,237.06	6,297,015.90 0.00
004000	OTHER NON C	PERATING RECEIPTS	694,054,348.57	749,859,638.19	749,711,804.82	769,853,795.44
		Total Revenues For Fund	\$698,423,795.87	\$754,936,110.80	\$757,941,331.79	\$776,150,811.34
730000-74-2-	449001	LOCAL ALTERNATIVE FUEL USER				
001800	REFUNDS		47,032.58	48,700.01	57,891.84	72,625.57
		Total Revenues For Fund	\$47,032.58	\$48,700.01	\$57,891.84	\$72,625.57
730000-74-2-	455001	LOCAL GOV'T HALF-CENT SALES TA	1X			
001800 REFUNDS		N-TRANSFERS REQUIRED BY LAW	1,449,396,390.21 56,958,569.39 0.00 0.00	1,382,960,687.96 55,600,637.19 0.00 2,932.89	1,446,409,262.57 58,617,680.10 0.00 0.00	1,583,954,692.85 56,633,102.89 114,763.86 0.00
		Total Revenues For Fund	\$1,506,354,959.60	\$1,438,564,258.04	\$1,505,026,942.67	\$1,640,702,559.60

			FY 2011	FY 2010	FY 2009	FY 2008
730000	Departi	ment Of Revenue				
730000-74-2-	459002	DISCRETIONARY SALES SURTAX				
001600 001800 004000	REFUNDS	ON-TRANSFERS REQUIRED BY LAW	61,328,122.30 36,936.64 1,673,230,020.67	67,225,693.24 1,186,911.11 1,652,807,019.17	75,709,755.11 0.00 1,682,364,358.82	69,197,693.86 0.00 1,832,187,718.02
001000	OTHERMON	Total Revenues For Fund	\$1,734,595,079.61	\$1,721,219,623.52	\$1,758,074,113.93	\$1,901,385,411.88
720000 74 0	400004	LOCAL OPTION TOURIST				
730000-74-2-						
001500 004000	TRANSFERS OTHER NON	S I OPERATING RECEIPTS	9,425.64 5,649,000.00	8,376.72 4,912,000.00	11,941.38 5,044,510.84	24,246.91 6,383,719.00
		Total Revenues For Fund	\$5,658,425.64	\$4,920,376.72	\$5,056,452.22	\$6,407,965.91
730000-74-2-	-465001	COMMUNICATIONS SVC TAX CLEA	R TF			
000300 001800 003700	TAXES REFUNDS PRIOR YEAR	R WARRANT CANCELLATIONS	1,308,752,553.25 48,263.48 0.00	1,348,975,918.71 1,764,731.17 0.00	1,441,593,077.82 5,474,098.46 0.00	1,417,092,476.90 16,670,794.57 14,186.48
		Total Revenues For Fund	\$1,308,800,816.73	\$1,350,740,649.88	\$1,447,067,176.28	\$1,433,777,457.95
730000-74-2-	·501001	REV.SHARING TF FOR MUNICIPALI	TY			
001500 001600 003700	DISTRIBUTION-TRANSFERS REQUIRED BY LAW		45,000,000.00 302,848,288.40 6,311.60 \$347,854,600.00	45,000,000.00 294,135,354.87 2,434.49 \$339,137,789.36	45,000,000.00 302,905,303.92 0.00 \$347,905,303.92	45,000,000.00 332,691,868.83 0.00 \$377,691,868.83
730000-74-2-	-662001	LOCAL COMM SVCS TAX CLEAR TH	=			
001600 001800	DISTRIBUTION REFUNDS	ON-TRANSFERS REQUIRED BY LAW	752,000,000.00 0.00	807,000,000.00 0.00	873,700,000.00 10,567,128.62	818,000,000.00 0.00
		Total Revenues For Fund	\$752,000,000.00	\$807,000,000.00	\$884,267,128.62	\$818,000,000.00
730000-74-2-	777001	NINTH CENT FUEL TAX TF				
004000	OTHER NON	OPERATING RECEIPTS	73,221,495.77	79,573,428.57	79,970,579.40	83,434,901.41
		Total Revenues For Fund	\$73,221,495.77	\$79,573,428.57	\$79,970,579.40	\$83,434,901.41

			FY 2011	FY 2010	FY 2009	FY 2008
760000	Departm	nent Of Highway Safety And Motor	Vehicles			
760000-20-2	2-410001	INTERNATIONAL REG.CLEAR TF				
000200	LICENSES		0.00	1,553.63	26,933,221.11	49,752,631.15
001200	FINES, FORF	EITURES, JUDGEMENTS, AND PENALTIES	0.00	0.00	110,620.00	171,005.00
001500	TRANSFERS		0.00	0.00	35,280.00	71,390.00
001800	REFUNDS		0.00	0.00	0.00	3,537.05
		Total Revenues For Fund	\$0.00	\$1,553.63	\$27,079,121.11	\$49,998,563.20
760000-20-2	2-452001	LICENSE TAX COLLECTION TF				
000200	LICENSES		17,423,028.11	17,722,344.46	18,021,775.96	18,345,482.96
001800	REFUNDS		2,928.25	0.00	0.00	0.00
		Total Revenues For Fund	\$17,425,956.36	\$17,722,344.46	\$18,021,775.96	\$18,345,482.96
760000-20-2	2-488001	MOTOR VEHICLE LIC CLEARING TF				
000200	LICENSES		917,631,071.10	1,002,524,872.74	962,318,761.07	993,563,330.03
000400	MISCELLANE	OUS RECEIPTS	42,574.04	0.00	5,797.50	0.00
001500	TRANSFERS		848,302.30	48,937.75	27,360,394.34	42,558,001.45
001800	REFUNDS		58,716.91	0.00	0.00	69,906.72
001900	SALES OF GO	OOD AND SERVICES	139,471.33	169,552.51	84,850.49	114,826.50
		Total Revenues For Fund	\$918,720,135.68	\$1,002,743,363.00	\$989,769,803.40	\$1,036,306,064.70
760000-74-2	2-625002	SECURITY DEPOSITS TF				
001800	REFUNDS		0.00	0.00	0.00	16,687.70
002700		SCROW DEPOSITS	2,327,204.98	2,042,348.62	2,147,463.54	2,356,972.82
		Total Revenues For Fund	\$2,327,204.98	\$2,042,348.62	\$2,147,463.54	\$2,373,660.52



TRUST FUNDS SCHEDULED TO TERMINATE DURING THE PERIOD OF SEPTEMBER 1, 2011 THROUGH AUGUST 31, 2012

OLO - 310000 EXECUTIVE OFFICE OF THE GOVERNOR

L1	SF	FID	FUND TITLE
31	2	175	ECON DEVELOP TRANSPORT TF
31	2	177	ECONOMIC DEVELOPMENT TF
31	2	338	FL INTER TRADE & PROM TF
31	2	551	PROFESSIONAL SPORTS DEV TF
31	2	722	TOURISM PROMOTION TF

TRUST FUNDS SCHEDULED TO TERMINATE DURING THE PERIOD OF SEPTEMBER 1, 2011 THROUGH AUGUST 31, 2012

OLO - 520000 DEPARTMENT OF COMMUNITY AFFAIRS

SF	FID	FUND TITLE
2	021	ADMINISTRATIVE TRUST FUND
2	109	SMALL CITIES COMM BLK GRNT
2	118	COMMUN SVCS BLOCK GRANT TF
2	174	ENERGY CONSUMPTION TF
2	191	EMER MGMG PREP/ASST TF
2	244	FLORIDA COMMUNITIES TF
2	250	LOCAL GOV HOUSING TF
2	255	STATE HOUSING TF
2	261	FEDERAL GRANTS TRUST FUND
2	339	GRANTS AND DONATIONS TF
2	349	FL FOREVER PROGRAM TF
2	451	LOW INC HOME ENRGY ASST TF
2	510	OPERATING TRUST FUND
2	525	FED EM MGT PROG SUPT TF
2	750	U.S. CONTRIBUTIONS TF
	2 2 2 2 2 2 2 2 2 2 2 2 2 2 2 2 2 2 2	2 021 2 109 2 118 2 174 2 191 2 244 2 250 2 255 2 261 2 339 2 349 2 451 2 510 2 525

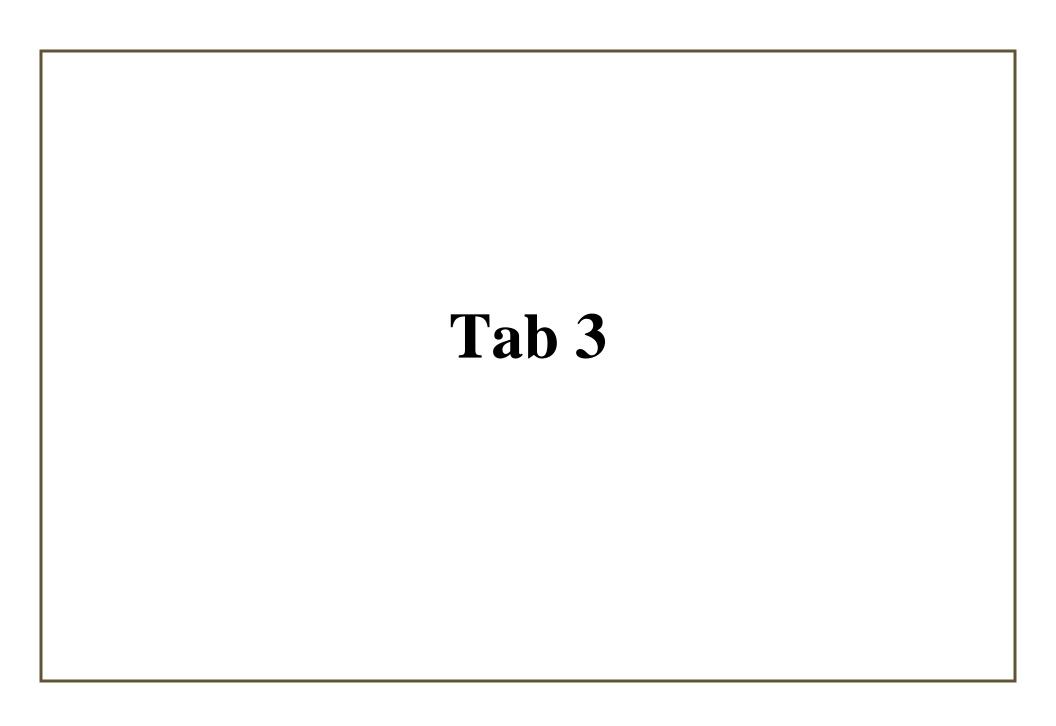
OLO - 520000 FLORIDA HOUSING CORPORATION

L1	SF	FID	FUND TITLE
52	2	250	LOCAL GOV HOUSING TF
52	2	255	STATE HOUSING TF

TRUST FUNDS SCHEDULED TO TERMINATE DURING THE PERIOD OF SEPTEMBER 1, 2011 THROUGH AUGUST 31, 2012

OLO - 750000 AGENCY FOR WORKFOCE INNOVATION

Ι1	SF	FID	FUND TITLE
LI	SF	LID	FUND TITLE
75	2	021	ADMINISTRATIVE TRUST FUND
75	2	098	CHILD CARE/DEV BLK GRNT TF
75	2	160	DISPLACED HOMEMAKER TF
75	2	195	EMPLOYMENT SECURITY ADM TF
75	2	401	WELFARE TRANSITION TF
75	2	600	REVOLVING TRUST FUND
75	2	648	SPEC EMPLOYMNT SECU ADM TF
75	2	765	UNEMPLOYMENT COMP BENE TF
75	2	767	UNEMPLOY COMP CLEARING TF



During the Regular Session of the Legislature in Year 2012

OLO - 110000 LEGISLATURE

L1	SF	FID	FUND TITLE
44	0	000	EVECUTIVE DRANGUL ORRY DEGICERATION TELEC
11	2	203	EXECUTIVE BRANCH LOBBY REGISTRATION TF LEG
11	2	339	GRANTS & DONATIONS TF C&F ECON SVCS
11	2	442	LEGISLATIVE LOBBYIST REGISTRATION TRUST FUND
11	2	605	SALARY CLEARING TRUST FUND-FLAIR USE ONLY

During the Regular Session of the Legislature in Year 2012

OLO - 480000 DEPARTMENT OF EDUCATION

L1	SF	FID	FUND TITLE
48	2	004	LOTTERY CAPITAL OUTLAY & DEBT SERVICE TF
48	2	021	ADMINISTRATIVE TRUST FUND - DOE
48	2	026	AFC-UCF 1997 PROJECT CONSTRUCTION T F
48	2	064	DIV.OF UNIV. BUILDING FEE TRUST FUND BOR
48	2	070	ALEX P COURTELIS CAPITAL FACIL MATCH TF BOR
48	2	071	DIV.OF UNIV CAPITAL IMPROVEMENT FEE TF BOR
48	2	137	CONSTRUCTION TF STATE UNIV SYSTEM
48	2	164	EDUCATION & GENERAL STUDENT & OTHER FEES TF BOR
48	2	176	EDUCATION CERTIFICATION & SERVICE TF DOE
48	2	178	EDUCATIONAL ENHANCEMENT TRUST FUND DOE & BOR
48	2	183	EDUCATIONAL MEDIA & TECHNOLOGY TF DOE
48	2	206	EXCELLENT TEACHING PROGRAM TRUST FUND DOE
48	2	222	FACILITIES CONSTRUCTION ADMIN TF- DIV OF UNIV.
48	2	240	STATE STUDENT FINANCIAL ASSISTANCE TF DOE
48	2	261	FEDERAL GRANTS TRUST FUND - DOE
48	2	270	FEDERAL REHABILITATION TF DLES
48	2	315	FOOD AND NUTRITION SERVICES TRUST FUND DOE
48	2	339	EDUCBLIND SER DIV. GRANTS TRUST FUND
48	2	380	INSTITUTIONAL ASSESSMENT TRUST FUND
48	2	397	STUDENT LOAN OPERATING TRUST FUND DOE
48	2	510	OPERATING TRUST FUND - DOE
48	2	516	OPERATIONS & MAINTENANCE TF
48	2	530	PHOSPHATE RESEARCH TF USF
48	2	543	STATE SCHOOL TRUST FUND DOE
48	2	552	PROJECTS,CONTRACTS&GRANTS TF-DIV OF PROJ, DOE
48	2	555	PUB EDUC CAPITAL OUTLAY & DEBT SERVICE TF DOE
48	2	605	SALARY CLEARING TRUST FUND-FLAIR USE ONLY
48	2	612	SCH/DIST & COM COLL DIST CAP OUTLAY &DEPT SER TF
48	2	646	SOPHOMORE LEVEL TEST TRUST FUND DOE
48	2	682	STATE UNIVERSITY SYSTEM CONCURRENCY TRUST FUND
48	2	718	STUDENT LOAN GUARANTY RESERVE-DEP COM ADMIN
48	2	727	TEACHER CERTIFICATION EXAMINATION TF DOE
48	2	730	TEXTBOOK BID TRUST FUND DOE
48	2	792	DIV.OF ADMIN. KNOTT DATA CTR. WORKING CAP TF DOE
48	2	795	WORKER'S COMPENSATION ADMINISTRATIVE TF DLES

During the Regular Session of the Legislature in Year 2012

OLO - 489000 FLORIDA SCHOOL FOR THE DEAF AND BLIND

L1	SF	FID	FUND TITLE
48	2	137	CONSTRUCTION TRUST FUND EDUCD&B SCH DIV.
48	2	180	FROM EDUCATIONAL AIDS TRUST FUND
48	2	261	FEDERAL GRANTS TRUST FUND - DOE/FSDB
48	2	339	GRANTS & DONATIONS TF - D&B SCH DIV. DOE
48	2	555	PUB ED CAP OUTLAY & DEBT SV FSDB

During the Regular Session of the Legislature in Year 2012

OLO - 490000 DIVISION OF UNIVERSITIES

* No funds in FLAIR for this OLO.

During the Regular Session of the Legislature in Year 2012

OLO - 500000 DEPARTMENT OF VETERANS AFFAIRS

L1	SF	FID	FUND TITLE
50	2	021	ADMINISTRATIVE TF VETERANS AFFAIRS
50	2	261	FEDERAL GRANTS TRUST FUND - DVA/DEA
50	2	339	GRANTS AND DONATIONS TRUST FUND -DVA
50	2	516	OPERATIONS & MAINTENANCE TRUST VETERANS AFFAIRS
50	2	605	SALARY CLEARING TRUST FUND-FLAIR USE ONLY
50	2	692	STATE HOME FOR VETERANS TRUST FUND DVA
50	2	755	FLORIDA WORLD WAR II VETERANS MEM MATCHING T F

During the Regular Session of the Legislature in Year 2012

OLO - 600000 DEPARTMENT OF CHILDREN AND FAMILIES

L1	SF	FID	FUND TITLE
60	2	021	ADMINISTRATIVE TRUST FUND-DEPT OF CHILDREN & FAM
60	2	027	ALCOHOL, DRUG ABUSE, & MENTAL HEALTH T F-DEPT C&F
60	2	083	CHILD WELFARE TRAINING T F-DEPT OF CHIL & FAMIL
60	2	088	CHILDREN AND ADOLESCENT SUBSTANCE ABUSE T F-DCF
60	2	113	COMMUNITY RESOURCES DEVELOPMENT T F-DCF
60	2	122	C & F TOBACCO SETTLEMENT TF
60	2	128	CHILD ADVOCACY TRUST FUND
60	2	157	DOMESTIC VIOLENCE TRUST FUND-DEPT OF C&F
60	2	261	FEDERAL GRANTS TRUST FUND - DCF
60	2	339	GRANTS AND DONATIONS TRUST FUND-DEPT OF C&F
60	2	401	WELFARE TRANSITION TRUST FUNDS
60	2	516	OPERATIONS AND MAINTENANCE TRUST FUND-DCF
60	2	579	REFUGEE ASSISTANCE TRUST FUND-DEPT OF C&F
60	2	605	SALARY CLEARING TRUST FUND-FLAIR USE ONLY
60	2	639	SOCIAL SERVICES BLOCK GRANT T F-DEPT OF C&F
60	2	792	WORKING CAPITAL TRUST FUND-C&F

During the Regular Session of the Legislature in Year 2012

OLO - 640000 DEPARTMENT OF HEALTH

L1	SF	FID	FUND TITLE
64	2	021	ADMINISTRATIVE TRUST FUND
64	2	089	RAPE CRISIS PROGRAM TRUST FUND
64	2	122	TOBACCO SETTLEMENT TF
64	2	141	COUNTY HEALTH DEPARTMENT TRUST FUND DOH
64	2	168	DONATIONS TRUST FUND DOH
64	2	173	DRUGS.DEVICES,&COSMETICS TF-S/W HLTH PROGRAM DOH
64	2	192	EMERGENCY MEDICAL SERVICES TRUST FUND
64	2	197	EPILEPSY SERVICES TRUST FUND DOH
64	2	245	BIOMEDICAL RESEARCH TF
64	2	261	FEDERAL GRANTS TRUST FUND - DOH
64	2	283	FLORIDA CENTER FOR NURSING TF
64	2	339	GRANTS AND DONATIONS TF
64	2	352	MEDICAL QUALITY ASSURANCE TF
64	2	390	BRAIN & SPINAL CORD INJURY REHAB TRUST FUND
64	2	401	WELFARE TRANSITION TRUST FUNDS
64	2	475	MATERNAL & CHILD HLTH BLK GRANT TF-DOH HLTH SVCS
64	2	505	NURSING STUDENT LOAN FORGIVENESS TRUST FUND
64	2	516	OPERATIONS AND MAINTENANCE TRUST DOH
64	2	531	PLANNING AND EVALUATION TF
64	2	539	PREVENTIVE HLTH SVCS BLK GRANT TF DOH
64	2	569	RADIATION PROTECTION TRUST FUND
64	2	605	SALARY CLEARING TRUST FUND-FLAIR USE ONLY
64	2	639	SOCIAL SVCS BLOCK GRANT TF DCF/DOH
64	2	738	UNITED STATES TRUST FUND

During the Regular Session of the Legislature in Year 2012

OLO - 650000 DEPARTMENT OF ELDER AFFAIRS

L1	SF	FID	FUND TITLE
65	2	021	ADMINISTRATIVE TRUST FUND DEPT OF ELDER AFFAIRS
65	2	122	DEA TOBACCO SETTLEMENT TRUST FUND
65	2	261	FEDERAL GRANTS TRUST FUND - DVA/DEA
65	2	339	GRANTS & DONATIONS TRUST FUND-DEA
65	2	516	OPERATION & MAINTENANCE TF DEPT OF ELDER AFFAIRS
65	2	605	SALARY CLEARING TRUST FUND-FLAIR USE ONLY

During the Regular Session of the Legislature in Year 2012

OLO - 670000 AGENCY FOR PERSONS WITH DISABILITIES

L1	SF	FID	FUND TITLE
67	2	021	ADMINISTRATIVE TRUST FUND - APD
67	2	122	TOBACCO SETTLEMENT TRUST FUND - APD
67	2	261	FEDERAL GRANTS TRUST FUND - APD
67	2	516	OPERATIONS & MAINTENANCE TF - APD
67	2	605	SALARY CLEARING TRUST FUND-FLAIR USE ONLY
67	2	639	SOCIAL SERVICE BLOCK GRANT - APD

During the Regular Session of the Legislature in Year 2012

OLO - 680000 AGENCY FOR HEALTH CARE ADMINISTRATION

L1	SF	FID	FUND TITLE
68	2	003	HEALTH CARE TRUST FUND/AHCA
68	2	021	ADMINISTRATIVE TRUST FUNDAHCA
68	2	122	AHCA TOBACCO SETTLEMENT TRUST FUND
68	2	126	QUALITY OF LONG-TERM CARE FACILITY IMPROVEMT TF
68	2	339	GRANTS AND DONATION TRUST FUND DEA
68	2	474	MEDICAL CARE TRUST FUND AHCA
68	2	509	FLA ORGAN & TISSUE DONOR, ED & PROCUREMENT TF
68	2	522	RESIDENT PROTECTION TRUST FUND AHCA
68	2	565	PUBLIC MEDICAL ASSISTANCE TRUST FUND AHCA
68	2	579	REFUGEE ASSISTANCE TRUST FUND C&F, & AHCA
68	2	605	SALARY CLEARING TRUST FUND-FLAIR USE ONLY

During the Regular Session of the Legislature in Year 2012

OLO - 750000 AGENCY FOR WORKFORCE INNOVATION

L1	SF	FID	FUND TITLE
75	2	021	ADMINISTRATIVE TF WORKFORCE FLORIDA INC.
75	2	098	CHILD CARE AND DEVELOPMENT TRUST FUNDS
75	2	160	DISPLACED HOMEMAKER TRUST FUND DOE
75	2	195	EMPLOY SECURITY ADMIN TF-WORKFORCE FLORIDA INC
75	2	401	WELFARE TRANSITION TRUST FUNDS
75	2	600	REVOLVING TRUST FUND-W/F INVESTMT & ACCOUNTABILI
75	2	605	SALARY CLEARING TRUST FUND-FLAIR USE ONLY
75	2	648	SPECIAL EMPLOYMENT SECURITY TRUST FUND
75	2	765	UNEMPLOYMT COMP BENEFIT TF-UNEMPLOYMT COMP
75	2	767	UNEMPLOYMENT COMP CLEARING TF-UNEMPLOY COMP



JEFF ATWATER CHIEF FINANCIAL OFFICER STATE OF FLORIDA

Florida Department of Financial Services