Florida Office of INSURANCE REGULATION

2010 Annual Report









OFFICE OF INSURANCE REGULATION KEVIN M. McCarty

COMMISSIONER

FINANCIAL SERVICES
COMMISSION

CHARLIE CRIST GOVERNOR

ALEX SINK CHIEF FINANCIAL OFFICER

BILL MCCOLLUM ATTORNEY GENERAL

CHARLES BRONSON COMMISSIONER OF AGRICULTURE

February 2011

Dear Floridians:

I am pleased to submit the 2010 Annual Report of the Florida Office of Insurance Regulation for the 2009 Calendar Year, in compliance with Section 624.315, Florida Statutes.

I am filing this copy simultaneously with the Speaker and Minority Leader of the House of Representatives, the President and Minority Leader of the Senate, the chairs of the legislative committees with jurisdiction over matters of insurance, and the Governor. Anyone with Internet access may also view the report and similar associated information on the Office's website, www.floir.com.

This report contains all of the information the Office is required by statute to publish annually, and each section indicates the specific statutory reference. Please note the Office's website contains a myriad of insurance industry information and links to other insurance related websites. If you have any questions about the contents of this report or the affairs of the Florida Office of Insurance Regulation, please do not hesitate to contact my office.

Sincerely

Kevin M. McCarty

Table of Contents

Office Activities

Vision	1
Mission Statement	1
Insurance Regulation and the Department of Financial Services	1
Administrative Overview	1
Legislative Achievements	2
Property Insurance Reform	2
Life and Health Insurance Reform	4
Technology Initiatives	
Oracle 10G Upgrade	
QUASRng Goes Live for Insurance Company Filings	
Quarterly and Supplemental Reporting System Next Generation	
Disaster Recovery Testing for QUASRng and Data Collection Modules	
Portable Document Format (PDF) Solutions Project	
Systems Overview	
Market Research/Data COllection Procedures Manual	
Florida's National Leadership Role	
The National Association of Insurance Commissioners (NAIC)	
National Conference of Insurance Legislators (NCOIL)	
Business Units of the Office of Insurance Regulation	
Office of the Commissioner	
Office of the Chief of Staff	
Office of the Deputy Commissioner, Property	
and Casualty Insurers	
Office of the Deputy Commissioner, Life and Health Insurers/Specialty Insurers	10
Insuring Entities Created by Statute	
An Analysis of the Impact of the Insurance Industry on the Economy of the State in 2009	19
the Economy of the State in 2000 illumination in the Conomic and C	
Company Activities	
Florida Property and Casualty Insurance Calendar Year Experience	21
Top 10 Carriers by Line of Business	24
Licensed Title Companies by Market Share for Calendar Year 2009	35
Top 25 Carriers by Line of Business	36
Financial Statement Abstracts	39
Companies Discontinuing Operations in Florida During Calendar Year 2009	109
Consumer Complaint Ratios for CY2009	
Summary of Officers and Directors' Liability Claims	182
Summary of Workers' Compensation Insurance Experience	183
Summary of Florida Motor Vehicle Service Agreements	183
Florida Voluntary Private Passenger Automobile Experience	184
Medical Loss Ratios for Florida Health Maintenance Organizations	185
Rudget	
Budget	
Budget Appropriation and Expenditures FY 09-10	186



THE OFFICE OF INSURANCE REGULATION

The Florida Legislature created the Office of Insurance Regulation (Office) in 2003:

"The Office of Insurance Regulation, which shall be responsible for all activities concerning insurers and other risk bearing entities, including licensing, rates, policy forms, market conduct, claims, issuance of certificates of authority, solvency, viatical settlements, premium financing, and administrative supervision, as provided under the insurance code or chapter 636. The head of the Office of Insurance Regulation is the Director of the Office of Insurance Regulation, who may also be known as the Commissioner of Insurance Regulation."

--Section 20.121(3)(a)1, Florida Statutes

The Insurance Commissioner is appointed by, and reports to, the Financial Services Commission. The Commission is comprised of the Governor, the Attorney General, the Chief Financial Officer, and the Commissioner of Agriculture. The Commission serves as agency head for purposes of rulemaking pursuant to Sections 120.536 and 120.565, Florida Statutes. Commission action is taken by majority vote. The Commissioner of Insurance Regulation is considered the agency head for purposes of final agency action for all areas within the regulatory authority delegated to the Office.

The Office is, for purposes of administrative, personnel, and technology support, housed within the Department of Financial Services (DFS). Office funding is appropriated directly by the Legislature from the Insurance Regulatory Trust Fund, funded by insurance company licensing fees, fines that may be levied for non-compliance with provisions of the Insurance Code, and a portion of premium tax paid by surplus lines carriers transacting insurance in this State.

Vision

The Florida Office of Insurance Regulation envisions a robust and competitive insurance market that provides protection for the Florida insurance-buying public.

Mission Statement

To ensure that insurance companies licensed to do business in Florida are financially viable; operating within the laws and regulations governing the insurance industry; and offering insurance products at fair and adequate rates which do not unfairly discriminate against the buying public.

Insurance Regulation and the Department of Financial Services

The Office's interaction with the insurance regulatory responsibilities assigned to DFS occurs in several instances: Consumer complaints received by the DFS Division of Consumer Services may constitute patterns of company practices in violation of the Insurance Code and are referred to the Office's Market Investigation unit for investigation. In turn, Market Investigation examinations may discover potential fraudulent actions that are referred to and worked with the law enforcement personnel of the DFS Division of Insurance Fraud. In some instances, such investigations involve insurance agents licensed by the DFS Division of Agent and Agency Services and Office staff will work with the DFS to assist in making cases with the Division's Bureau of Agent Investigations. In instances where an insurance company's financial condition has significantly deteriorated to the point of insolvency, the Office may refer a company to the DFS Division of Rehabilitation and Liquidation.

Administrative Overview

As previously noted, the Office is administratively housed within DFS. In statute, that relationship is expressed in this excerpt of Section 20.121, Florida Statutes, emphasis provided:

Section 20.121 Department of Financial Services.—

- (3) FINANCIAL SERVICES COMMISSION.--Effective January 7, 2003, there is created within the Department of Financial Services the Financial Services Commission, composed of the Governor, the Attorney General, the Chief Financial Officer, and the Commissioner of Agriculture, which shall for purposes of this section be referred to as the commission. Commission members shall serve as agency head of the Financial Services Commission. The commission shall be a separate budget entity and shall be exempt from the provisions of Section 20.052, Florida Statutes. Commission action shall be by majority vote consisting of at least three affirmative votes. The commission shall not be subject to control, supervision, or direction by the Department of Financial Services in any manner, including purchasing, transactions involving real or personal property, personnel, or budgetary matters.
- (e) Administrative support.--The offices shall have a sufficient number of attorneys, examiners, investigators, other professional personnel to carry out their responsibilities and administrative personnel as determined annually in the appropriations process. The Department of Financial Services shall provide administrative and information systems support to the offices.

Pursuant to this provision, the Office develops and presents its budget requests directly to the Executive Office of the Governor and the Florida Legislature. The Office has developed performance measures and standards to assess the performance of its activities in support of its budget requests.

With respect to the Office's interaction with DFS in matters involving administrative support, the Office has inherited the responsibility to directly manage its personnel matters – i.e., to recruit, advertise, and hire personnel -- subject to DFS personnel office review for compliance with required state agency hiring and personnel policies and procedures.

With respect to the Office's interaction with DFS in matters involving information systems support, the Office seeks independent and project-specific appropriations for technology initiatives and upgrades. The Office has direct liaison with DFS technology support staff; and it is the DFS Division of Information Systems that provides the Office with standard desktop, network, and programming assistance for integrated computer systems in use by both the Office and DFS.

Legislative Achievements

Property Insurance Reform - 2009

The 2009 Florida Legislature enacted property insurance reform legislation that made wide-ranging changes to the regulation of property insurance, including:

HB 1495

Citizens Property Insurance Corporation ("Citizens")

- Implements a rate "glide path" capped at 10 percent per year for Citizens' policyholders until rates are actuarially sound. This provision will go into effect on or after January 1, 2010. The incremental rate increase was a recommendation of the Citizens Mission Review Task Force.
- Allows Citizens to increase its rates to pay the Florida Hurricane Catastrophe Fund's (FHCF)
 cash build up program for five years.
- Staggers the terms of office for members of the Board of Governors. Insurers may offer exwind policies to homeowners within the boundaries of the HRA (high risk account) area who are no longer eligible for coverage by Citizens because the replacement value of the home exceeds \$2 million or because the replacement value of the home exceeds \$750,000, but the home does not have hurricane shutters.

- Deletes the provision that required on January 1, 2010, a seller of a home which is insured by Citizens and located in the wind-borne debris region, with an insured value of \$500,000 or more, to disclose in writing to the prospective purchaser its windstorm mitigation rating based on the uniform home grading scale, prior to sale.
- Extends from February 1, 2010 to December 1, 2010, the requirement that Citizens reduce its HRA area boundaries in order to lower its 100-year probable maximum loss.

Florida Hurricane Catastrophe Fund

- Implements provisions to reduce the FHCF's exposure and increase its cash reserves. Phases out the Temporary Increase in Coverage Limit (TICL) layer of coverage over a six-year period at a rate of \$2 billion per year.
- Increases the price of the TICL layer by an additional multiple each year until TICL is eliminated in six years.
- Authorizes the Fund to implement a "cash build up" factor which would increase the
 reimbursement premiums that the Fund charges property insurers for the mandatory layer
 of coverage provided by the Fund. The cash build up factor is based on a five percent
 annual increase which will be phased in over a five-year period, at which time the increase
 will be 25 percent.
- Allows small insurers to continue to purchase an additional amount of FHCF reimbursement coverage up to \$10 million until December 31, 2011.
- Establishes the contract period for the Fund to be the calendar year (January through December). Previously the contract year began on June 1.

My Safe Florida Homes Program ("MSFH")

- Adds mitigation improvements relating to roof hardening to help facilitate the MSFH program to access federal "weatherization" stimulus money and FEMA grant money.
- Clarifies that the MSFH program should provide grants rather than participate in a nointerest loan program.
- Authorizes the Department of Financial Services to adopt by rule the maximum grant allowances for mitigation improvements.
- Revises the threshold for grant and contract review by the Legislative Budget Commission.

Insurance Rate Filings

- Allows insurers to make a separate expedited rate filing limited solely to an adjustment of
 its rates for reinsurance or financing costs relating to the purchase of reinsurance or
 financing products to replace or finance the payment of the amount covered by the Fund's
 TICL layer, including replacement reinsurance for the TICL reductions, as well as the cash
 build up factor and the increase in the price for the remaining TICL layers.
- Mandates all costs contained in this filing are capped at 10 percent per policyholder; however, financing products such as a liquidity instrument or line of credit may not result in an overall premium increase exceeding three percent.
- Provides that insurers purchasing this reinsurance do so at a price no higher than would be paid in an "arms-length" transaction.
- Provides an insurer may make only one filing under this provision in any 12-month period.
- Prohibits "use and file" rate filings until December 31, 2010.

Public Adjusters

- Prohibits public adjusters, public adjuster apprentices and persons acting on behalf of public adjusters or apprentices from accepting referrals of business from any person with whom the public adjuster conducts business.
- Prohibits a public adjuster from compensating any person, except for another public adjuster, for the purpose of referring business to the public adjuster.
- Requires an applicant for a public adjuster apprentice license to pass a written examination prior to licensure and receive a specified designation.
- Limits the number of public adjuster apprentices that are maintained by public adjusting firms.
- Requires OPPAGA to review the claims practices and laws relating to public adjusters and submit a report to the Governor, President of the Senate, Speaker of the House of Representatives, the CFO, and the Insurance Commissioner by February 1, 2010.

Other Provisions

- Authorizes the Florida Hurricane Loss Projection Methodology Commission to study and issue a report on mitigation credits, discounts and deductibles.
- Provides that premium discounts resulting from the home grading scale (due in 2011 from the Office) will supersede the current mitigation discounts approved by the Office.
- Authorizes reinsurers to issue coverage directly to a self-insuring public housing authority.
- Allows an insurer to repair damaged property in compliance with its policy.
- Allows insurance agents to explain the applicability of Florida Insurance Guaranty Association to consumers.
- Repeals the statute that prevents Office attorneys from asserting attorney-client privilege or work-product confidentiality on certain communications with other Office personnel.
- Changes recoupment by insurers for Citizens assessments, eliminating the need to receive
 prior OIR approval before recouping costs from policyholders. Instead, the Office would
 review the final accounting report of the recoupment after it has been completed.

For complete and detailed summary of the 2009 legislation, visit 2009 OIR Legislative Summary.

Life & Health Insurance Reform - 2009

The 2009 Florida Legislature enacted other pieces of legislation, directly related to life and health insurance issues that will benefit Florida's consumers and enhance the insurance market:

HB 0185: Access to Health Care

- Adds a representative from the dental community to the Florida Healthy Kids Corporation board of directors. The member will be appointed by the Governor from three candidates who are nominated by the Florida Dental Association.
- Creates two new provider contract prohibitions for prepaid limited health service organization (PLHSO) contracts entered into on or after July 1, 2009:
 - Contracts between a PLHSO and a provider of limited health services may not contain provisions that prohibit or restrict the provider from contracting with other PLHSOs.

- Prohibits PLHSOs from requiring providers to accept the terms of other health care practitioner contracts with the PLHSO, as a condition of contract continuation or renewal.
- Authorizes health care practitioners to meet their service obligations over the biennial licensure period, rather than annually, in order to be eligible for the benefits available to health care providers who volunteer their services under the Access to Health Care Act.
- Allows practitioners who volunteer 160 hours of service over two years and provide the
 necessary documentation to the Department of Health are eligible for a waiver of their
 biennial licensure renewal fee and credit for up to 25 percent of their continuing education
 credits.
- Requires retired health care practitioners must volunteer 800 hours over the biennium.

HB 0675: Medicare Supplement Policies

- Requires insurers that provide Medicare supplement policies (Medigap) to issue such policies on a guaranteed-issue basis to persons in Florida who meet the following criteria:
 - People under 65 years of age and eligible for Medicare due to a disability determination or diagnosis of end-stage renal disease.
 - Qualified Medicare beneficiaries must be enrolled in Medicare Part B and must purchase Medigap coverage within six months after initial Medicare eligibility or within two months following termination of coverage under a group health insurance policy.
- Allows Medigap insurers that already offer coverage to Medicare beneficiaries under the age of 65 a process to make a one-time rate schedule change without activating the five-year lockout period required in Section 627.410(6)(e)2., Florida Statutes.
- Allows insurers to address concerns in the premium relativities between the premium class, which includes the under age 65 and the balance of the block, by redefining the age bands of the premium classes.
- Allows an insurer to address problems in the premium relativities between the premium class, which includes the under age 65 individual, and the balance of the block, in the first rate filing in 2012, thus allowing a company to consider the experience data for the premium class, including the under age 65 individuals, on a much more credible basis than the current rules authorize.

SB 1122: Health Insurance/Payment of Benefits/Claims Forms

- Requires insurers to make payments directly to any provider not under contract with the insurer if the insured makes a written assignment of benefits. Under current law, direct payment by an insurer is only required for emergency services and care.
- Provides that the Office of Program Policy Analysis and Government Accountability is to complete a report to the President of the Senate and the Speaker of the House by March 1, 2012, and if that report finds that the act has caused a net loss in physicians in the preferred provider plan network of the state group health plan, the provisions of the act will be repealed.

For complete and detailed summary of the 2009 legislation, visit 2009 OIR Legislative Summary.

Technology Initiatives

Oracle 10G upgrade

In November 2009, the Department of Financial Services/Division of Information Services (DFS/DIS), the Office's internal technology support resource, deployed a significant upgrade of a nearly 10-

year old relational database management system called Oracle 8i (launched by Oracle in 1999) to Oracle 10g (launched by Oracle in 2007).

This upgrade affected the majority of the Office's systems. Over a three-month period, all systems' technical code was frozen and only well documented emergency deployments were executed. Once the upgrade from Oracle 8i to 10g was in effect, the Office's technology and business unit staff tested the impacted systems to ensure they were operating properly.

QUASRng Goes Live for Insurance Company Filings in April 2009 (1st Quarter Reporting)

In 2008, the Office launched the newest revision of the Quarterly and Supplemental Reporting System (QUASR) -- the Quarterly and Supplemental Reporting System Next Generation (QUASRng). First established in 1996, the original purpose of QUASR was to help the Office monitor the state moratorium prohibiting insurers from cancelling or non-renewing personal and commercial residential policies subsequent to Hurricane Andrew in 1992.

Since its inception, QUASRng has been instrumental in assisting the Office in analyzing the Florida insurance marketplace by providing market share data from companies writing personal and commercial residential policies and in assisting the Office in monitoring the influence of the residual market.

To facilitate a smooth transition from QUASR to QUASRng, training sessions were scheduled to educate the users on the new system. There are approximately 600 required insurance company filers for QUASRng. In April 2009, companies began to submit filings to QUASRng for the first quarterly reporting.

Quarterly and Supplemental Reporting System Next Generation

The Office launched a new public QUASRng Web site (http://www.floir.com/PCResPolicyData.aspx) that includes prepared reports by Policies in Force, Structure Exposure, Premiums Written, Non-renewed Policies, Canceled Policies and New Policies Written. A comprehensive database is also available to the public to directly query QUASRng statistical data for Florida's personal and commercial residential marketplace.

Disaster Recovery Testing for QUASRng and Data Collection Modules

In 2009, the Office conducted disaster recovery testing on two new systems it recently implemented to prepare for recovery or continuation of the technology infrastructure critical to business operations after a system failure related to a natural or man-made disaster. The DFS/DIS and external technical contractors were partners in this initiative. The systems tested included: QUASRng (the aforementioned system) and the Data Collection and Analysis Modules (DCAM) system, which is housed within the Office's I-Portal (an Internet based access point for companies to electronically submit required filings). DCAM administers both ad hoc and standardized data collection events including, but not limited to, informational documents, surveys, questionnaires and numeric data. Both systems are now postured for recovery should the event arise.

Portable Document Format (PDF) Solutions Project

The Office determined it was necessary to upgrade its document imaging process within the Electronic Document Management System (EDMS) to a more universal product. Established in 2002, EDMS was designed to transition the Office to a "paperless" work environment by allowing insurance companies to efficiently complete form and rate filings electronically. EDMS captures company filings and provides a workflow process for business unit staff involved in form and rate reviews.

The Portable Document Format (PDF) Solutions Project replaced the Tagged Image File Format (TIFF) of stamping cover letters, final approved forms, withdrawal letters, etc. within EDMS. Stamping is the electronic equivalent of the ink pad stamp (e.g., the received on date - month/date/year). Prior to implementation of the PDF Solutions Project, the business units were accepting electronic documents from insurance companies in many formats (HTM, HTML, PDF, TXT,

DOC, XLS, TIF, TIFF, and RTF). Now the only documents an insurance company can upload to fulfill filing requirements are: PDF, DOC, XLS, TXT and RTF.

The project required the Office to purchase two new servers that are dedicated to this effort, which will reduce maintenance time and costs. Newly developed tools give administrators the ability to monitor application and server activity, make configuration setting changes quickly and manage conversion (accepting documents that are not filed in the normal size - 8.5 x 11 and converting them to the standard format), stamping and general document and filing requests. It also generates record and filing requests more quickly reducing the hours required to retrieve and prepare documents for customers.

Systems Overview

The Market Research and Technology Business Unit developed its first Systems Overview, which outlines critical Office technology systems that reside on the DFS/DIS infrastructure. Until its completion, the DFS/DIS only maintained a brief spreadsheet of systems that was regularly circulated to the Office to review and update. In an effort to enhance this spreadsheet, the Office created the Systems Overview to provide additional details about the systems (e.g., brief summary, implementation date, statutory reference, appropriation, reporting entities, forms, etc.). It serves as an historical resource and a living document for the Office and the DFS/DIS.

Market Research/Data Collection Procedures Manual

The Market Research Business Unit (MRU) created its first-ever comprehensive procedures manual in 2009. Previously, the MRU lacked extensive written procedures governing the unit's data collections and business processes. The unit now boasts a multi-layered document outlining, in detail, each data collection, business unit contacts, substantive summaries, statutory requirements, promulgated forms, timelines and staff responsibilities.

Florida's National Leadership Role

Florida serves on national policy-setting boards, councils and work groups via the National Association of Insurance Commissioners and the National Conference of Insurance Legislators.

The National Association of Insurance Commissioners (NAIC)

The National Association of Insurance Commissioners (NAIC) is the organization of insurance regulators from the 50 states, the District of Columbia and the five U.S. territories. The NAIC provides a forum for the development of uniform insurance regulatory policy, when uniformity is appropriate.

State insurance regulators created the NAIC in 1871 to address the need to coordinate regulation of multi-state insurers. The first major step in that process was the development of uniform financial reporting by insurance companies.

Since then, new legislative concepts, new levels of expertise in data collection and delivery, and a commitment to even greater technological capability have moved the NAIC forward into its role as a multidimensional, regulatory support organization.

With offices in Kansas City, Missouri, New York and Washington, D.C., the NAIC staff provides invaluable support and information to insurance regulators, companies and consumers.

The mission of the NAIC is to assist state insurance regulators, individually and collectively, in serving the public interest and achieving insurance regulatory goals in a responsive, efficient and cost effective manner, consistent with the wishes of its members.

Florida and the NAIC

Florida has exercised leadership within the NAIC by serving as Chair or Vice Chair of significant standing committees and continues to be actively involved in several key committees of the NAIC.

At the Winter National Meeting in December 2008, Commissioner McCarty was elected by his peers to become the NAIC's secretary-treasurer for 2009.

Chair

Audit Committee Consumer Participation Board of Trustees Senior Issues (B) Task Force

Member

Executive Committee - NAIC Secretary/Treasurer

Southeastern Zone

Military Sales (EX) Working Group

SVO Initiatives (EX) Working Group

Climate Change and Global Warming (EX) Task Force

Government Relations Leadership Council

International Insurance Relations (EX) Leadership Group

Producer Licensing (EX) Task Force

Speed to Market (EX) Task Force

Solvency Modernization (EX) Task Force

Internal Administration (EX1) Subcommittee

Life Insurance and Annuities (A) Committee

Suitability of Annuity Sales (A) Working Group

Health Insurance and Managed Care (B) Committee

ERISA (B) Subgroup

Regulatory Framework (B) Task Force

Property and Casualty Insurance (C) Committee

Casualty Actuarial and Statistical (C) Task Force

Surplus Lines (C) Task Force

Workers' Compensation (C) Task Force

Antifraud (D) Task Force

Financial Condition (E) Committee

Accounting Practices and Procedures (E) Task Force

Blanks (E) Working Group

Capital Adequacy (E) Task Force

Examination Oversight (E) Task Force

Financial Analysis (E) Working Group

Financial Condition (E) Committee

Receivership and Insolvency (E) Task Force

Reinsurance (E) Task Force

Valuation of Securities (E) Task Force

Financial Regulation Standards and Accreditation (F) Committee

Life and Health Actuarial Task Force

NAIC/Consumer Liaison Committee

Accident and Health Working Group

National Conference of Insurance Legislators (NCOIL)

The National Conference of Insurance Legislators (NCOIL) is an organization of state legislators whose main area of public policy concern is insurance legislation and regulation. Many legislators active in NCOIL either chair or are members of the committees responsible for insurance legislation in their respective state houses across the country.

NCOIL's primary goals are to:

- Educate state legislators on current and perennial insurance issues;
- Help state legislators from different states interface effectively with each other;
- Improve the quality of insurance regulation;
- Assert the prerogative of legislators in making state policy when it comes to insurance; and
- Speak on Congressional initiatives that attempt to encroach upon state primacy in overseeing insurance.

Florida and NCOIL

Office staff participates in and attends NCOIL committee meetings, special subcommittee meetings, roundtable discussions, and general sessions. Due to budgetary constraints, the Office limits its participation in NCOIL activities.

Business Units of the Office of Insurance Regulation

All business units and functions within the Office of Insurance Regulation are divided into one of two program areas also known as budget entities: Executive Direction and Support and Compliance and Enforcement.

Executive Direction and Support provides overall direction in carrying out the Office's statutory and administrative responsibilities. Executive Direction and Support includes the Commissioner's Office of the General Counsel/Legal Services and the Office of the Inspector General.

The remaining areas of the Office fall under the Compliance and Enforcement program area. This service protects the public through regulatory oversight of company solvency, policy forms and rates and market investigations performance.

Office of the Commissioner

Commissioner of Insurance Regulation

The Commissioner of Florida's Office of Insurance Regulation provides the Office's policy and executive leadership. The Commissioner is the agency head for purposes of final agency action for all areas within the regulatory authority delegated to the Office in Florida Statutes.

The Commissioner serves as a member of the NAIC. Participation at the NAIC affords the Office the opportunity to take part in resolving major insurance issues and contribute to the development of national policies.

Office of Chief Economist

Reporting directly to the Commissioner, the Office of Chief Economist is charged with the responsibility to research the economic impact associated with emerging regulatory issues, to produce the annual Workers' Compensation and Medical Malpractice Market Reports, and to provide the Office with the ability to produce complex data-driven analyses of the Florida insurance markets.

Office of Inspector General

The Office of Inspector General is the central point within the Office for coordination of and responsibility for activities that promote accountability, integrity, effectiveness, efficiency and cost-effectiveness of the Office's operations and administration. This is accomplished by:

- Conducting internal audits, investigations, performance measure assessments, rule reviews, management reviews and other accountability activities, in accordance with professional standards and applicable federal and state laws and rules.
- Providing business and technical consultation services to Office management.
- Ensuring effective coordination and cooperation between the Office and the Auditor General, other external auditors and governmental bodies.

Office of General Counsel and Legal Services

The Office of General Counsel and Legal Services provides legal counsel to the Commissioner of Insurance Regulation, represents the Office in judicial, administrative and rule-making proceedings, provides legal assistance, coordination and oversight to the Market Investigations Business Unit.

The Legal Services Unit is organized into two principal legal sections:

Regulatory Actions Section

- Provides legal counsel to the Commissioner and staff on all matters related to the regulation of insurers.
- Responds to requests for legal opinions from inside and outside the Office.
- Advises the Commissioner and Office staff on a daily basis on all legal matters.
- Assists in the development and analysis of new legislation and rules.
- Assists Office staff in the preparation of complex contracts and agreements concerning financial and market conduct examinations of insurers.
- Reviews and provides analysis of the legal sufficiency of admissions applications and other company documents.
- Provides assistance to the Legislative Affairs Office in the development of and interpretation of proposed legislation.

Litigation Section

- Handles all litigation, including judicial proceedings, in state and federal courts, administrative proceedings before the Division of Administrative Hearings, and appeals before the Florida Supreme Court and District Courts of this State as well as cases from the Subscriber Assistance Panel (HMO appeals) referred to the Office by the Agency for Health Care Administration.
- Responds to public information requests and handles related litigation, including injunction hearings on alleged trade secret documents.
- Provides advice and litigation support in personnel matters and for challenges to Office rules.
- Provides advice as requested regarding the Office's review of insurers' annual rate filings required by the Insurance Code, including assistance with public rate hearings and defending Office actions regarding those filings if challenged.

Market Investigations

Market Investigations is the enforcement and compliance unit for the Office. It monitors the activities of authorized Life and Health and Property and Casualty insurers within the Florida insurance marketplace to assure proper compliance with the Florida Insurance Code. Market Investigations also investigates and initiates regulatory enforcement actions against unauthorized entities that illegally transact insurance business in Florida or with Florida consumers.

When adverse business practices are identified relative to specific companies, markets or insurance products, companies are reviewed for compliance through a multitude of possible regulatory responses. Responses could include contacting the insurers for a response to the identified issue, desk investigations or on-site field examinations.

Over the last few years, Market Investigations has incorporated a targeted approach to market conduct reviews. Industry problems are identified through market analysis by trending patterns and practices of consumer complaints, financial data and other data available through market and environmental sources.

Targeted industry compliance reviews may also be conducted as a result of legislative changes to the Florida Insurance Code to determine if insurers are complying with those changes. These regulatory responses enable Market Investigations to work with the company to efficiently resolve any problems identified in the review.

The Market Investigations unit participates with other states in NAIC multi-state reviews. Multi-state reviews allow regulators to work together to resolve similar problems and address issues through uniformity and collaborative actions to the benefit of consumers in numerous states.

Business Unit Organization

Market Investigations is organized into the following sections:

- Property and Casualty
- Life and Health/Managed Care
- Special Investigations Unit

The fundamental charge of these sections is to assure compliance with governing statutes and rules and to monitor how the industry interacts with the citizens of Florida. Market Investigations has the authority to conduct investigations and examinations of insurers and to assess administrative penalties, direct corrective action and restitution, and mandate conduct that protects the insurance consumer from unlawful or harmful business practices. Special Investigations Unit activities include investigations of unauthorized insurers.

Market Analysis

The primary responsibility of this section is to analyze current and historical market and financial data and trends to determine if any anomalies exist that may indicate an unlawful or harmful business practice or pattern exists.

Unit Stats

In 2009, the unit closed 91 examinations and 1095 investigations. Life and Health examinations included compliance reviews of health data reporting; findings included violations by insurers of the statutes and rules established pursuant to Florida's Freedom to Travel Act. Property and Casualty examinations included reviews of consumer complaint handling; findings included claims and underwriting violations.

Investigations included reviews of companies not timely filing data reports with the Office and unauthorized insurance activities.

Pursuant to Section 624.315(c), Florida Statutes, specific findings as to Market Investigations' examination and enforcement efforts can be found at http://www.floir.com/market_conduct/is_market_conduct_index.aspx.

Office of the Chief of Staff

Chief of Staff

The Office of Chief of Staff is the senior executive management unit of the Office of Insurance Regulation. The Chief of Staff provides leadership, administrative direction and policy advice to the units within the Office; manages the fiscal resources and personnel to maximize the delivery of services and technical assistance; and advises the Commissioner, Governor, Cabinet and Legislature on policies relating to the regulation of insurance.

The Office of Chief of Staff is responsible for the coordination and completion of a series of required executive actions, including:

- Submitting the Office's annual legislative budget requests;
- Serving as the chair of the Technology Steering Committee, which conducts biweekly meetings to identify, prioritize and oversee system technology plans and projects;
- Coordinating and approving Office personnel actions;
- Serving as the agency's safety coordinator;
- Serving as the agency's disaster coordinator;
- Serving as the agency's personnel and purchasing liaison contact for matters involving the Department of Financial Services; and
- Coordinating informational memoranda releases.

The Chief of Staff directly supervises the Communications Office, Government Relations Office, the Deputy Chief of Staff, NAIC activities and the budget and contracts and personnel managers of the Office.

Communications Office

The Communications Office represents the Office to the news media of Florida, the nation and the world. The Communications Office serves as the primary contact with news media, and the significant responsibilities include:

- Researching, writing, editing and distributing Office press releases;
- Coordinating interviews with news media, the commissioner and senior management;
- Responding to public or media requests for information;
- Continuously updating the Office's Web site content; and
- Coordinating internal communications to assure the media and interested parties
 have access to the most current information and expertise available to better
 understand complex insurance regulatory issues and actions.

Government Affairs Office

The Government Affairs Office consists of a Cabinet Affairs Office and Legislative Affairs Office and is responsible for the development, coordination, and communication of legislative priorities and rulemaking.

The Legislative and Cabinet Affairs Offices are responsible for establishing and maintaining contacts on legislative matters within the Executive Office of the Governor, the Florida Legislature, and other local, state, and federal entities. Among its responsibilities:

- Response and communication to legislative members and staff matters affecting policy and administration of Office insurance programs and activities.
- General oversight of legislative activities involving Office business units.
- Administration of pre-legislative activity that includes:
 - o Coordination of interim meetings with legislators;
 - Coordination of interim legislative projects;
 - o Gathering, where appropriate, input from industry representatives and other interested parties related to potential legislative initiatives;
 - o Coordination of drafts for proposed bills and bill amendments;
 - o Solicitation of legislative sponsorship for regulatory initiatives; and
 - Providing briefing materials for Financial Services Commission/Legislative Directors of interested or affected executive and Cabinet agencies.
- Representation of the Office during Legislative Session that includes:
 - Meeting with and providing information to legislators on matters that affect the regulation of the insurance industry.
 - Managing legislative calendars and required committee appearances.
 - Monitoring and prioritizing of legislation affecting the Office.
 - o Coordinating bill analyses provided to legislative members and staff.
 - o Appearing before legislative committees, as required.
 - o Coordinating responses to legislative information requests.
- Coordination of post-session activities that include:
 - Publication/distribution of post-session legislative summaries and reports.
 - o Implementation of policies, procedures and programs that assure the accurate and timely implementation of legislation.
 - Management of Office responses to constituent requests from legislative offices and committee staff.
 - Management of the Office's internal program to assure timely implementation of legislative mandates; to assure appropriate rules are developed and implemented; and ensure that the impact of new legislation

is communicated effectively within the Office and its regulated entities.

The primary role of the Cabinet Affairs Office is to facilitate communication and respond to matters affecting Office oversight by the Financial Services Commission. The Cabinet Liaison works with and is an active part of the Governmental Relations Office. Unique responsibility assigned to Cabinet Affairs includes:

- Interaction with the Financial Services Commission -- providing information regarding proposed rules, board recommendations, legislation and other matters affecting the Office.
- Coordination and presentation to Cabinet Aide briefings on matters affecting the Office.
- Coordination of appointments and recommendations for boards and commissions.

Deputy Chief of Staff

The Deputy Chief of Staff directly supervises and provides direction and support to the business development, market research and technology units. The Deputy Chief of Staff supports the Chief of Staff with personnel and budgetary matters, and directly supervises the Cabinet Affairs liaison.

Business Development/Company Admissions

The Company Admissions Unit is responsible for the receipt and initial review of all company applications for the sale of insurance and insurance-related products regulated by the Office, including applications for material changes in ownership and issues letters of approval, eligibility, registration, licenses and certificates of authority accordingly. The section also coordinates background and fingerprint investigations of the Officers and Directors of the companies seeking authority to operate in Florida's insurance market.

Unit Stats

In 2009, the Office received a total of 443 insurance company and related entity applications and during the same time period, processed 451 in an average of 45 days. These applications were approved, denied, withdrawn or deemed incomplete. The applications section also completed 967 investigations of Officers and Directors in an average of 77 days.

In 2009, the Office approved 147 new insurance companies and insurance related companies for operation in Florida. These included, but were not limited to, property and casualty insurers, title insurers, life and health insurers and premium finance companies.

Market Research & Technology Unit

The Market Research & Technology Unit serves as the data clearinghouse for the collection and dissemination of public insurance industry data. This unit is comprised of two areas that support the OIR in the oversight and development of Florida's insurance markets.

The primary purpose of the Market Research Unit is to ensure efficiency and transparency in the collection and validation of data that is collected from regulated entities. This section provides the data to satisfy public record requests, legislatively mandated reports and internal business unit requests.

The Technology Unit's primary role is to support OIR in the day-to-day maintenance and development of computer applications. This unit works very closely with technical staff augmentation vendors and with the Department of Financial Services/Division of Information Systems to meet the needs of internal and external users by ensuring that systems are functioning properly.

Office of Deputy Commissioner, Property and Casualty Insurers

The Deputy Commissioner of Property and Casualty Insurers provides direction and support for the business units regulating statutory compliance and monitoring of property and casualty industry markets. In addition, the Deputy Commissioner handles residual market issues including Citizens Property Insurance Corporation, Florida Hurricane Catastrophe Fund assessments, certain data calls, boards and committees.

The Deputy Commissioner for Property and Casualty Insurance provides leadership, administrative direction, and advises the Commissioner and the Legislature upon request on policies relating to the regulation of insurance.

Business Units

The Deputy Commissioner directly supervises the Property and Casualty Product Review and Property and Casualty Financial Oversight business units.

Business Unit Directors

Oversee the daily regulatory activity of the unit and manage the personnel and budget assigned to the unit. The Director is also charged with the responsibility to manage the implementation of legislation, and to represent the Office in local, state, and national forums.

Property and Casualty Product Review

Property and Casualty Product Review is responsible for the review and approval of policy forms, policy rates, policy rules and underwriting guidelines for property and casualty insurance products marketed in this state.

The unit must comply with specific statutory timelines for the review of each type of filing received. The statutory timelines range from 15 days for certain types of recoupment filings to 90 days for certain types of rate filings.

Property and Casualty Product Review is organized into two principal sections:

Rates Section

- Responsible for conducting a timely review of each rate or rule filing submitted to
 ensure filings comply with actuarial standards and with standards specified in law
 and rule; and,
- Responsible for the oversight and compliance requirements for the reporting of excess profits of private passenger automobile and workers' compensation insurance.

Forms Section

• Responsible for conducting a timely review of each form filing submitted to ensure filings comply with the requirements specified in law and rule.

Unit Stats

In 2009, the Unit processed a total of 10,191 rate and form filings.

Property and Casualty Financial Oversight

Property and Casualty Financial Oversight is responsible for monitoring the financial condition of property and casualty, title insurers and self-insurance funds through the review of applications, ongoing financial analysis, periodic financial examinations and appropriate regulatory action.

The unit is also responsible for the review of material changes of ownership of insurers domiciled in Florida. The unit conducts actuarial reviews to assure companies maintain adequate reserves and performs field examinations and analyses of financial statements and reports. The unit conducts desk reviews, on-site financial examinations and targeted reviews in the event there are changes or potential changes to a company's financial condition.

As part of the Office's involvement with the National Association of Insurance Commissioners, the financial surveillance areas participate in the Financial Regulation Standards and Accreditation Program. The objective of the accreditation program is to provide consistent solvency regulation of multi-state insurance companies with an emphasis on developing minimum solvency law and regulation standards, effective and efficient financial analysis and examination processes, and appropriate organizational and personnel practices.

Property and Casualty Financial Oversight is organized into four principal sections:

Applications Section

• Reviews applications for material changes in ownership of insurers as well as applications for new insurers requesting to conduct or expand business in Florida.

Examinations Section

 Responsible for periodic on-site financial examinations, including NAIC coordinated, multi-state exams of larger entities.

Analysis Section

 Responsible for the receipt and review of financial statements, submitted by insurers at least four times per year, holding company registration statements, and other requested documents related to the financial solvency of a regulated insurer.

Unit Stats

In 2009, the Unit completed 70 financial examinations and 4,506 financial statement reviews and analyses. As of December 31, 2009, there were 1,455 licensed or otherwise regulated Property and Casualty entities.

Office of Deputy Commissioner, Life and Health Insurers/Specialty Insurers
The Deputy Commissioner of Insurance Regulation of Life and Health Insurers provides direction
and support for the business units regulating statutory compliance and monitoring of life and health
industry markets.

The Deputy Commissioner for Life and Health Insurers provides leadership, administrative direction, and policy advice to the regulatory business units; manages fiscal resources and personnel; and advises the Commissioner and the Legislature on policies relating to the regulation of insurance.

Business Units

The Deputy Commissioner directly supervises the Life and Health Product Review, Life and Health Financial Oversight and Specialty Product Administration business units.

Business Unit Directors

Oversee the daily regulatory activity of the unit and manages the personnel and budget matters affecting the unit. The Directors are also charged with the responsibility to manage the development and implementation of legislation, and to represent the Office, the Commissioner or the Deputy in local, state, and national forums.

Life and Health Product Review

Life and Health Product Review is responsible for the review and approval of policy form and rate filings received from life and health insurance companies, health maintenance organizations, discount medical plans, and related entities and products.

Health insurance includes, but is not limited to, indemnity and preferred provider organization major medical policies, managed care policies, Medicare Supplement policies, long-term care policies, limited benefit, disability income and catastrophic illness indemnity insurance. Health Maintenance Organizations, Prepaid Health Clinics, Continuing Care Retirement Community plans, Health Flex plans, Prepaid Limited Health plans, and

Discount Medical Plan filings are included in the health category. The unit is also responsible for the actuarial review of rates for all products except large group (51 or more) and out-of-state group major medical insurance, to ensure premiums are reasonable in relation to benefits as required by law.

Life insurance includes: term life, whole life, universal life, variable life and variable annuities. Credit life, credit disability and viatical filings are also included in the life category.

The business unit received policy and rate filings from 855 carriers licensed to sell life and health products, including companies that are active in the Florida small group market.

Life and Health Product Review is organized into two principal sections:

Rates Section

- Performs actuarial reviews of rate filings to ensure compliance; and
- Makes actuarial recommendations regarding approval or disapproval of each rate filing submitted.

Forms Section

 Responsible for enforcing compliance with statutes and rules governing insurance policy contract forms, applications, endorsements or other forms associated life and health insurance products.

Unit Stats

In 2009, the Unit reviewed 8,304 rate and form filings.

Life and Health Financial Oversight

Life and Health Financial Oversight monitors the financial solvency of life and health insurers and managed care health entities licensed to do business in the State of Florida.

The unit is responsible for the review and approval of material changes of ownership of insurers or managed care health entities domiciled in Florida. The unit also administers the admissions process for new life and health entities as well as those proposing to expand into additional lines of business.

Entities subject to the unit's regulatory oversight include Life and Health insurers, fraternal benefit societies, health maintenance organizations, pre-paid limited health service organizations, pre-paid health clinics, multiple employer welfare arrangements, fiscal intermediary service organizations, discount medical plan organizations, as well as Healthflex entities that are either licensed, authorized or otherwise approved to operate in the State of Florida.

The unit conducts actuarial reviews to ensure companies maintain adequate reserves and performs field examinations and analyses of financial statements and reports. The unit conducts desk reviews, on-site financial examinations and targeted reviews in the event there are changes or potential changes to a company's financial condition.

As part of the Office's involvement with the NAIC, the financial surveillance areas participate in the Financial Regulation Standards and Accreditation Program. The objective of the accreditation program is to provide consistent solvency regulation of multi-state insurance companies with an emphasis on developing solvency laws and regulatory standards, effective and efficient financial analysis and examination processes, and appropriate organizational and personnel practices.

Life and Health Financial Oversight is organized into four principal sections:

Life and Health Insurer Financial Analysis Section

- Responsible for monitoring the financial condition of all authorized life and health insurers and fraternal benefit societies;
- Performs financial monitoring via the review of periodically filed financial statements to ensure continued compliance with applicable financial statutes and rules as well as to identify signs of financial deterioration;
- Responsible for reviewing applications for new domestic insurer certificates of authority, foreign insurer certificates of authority, requests to add lines-ofbusiness, and reorganization, merger and acquisition filings.

Managed Care Financial Analysis Section

- Responsible for monitoring the financial condition of all health maintenance organizations, pre-paid limited health service organizations, pre-paid health clinics, multiple employer welfare arrangements, fiscal intermediary service organizations as well as Healthflex entities;
- Performs financial monitoring via the review of periodically filed financial statements to ensure continued compliance with all applicable financial statutes and rules as well as to identify signs of deteriorating financial condition; and
- Responsible for reviewing applications for new domestic entities, reorganizations, mergers and acquisitions.

Actuarial Analysis Section

- Responsible for assisting the analysis and examination units on actuarial related items for all life and health insurers, health maintenance organizations, pre-paid limited health service organizations, pre-paid health clinics, multiple employer welfare arrangements, as well as Healthflex entities;
- Conducts actuarial analysis and examinations both at the Office and on-site at the offices of the regulated entity; and
- Participates with the review of actuarial related items regarding applications for new domestic entities.

Examination Section

Responsible for periodic on-site financial examinations.

Unit Stats

In 2009, the Unit completed 14 financial examinations and 2,764 financial statement reviews and analyses. As of December 31, 2009, there were 850 licensed or otherwise regulated Life and Health entities.

Specialty Product Administration

Specialty Product Administration provides regulatory oversight of, and is responsible for, a variety of insurance-related industries, including insurance administrators, continuing care retirement communities, motor vehicle service agreement companies, home warranty associations, service warranty associations, service warranty manufacturers, premium finance companies, donor annuities, legal expense insurance corporations, viatical settlement providers, and life expectancy providers.

The primary responsibilities of the unit are to license, examine, and monitor the solvency and market conduct of regulated entities and to protect policyholders from insolvency risks and unethical business practices.

The unit reviews the financial statement filings of the specified specialty insurers licensed to operate in Florida. The unit conducts periodic on-site examinations to verify the quality of assets, adequacy of stated liabilities, general operating results, and market conduct of the regulated entity.

Specialty Product Administration is organized into four principal sections:

Continuing Care Retirement Communities (CCRCs) and Donor Annuities Section

- Reviews CCRC applications for certificates of authority and acquisition;
- Regulates authorized CCRCs for statutory compliance and monitors solvency;
- Reviews Donor Annuity applications for registration;
- Regulates Donor Annuity entities for statutory compliance; and
- Investigates unauthorized entities.

Viatical Settlement Section

- Regulates Viatical Settlement Providers and Life Expectancy Providers;
- Reviews Viatical Settlement Provider applications for licensure and acquisition;
- Reviews Life Expectancy Providers applications for registration;
- Regulates Viatical Settlement Provider and Life Expectancy Providers for statutory compliance;
- Participates in pre-licensing examinations of applicants;
- Participates in field and target examinations of licensees; and
- Investigates unauthorized entities.

Warranties and Financial Services Section

- Reviews applications for licensure, certificates of authority and acquisition;
- Examines for statutory compliance; and,
- Regulates and monitors company solvency for the following license types:

Insurance Administrators;

Premium Finance Companies;

Motor Vehicle Service Agreement Companies;

Service Warranty Associations;

Service Warranty Manufacturers;

Home Warranty Associations; and

Legal Expense Insurance Corporations.

Field Examination Section

- Performs on-site financial and market conduct examinations of companies regulated by the unit - the section performed 133 examinations in 2009; and
- Performs target examinations and investigations, on an as-needed basis.

Unit Stats

In 2009, the Unit conducted 133 on-site field examinations and 2,497 in-house financial statement reviews and analyses. As of December 31, 2009, there were 1,551 licensed or otherwise regulated Specialty entities.

Insuring Entities Created By Statute

Citizens Property Insurance Corporation (Citizens)

Statutory Reference: Section 627.351(6), Florida Statutes

https://www.citizensfla.com/index.cfm

Board of Governors: Section 627.351(c)4.a., Florida Statutes

Florida Automobile Joint Underwriting Association (FAJUA)

Statutory Reference: Sections 627.311(3) and 627.351(1), Florida Statutes

https://www.aipso.com/fl

Board Members: Section 627.311(3)(e), Florida Statutes

Florida Workers' Compensation Joint Underwriting Association (FWCJUA)

Statutory Reference: Section 627.311(5), Florida Statutes

http://www.fwcjua.com

Board of Governors: Section 627.311(5)(b), Florida Statutes

Florida Medical Malpractice Joint Underwriting Association (FMMJUA)

Statutory Reference: Section 627.351(4), Florida Statutes https://www.prod.fmmjua.com/fmmjua/index.jsp

Board of Directors: Section 627.351(4)(c), Florida Statutes

Florida Surplus Lines Service Office (FSLSO)

Statutory Reference: Section 626.921, Florida Statutes

http://www.fslso.com

Board of Governors: Section 626.921(4), Florida Statutes

Florida Birth-Related Neurological Injury Compensation Association (NICA)

Statutory Reference: Sections 766.301-766.316, Florida Statutes

http://www.nica.com/

Board of Directors: Section 766.315, Florida Statutes

Florida Patients' Compensation Fund (FPCF)

Statutory Reference: Section 766.105, Florida Statutes

(No Website Available)

Board of Directors: Section 766.105(3)(b), Florida Statutes

Florida Comprehensive Health Association (FCHA)

Statutory Reference: Section 627.648, Florida Statutes

(No Website Available)

Board of Directors: Section 627.64872(3), Florida Statutes

Health Maintenance Organization Consumer Assistance Plan (HMO CAP)

Statutory Reference: Sections 631.811-631.828, Florida Statutes

(No Website Available)

Board of Directors: Section 631.816, Florida Statutes

An Analysis of the Impact of the Insurance Industry on the Economy of the State in 2009

Pursuant to Sections 624.313(h), 624.313(j), and 624.315(g), Florida Statutes

The Florida insurance industry continues to be an important economic driver for the state's overall economy. According to data from the Bureau of Economic Analysis (BEA), in 2008 (the last year for which data are currently available) the insurance industry created \$19.9 billion of the state's \$744.1 billion gross domestic product (2 percent).

Moreover, the Florida insurance industry continues to be a significant driver to overall state employment. The BEA estimates that in 2008 the industry accounted for 181,757 jobs. For the same year, the BEA estimated the Florida aggregate labor force at 10.4 million jobs so that the insurance industry employment accounted for 1.7% of total state employment.

Additionally, for Fiscal Year 2008-2009 the Florida Department of Revenue collected \$667.4 million in insurance premium taxes.

Indirect Effects

In addition to the direct contribution of insurance companies to the economy, a well-functioning insurance industry has important secondary effects on the state's economic well being and development. Insurance, whether it is insurance purchased by employers for their businesses and employees, property insurance purchased by homeowners to protect their most important investment, or life and health insurance, the state's economic health is inextricably tied to its insurance market.

In the area of employer-purchased insurance, the legislative changes made to the Workers Compensation law in Florida in 2003 continued to stabilize and grow a robust market through 2009. As noted in the Office's 2009 Workers' Compensation Annual Report, rates continued to fall, reflecting cumulative declines exceeding 63% from 2003 to 2009.

Property insurance is always an area of interest and concern in the Florida marketplace because of the possibility of catastrophic hurricane losses. While there were no hurricane losses in 2009, other losses, notably sinkhole claims and reopened claims from prior hurricane events, continued to put some stress on insurers' profitability and in some cases reserves and surplus. These strains were offset somewhat by improvements in the reinsurance market, which saw a stabilizing of rates and somewhat enhanced capacity.

Programs to inspect, grade and mitigate homes funded by the Legislature in previous years were not available again in 2009 as a result of budget pressures resulting from the global financial turmoil. Similarly, matching funds programs designed to attract new writers could not be continued.

The absence of hurricane activity in 2009 resulted in an improved financial position for the Florida Hurricane Catastrophe Fund (FHCF). Retained premium and investment income, along with an easing of credit market conditions, allowed the Fund the ability to be able to fully fund its promised coverage should an event occur.

As well, owing to some degree to an increase in capacity in the global reinsurance market, not all of the coverage available above the FHCF's mandated exhaustion point through the Temporary Increase in Coverage program was purchased.

In 2009, the Office did not determine that an availability problem existed for any lines or kinds of insurance in Florida.



This section is a summary of the financial information and activities of companies authorized to transact insurance-related business in Florida.

The data contained herein do not include surplus lines carriers, Citizens Property Insurance Corporation, or risk retention groups.

FLORIDA PROPERTY AND CASUALTY INSURANCE CALENDAR YEAR EXPERIENCE pursuant to Section 627.915(2), FS Data Reporting Form: OIR-DO-308	Fire	Homeowners multiple peril	Commercial multiple peril (non-liability portion)	Commercial multiple peril (liability portion)	Medical malpractice
2009 Direct Premiums Written For All Writing Companies		\$6,002,667,034	\$1,032,373,297	\$443,679,354	\$387,775,793
The data below is attributed to companies exceeding .5% threshold (Direct Written Premi					
DIRECT PREMIUMS WRITTEN	\$859,880,129	, . , , ,	\$745,929,318	\$335,631,494	\$326,440,587
DIRECT PREMIUMS EARNED	\$702,044,756	\$4,971,640,913	\$639,877,984	\$301,711,263	\$331,698,637
DIRECT LOSSES PAID	\$84,087,325	\$1,704,053,183	\$182,510,854	\$139,646,856	\$195,188,032
LOSS RESERVES FOR ALL KNOWN CLAIMS - AT BEGINNING OF YEAR	\$19,289,140	\$474,125,713	\$147,313,707	\$259,402,045	\$587,679,329
LOSS RESERVES FOR ALL KNOWN CLAIMS - AT END OF YEAR	\$15,362,114	\$607,002,699	\$125,669,182	\$264,059,233	\$547,952,775
RESERVES FOR LOSSES INCURRED BUT NOT REPORTED (IBNR) - AT BEGINNING OF YEAR	\$36,671,947	\$580,787,857	\$184,344,542	\$288,869,074	\$330,066,435
RESERVES FOR LOSSES INCURRED BUT NOT REPORTED (IBNR) - AT END OF YEAR	\$48,229,164	\$620,790,503	\$180,810,786	\$274,726,237	\$273,944,660
DIRECT LOSSES INCURRED	\$91,717,516	\$1,876,932,816	\$157,332,573	\$130,161,205	\$99,339,702
RATIO DIRECT LOSSES INCURRED TO PREMIUMS EARNED	13.06%	37.75%	24.59%	43.14%	29.95%
ALLOCATED LOSS ADJUSTMENT EXPENSE - RESERVES AT BEGINNING OF YEAR	\$1,920,508	\$101,385,274	\$64,980,748	\$213,779,269	\$383,124,301
ALLOCATED LOSS ADJUSTMENT EXPENSE - RESERVES AT END OF YEAR	\$3,392,462	\$127,729,469	\$69,030,774	\$200,800,790	\$362,018,043
ALLOCATED LOSS ADJUSTMENT EXPENSE - PAID	\$2,841,655	\$114,373,821	\$21,664,899	\$48,750,304	\$85,064,911
ALLOCATED LOSS ADJUSTMENT EXPENSE - INCURRED	\$4,313,609	\$140,718,017	\$25,714,924	\$35,771,827	\$63,958,654
RATIO ALLOCATED LOSS ADJUSTMENT EXPENSE TO PREMIUMS EARNED	0.61%	2.83%	4.02%	11.86%	19.28%
UNALLOCATED LOSS ADJUSTED EXPENSE - RESERVES AT BEGINNING OF YEAR	\$2,186,860	\$106,127,020	\$675,875,843	\$91,706,713	\$17,590,322
UNALLOCATED LOSS ADJUSTED EXPENSE - RESERVES AT END OF YEAR	\$3,680,183	\$115,848,839	\$916,706,609	\$138,601,520	\$18,396,469
UNALLOCATED LOSS ADJUSTED EXPENSE - PAID	\$7,878,878	\$240,255,598	\$14,135,236	\$11,839,093	\$10,183,568
UNALLOCATED LOSS ADJUSTED EXPENSE - INCURRED	\$9,372,200	\$249,977,416	\$254,966,001	\$58,733,899	\$10,989,716
RATIO UNALLOCATED LOSS ADJUSTED EXPENSE TO PREMIUMS EARNED	1.33%	5.03%	39.85%	19.47%	3.31%
TOTAL LOSS ADJUSTMENT EXPENSE - INCURRED	\$13,685,811	\$390,695,434	\$280,680,925	\$94,505,728	\$74,948,370
RATIO TOTAL LOSS ADJUSTMENT EXPENSE TO PREMIUMS EARNED	1.95%	7.86%	43.86%	31.32%	22.60%
OTHER EXPENSE - OTHER ACQUISITION EXPENSE	\$27,514,758	\$396,529,139	\$36,672,366	\$17,157,423	\$3,513,258
OTHER EXPENSE - GENERAL EXPENSE	\$31,543,915	\$208,125,403	\$32,177,657	\$15,028,878	\$39,880,586
OTHER EXPENSE - COMMISSIONS AND BROKERAGE EXPENSES	\$76,989,991	\$652,711,382	\$97,011,989	\$46,189,643	\$29,948,401
OTHER EXPENSE - TAXES, LICENSES AND FEES	\$27,773,217	\$91,256,607	\$13,955,527	\$5,683,083	\$8,341,414
TOTAL OTHER EXPENSE	\$163,821,881	\$1,348,622,530	\$179,817,538	\$84,059,028	\$81,683,659
RATIO TOTAL OTHER EXPENSE TO PREMIUMS EARNED	23.33%	27.13%	28.10%	27.86%	24.63%
UNDERWRITING GAIN OR LOSS	\$432,819,548	\$1,355,390,135	\$22,046,948	(\$7,014,696)	\$75,726,907
RATIO TO UNDERWRITING GAIN OR LOSS PREMIUMS EARNED	61.65%	27.26%	3.45%	-2.32%	22.83%
POLICYHOLDER DIVIDEND	\$49,844	\$2,515,213	\$749,644	\$0	\$2,216,183
NET INVESTMENT GAIN OR LOSS AND OTHER INCOME GAIN OR LOSS	\$16,033,506	\$313,387,761	\$28,182,024	\$33,803,836	\$43,036,854
NET INCOME AFTER DIVIDENDS TO POLICYHOLDER BUT BEFORE FEDERAL INCOME TAX	\$448,803,211	\$1,666,262,684	\$49,479,326	\$26,789,140	\$116,547,579

FLORIDA PROPERTY AND CASUALTY INSURANCE CALENDAR YEAR EXPERIENCE pursuant to Section 627.915(2), FS Data Reporting Form: OIR-DO-308	Workers' compensation	Other liability	Directors' and Officers' Liability Only (a subset of Other Liability)	Products liability	Private passenger auto no- fault (personal injury)
2009 Direct Premiums Written For All Writing Companies	\$1,698,431,906	\$1,739,853,037	\$217,904,854	\$95,305,791	\$2,232,884,524
The data below is attributed to companies exceeding .5% threshold (Direct Written Premi					
DIRECT PREMIUMS WRITTEN	\$1,330,450,575	\$1,349,130,550	\$192,216,212	\$84,250,396	\$1,613,549,354
DIRECT PREMIUMS EARNED	\$1,262,351,672	\$1,024,273,208	\$189,674,548	\$76,530,822	\$1,506,312,182
DIRECT LOSSES PAID	\$772,202,666	\$442,763,074	\$65,273,886	\$33,510,008	\$1,183,774,329
LOSS RESERVES FOR ALL KNOWN CLAIMS - AT BEGINNING OF YEAR	\$1,272,102,263	\$818,137,743	\$92,370,091	\$72,808,033	\$336,091,992
LOSS RESERVES FOR ALL KNOWN CLAIMS - AT END OF YEAR	\$1,296,902,117	\$834,880,297	\$98,926,279	\$71,922,580	\$372,455,972
RESERVES FOR LOSSES INCURRED BUT NOT REPORTED (IBNR) - AT BEGINNING OF YEAR	\$2,370,066,820	\$1,421,513,550	\$271,462,109	\$123,791,123	\$327,733,923
RESERVES FOR LOSSES INCURRED BUT NOT REPORTED (IBNR) - AT END OF YEAR	\$2,268,642,272	\$1,401,245,372	\$270,766,690	\$119,344,796	\$316,100,893
DIRECT LOSSES INCURRED	\$695,577,969	\$439,237,448	\$71,134,655	\$28,178,228	\$1,208,505,278
RATIO DIRECT LOSSES INCURRED TO PREMIUMS EARNED	55.10%	42.88%	37.50%	36.82%	80.23%
ALLOCATED LOSS ADJUSTMENT EXPENSE - RESERVES AT BEGINNING OF YEAR	\$440,328,148	\$445,538,044	\$55,481,308	\$83,101,759	\$130,618,392
ALLOCATED LOSS ADJUSTMENT EXPENSE - RESERVES AT END OF YEAR	\$429,798,982	\$434,125,618	\$56,407,892	\$89,048,537	\$116,862,782
ALLOCATED LOSS ADJUSTMENT EXPENSE - PAID	\$125,615,371	\$100,104,701	\$18,416,785	\$27,774,140	\$64,207,151
ALLOCATED LOSS ADJUSTMENT EXPENSE - INCURRED	\$115,086,206	\$88,692,276	\$19,343,368	\$33,720,918	\$50,451,541
RATIO ALLOCATED LOSS ADJUSTMENT EXPENSE TO PREMIUMS EARNED	9.12%	8.66%	10.20%	44.06%	3.35%
UNALLOCATED LOSS ADJUSTED EXPENSE - RESERVES AT BEGINNING OF YEAR	\$110,755,005	\$69,841,466	\$6,920,092	\$12,629,950	\$84,183,352
UNALLOCATED LOSS ADJUSTED EXPENSE - RESERVES AT END OF YEAR	\$139,657,609	\$47,638,449	\$4,036,157	\$9,521,449	\$78,638,007
UNALLOCATED LOSS ADJUSTED EXPENSE - PAID	\$59,720,631	\$31,740,596	\$4,638,831	\$5,241,380	\$147,540,070
UNALLOCATED LOSS ADJUSTED EXPENSE - INCURRED	\$88,623,233	\$9,537,580	\$1,754,896	\$2,132,879	\$141,994,725
RATIO UNALLOCATED LOSS ADJUSTED EXPENSE TO PREMIUMS EARNED	7.02%	0.93%	0.93%	2.79%	9.43%
TOTAL LOSS ADJUSTMENT EXPENSE - INCURRED	\$203,709,440	\$98,229,857	\$21,098,264	\$35,853,797	\$192,446,268
RATIO TOTAL LOSS ADJUSTMENT EXPENSE TO PREMIUMS EARNED	16.14%	9.59%	11.12%	46.85%	12.78%
OTHER EXPENSE - OTHER ACQUISITION EXPENSE	\$65,716,247	\$57,330,478	\$8,608,702	\$5,512,606	\$88,026,406
OTHER EXPENSE - GENERAL EXPENSE	\$65,022,133	\$37,909,910	\$5,082,469	\$5,710,921	\$83,480,364
OTHER EXPENSE - COMMISSIONS AND BROKERAGE EXPENSES	\$108,630,171	\$115,217,671	\$23,653,350	\$9,278,015	\$148,992,621
OTHER EXPENSE - TAXES, LICENSES AND FEES	\$75,711,626	\$20,743,601	\$5,099,043	\$1,711,974	\$18,843,670
TOTAL OTHER EXPENSE	\$315,080,177	\$231,201,660	\$42,443,565	\$22,213,516	\$339,343,063
RATIO TOTAL OTHER EXPENSE TO PREMIUMS EARNED	24.96%	22.57%	22.38%	29.03%	22.53%
UNDERWRITING GAIN OR LOSS	\$47,984,082	\$255,604,244	\$54,998,062	(\$9,714,720)	(\$233,982,423)
RATIO TO UNDERWRITING GAIN OR LOSS PREMIUMS EARNED	3.80%	24.95%	29.00%	-12.69%	-15.53%
POLICYHOLDER DIVIDEND	\$105,061,842	\$50,751	\$0	\$37,932	\$1,484,652
NET INVESTMENT GAIN OR LOSS AND OTHER INCOME GAIN OR LOSS	\$88,253,963	\$194,641,272	\$40,582,502	\$20,933,251	\$82,139,822
NET INCOME AFTER DIVIDENDS TO POLICYHOLDER BUT BEFORE FEDERAL INCOME TAX	\$31,176,203	\$450,194,766	\$95,580,565	\$11,180,599	(\$153,327,253)

FLORIDA PROPERTY AND CASUALTY INSURANCE CALENDAR YEAR EXPERIENCE pursuant to Section 627.915(2), FS Data Reporting Form: OIR-DO-308	Other private passenger auto liability	Commercial auto no- fault (personal injury protection)	Other commercial auto liability	Private passenger auto physical damage	Commercial auto physical damage
2009 Direct Premiums Written For All Writing Companies		\$61,257,283	\$1,155,795,534	\$3,539,955,454	\$271,894,346
The data below is attributed to companies exceeding .5% threshold (Direct Written Premi					
DIRECT PREMIUMS WRITTEN	\$4,588,299,234	\$51,928,747	\$873,974,665	\$2,555,071,646	\$213,342,572
DIRECT PREMIUMS EARNED	\$4,293,895,844	\$46,027,479	\$711,343,272	\$2,351,220,317	\$181,438,915
DIRECT LOSSES PAID	\$2,867,180,730	\$44,694,483	\$462,355,634	\$1,353,074,038	\$89,564,583
LOSS RESERVES FOR ALL KNOWN CLAIMS - AT BEGINNING OF YEAR	\$2,427,625,278	\$11,146,354	\$544,054,241	\$104,669,678	\$10,339,222
LOSS RESERVES FOR ALL KNOWN CLAIMS - AT END OF YEAR	\$2,853,252,300	\$13,114,365	\$488,832,606	\$99,510,409	\$10,698,331
RESERVES FOR LOSSES INCURRED BUT NOT REPORTED (IBNR) - AT BEGINNING OF YEAR	\$849,698,777	\$12,495,080	\$338,797,026	(\$14,999,772)	\$7,113,027
RESERVES FOR LOSSES INCURRED BUT NOT REPORTED (IBNR) - AT END OF YEAR	\$846,011,423	\$14,584,894	\$302,123,398	(\$9,294,585)	\$5,971,527
DIRECT LOSSES INCURRED	\$3,289,120,397	\$48,752,307	\$370,460,371	\$1,353,619,956	\$88,782,191
RATIO DIRECT LOSSES INCURRED TO PREMIUMS EARNED	76.60%	105.92%	52.08%	57.57%	48.93%
ALLOCATED LOSS ADJUSTMENT EXPENSE - RESERVES AT BEGINNING OF YEAR	\$465,213,691	\$3,054,501	\$109,970,466	\$8,032,784	\$2,184,011
ALLOCATED LOSS ADJUSTMENT EXPENSE - RESERVES AT END OF YEAR	\$496,440,373	\$3,633,362	\$106,598,167	\$8,016,378	\$2,241,085
ALLOCATED LOSS ADJUSTMENT EXPENSE - PAID	\$175,305,302	\$2,561,432	\$56,542,977	\$8,905,958	\$2,172,420
ALLOCATED LOSS ADJUSTMENT EXPENSE - INCURRED	\$206,531,983	\$3,140,293	\$53,170,677	\$8,889,552	\$2,229,494
RATIO ALLOCATED LOSS ADJUSTMENT EXPENSE TO PREMIUMS EARNED	4.81%	6.82%	7.47%	0.38%	1.23%
UNALLOCATED LOSS ADJUSTED EXPENSE - RESERVES AT BEGINNING OF YEAR	\$279,562,573	\$2,919,029	\$100,915,646	\$57,189,491	\$3,129,791
UNALLOCATED LOSS ADJUSTED EXPENSE - RESERVES AT END OF YEAR	\$290,047,010	\$3,393,000	\$148,345,128	\$56,156,959	\$2,249,436
UNALLOCATED LOSS ADJUSTED EXPENSE - PAID	\$388,570,705	\$4,128,924	\$44,838,122	\$208,177,350	\$13,638,565
UNALLOCATED LOSS ADJUSTED EXPENSE - INCURRED	\$399,055,142	\$4,602,896	\$92,267,605	\$207,144,818	\$12,758,210
RATIO UNALLOCATED LOSS ADJUSTED EXPENSE TO PREMIUMS EARNED	9.29%	10.00%	12.97%	8.81%	7.03%
TOTAL LOSS ADJUSTMENT EXPENSE - INCURRED	\$605,587,125	\$7,743,189	\$145,438,281	\$216,034,371	\$14,987,704
RATIO TOTAL LOSS ADJUSTMENT EXPENSE TO PREMIUMS EARNED	14.10%	16.82%	20.45%	9.19%	8.26%
OTHER EXPENSE - OTHER ACQUISITION EXPENSE	\$297,405,335	\$1,393,062	\$23,779,908	\$154,907,109	\$7,507,198
OTHER EXPENSE - GENERAL EXPENSE	\$201,011,292	\$3,103,447	\$48,628,500	\$104,638,660	\$22,972,046
OTHER EXPENSE - COMMISSIONS AND BROKERAGE EXPENSES	\$372,081,049	\$5,237,459	\$96,381,077	\$205,230,096	\$21,251,385
OTHER EXPENSE - TAXES, LICENSES AND FEES	\$53,850,242	\$638,195	\$12,042,893	\$28,881,229	\$2,852,966
TOTAL OTHER EXPENSE	\$924,347,917	\$10,372,162	\$180,832,378	\$493,657,094	\$54,583,595
RATIO TOTAL OTHER EXPENSE TO PREMIUMS EARNED	21.53%	22.53%	25.42%	21.00%	30.08%
UNDERWRITING GAIN OR LOSS	(\$525,159,598)	(\$20,840,179)	\$14,612,242	\$287,908,895	\$23,085,425
RATIO TO UNDERWRITING GAIN OR LOSS PREMIUMS EARNED	-12.23%	-45.28%	2.05%	12.25%	12.72%
POLICYHOLDER DIVIDEND	\$6,681,049	\$2	(\$23,486)	\$3,519,815	\$23
NET INVESTMENT GAIN OR LOSS AND OTHER INCOME GAIN OR LOSS	\$154,334,892	\$4,270,680	\$50,557,194	\$35,123,417	\$5,598,179
NET INCOME AFTER DIVIDENDS TO POLICYHOLDER BUT BEFORE FEDERAL INCOME TAX	(\$377,505,754)	(\$16,569,501)	\$65,192,922	\$319,512,497	\$28,683,580

Pursuant to FS 624.313(f)

Line of Business: Aircraft (All Perils)

Total Premiums: \$113,674,404

Company Name	NAIC Code	Florida Premiums	Market Share
NATIONAL UNION FIRE INSURANCE CO. OF PITTSBURGH, PA	19445	\$14,409,600	12.68%
ALLIANZ GLOBAL RISKS US INSURANCE COMPANY	35300	\$11,890,736	10.46%
XL SPECIALTY INSURANCE COMPANY	37885	\$11,267,202	9.91%
AMERICAN ALTERNATIVE INSURANCE CORPORATION	19720	\$8,173,835	7.19%
OLD REPUBLIC INSURANCE COMPANY	24147	\$7,295,328	6.42%
U.S. SPECIALTY INSURANCE COMPANY	29599	\$6,245,292	5.49%
ACE AMERICAN INSURANCE COMPANY	22667	\$5,018,253	4.41%
LIBERTY MUTUAL INSURANCE COMPANY	23043	\$5,015,915	4.41%
FEDERAL INSURANCE COMPANY	20281	\$4,928,499	4.34%
AMERICAN HOME ASSURANCE COMPANY	19380	\$4,292,942	3.78%

Line of Business: Allied Lines Total Premiums\$2,809,875,934

Company Name	NAIC Code	Florida Premiums	Market Share
CITIZENS PROPERTY INSURANCE CORPORATION	10064	\$1,237,046,374	44.02%
BALBOA INSURANCE COMPANY	24813	\$236,841,401	8.43%
AMERICAN SECURITY INSURANCE COMPANY	42978	\$171,510,222	6.10%
QBE INSURANCE CORPORATION	39217	\$63,533,124	2.26%
FACTORY MUTUAL INSURANCE COMPANY	21482	\$50,187,717	1.79%
ASI ASSURANCE CORP.	12196	\$30,836,497	1.10%
UNIVERSAL PROPERTY & CASUALTY INSURANCE COMPANY	10861	\$27,488,538	0.98%
AMERICAN GUARANTEE AND LIABILITY INSURANCE COMPANY	26247	\$25,085,104	0.89%
WESTPORT INSURANCE CORPORATION	39845	\$24,726,120	0.88%
CONTINENTAL CASUALTY COMPANY	20443	\$22,616,275	0.80%

Line of Business: Boiler and Machinery Total Premiums: \$65,308,131

Company Name	NAIC Code	Florida Premiums	Market Share
FACTORY MUTUAL INSURANCE COMPANY	21482	\$14,129,506	21.64%
HARTFORD STEAM BOILER INSPECTION & INS. COMPANY	11452	\$8,599,599	13.17%
CONTINENTAL CASUALTY COMPANY	20443	\$5,952,386	9.11%
NATIONAL UNION FIRE INSURANCE CO. OF PITTSBURGH, PA	19445	\$4,827,159	7.39%
TRAVELERS PROPERTY CASUALTY COMPANY OF AMERICA	25674	\$3,155,447	4.83%
PHOENIX INSURANCE COMPANY	25623	\$1,907,838	2.92%
FEDERAL INSURANCE COMPANY	20281	\$1,813,300	2.78%
AMERICAN GUARANTEE AND LIABILITY INSURANCE COMPANY	26247	\$1,456,092	2.23%
ZURICH AMERICAN INSURANCE COMPANY	16535	\$1,389,951	2.13%
WESTPORT INSURANCE CORPORATION	39845	\$1,331,095	2.04%

Pursuant to FS 624.313(f)

Line of Business: Burglary and Theft Total Premiums: \$9,724,999

Company Name	NAIC Code	Florida Premiums	Market Share
TRAVELERS CASUALTY AND SURETY COMPANY OF AMERICA	31194	\$1,540,761	15.84%
CUMIS INSURANCE SOCIETY, INC.	10847	\$1,276,009	13.12%
FEDERAL INSURANCE COMPANY	20281	\$1,268,785	13.05%
NATIONAL UNION FIRE INSURANCE CO. OF PITTSBURGH, PA	19445	\$806,767	8.30%
UNITED CASUALTY INSURANCE COMPANY OF AMERICA	11142	\$588,110	6.05%
HARTFORD FIRE INSURANCE COMPANY	19682	\$535,918	5.51%
ZURICH AMERICAN INSURANCE COMPANY	16535	\$459,953	4.73%
FIDELITY AND DEPOSIT COMPANY OF MARYLAND	39306	\$387,007	3.98%
UNIVERSAL UNDERWRITERS INSURANCE COMPANY	41181	\$284,689	2.93%
HANOVER INSURANCE COMPANY (THE)	22292	\$279,072	2.87%

Line of Business: Commercial Auto No-Fault (Personal Injury Protect)

Total Premiums: \$64,893,675

Company Name	NAIC Code	Florida Premiums	Market Share
PROGRESSIVE EXPRESS INSURANCE COMPANY	10193	\$20,997,998	32.36%
AUTO-OWNERS INSURANCE COMPANY	18988	\$2,681,312	4.13%
INTEGON NATIONAL INSURANCE COMPANY	29742	\$2,238,852	3.45%
ARCH INSURANCE COMPANY	11150	\$2,160,098	3.33%
ALLSTATE INSURANCE COMPANY	19232	\$2,096,559	3.23%
TRAVELERS PROPERTY CASUALTY COMPANY OF AMERICA	25674	\$1,557,265	2.40%
STATE FARM MUTUAL AUTOMOBILE INSURANCE COMPANY	25178	\$1,451,060	2.24%
VICTORIA SELECT INSURANCE COMPANY	10105	\$1,402,070	2.16%
UNITED AUTOMOBILE INSURANCE COMPANY	35319	\$1,320,172	2.03%
21ST CENTURY SECURITY INSURANCE COMPANY	23833	\$1,315,718	2.03%

Line of Business: Commercial Auto Physical Damage Total Premiums: \$289,622,389

Company Name	NAIC Code	Florida Premiums	Market Share
PROGRESSIVE EXPRESS INSURANCE COMPANY	10193	\$42,480,584	14.67%
AUTO-OWNERS INSURANCE COMPANY	18988	\$16,559,896	5.72%
ALLSTATE INSURANCE COMPANY	19232	\$12,831,846	4.43%
CUMIS INSURANCE SOCIETY, INC.	10847	\$10,259,889	3.54%
INTREPID INSURANCE COMPANY	10749	\$7,653,507	2.64%
STATE FARM MUTUAL AUTOMOBILE INSURANCE COMPANY	25178	\$7,241,973	2.50%
WESTFIELD INSURANCE COMPANY	24112	\$5,546,310	1.92%
BALBOA INSURANCE COMPANY	24813	\$5,018,192	1.73%
NORTHLAND INSURANCE COMPANY	24015	\$4,673,036	1.61%
AMERISURE INSURANCE COMPANY	19488	\$4,564,828	1.58%

Pursuant to FS 624.313(f)

Line of Business: Commercial Multiple Peril (Liability Portion)

Company Name	NAIC Code	Florida Premiums	Market Share
PHILADELPHIA INDEMNITY INSURANCE COMPANY	18058	\$40,796,713	7.62%
OLD DOMINION INSURANCE COMPANY	40231	\$22,576,611	4.22%
STATE FARM FLORIDA INSURANCE COMPANY	10739	\$21,687,278	4.05%
WESTFIELD INSURANCE COMPANY	24112	\$15,454,576	2.89%
ZURICH AMERICAN INSURANCE COMPANY	16535	\$14,789,389	2.76%
FEDERAL INSURANCE COMPANY	20281	\$14,325,106	2.68%
SOUTHERN-OWNERS INSURANCE COMPANY	10190	\$13,684,622	2.56%
HARTFORD CASUALTY INSURANCE COMPANY	29424	\$13,242,886	2.47%
AMERICAN ECONOMY INSURANCE COMPANY	19690	\$9,459,859	1.77%
NATIONWIDE MUTUAL INSURANCE COMPANY	23787	\$9,351,387	1.75%

Line of Business: Commercial Multiple Peril (Non-Liability Portion)

Total Premiums\$1,441,162,393

Total Premiums: \$535,282,685

Company Name	NAIC Code	Florida Premiums	Market Share
AMERICAN COASTAL INSURANCE COMPANY	12968	\$162,907,122	11.30%
STATE FARM FLORIDA INSURANCE COMPANY	10739	\$54,408,434	3.78%
AMERICAN CAPITAL ASSURANCE CORP.	12601	\$51,448,000	3.57%
ZURICH AMERICAN INSURANCE COMPANY	16535	\$47,825,617	3.32%
OLD DOMINION INSURANCE COMPANY	40231	\$38,180,234	2.65%
FIREMAN'S FUND INSURANCE COMPANY	21873	\$32,418,361	2.25%
ACE AMERICAN INSURANCE COMPANY	22667	\$32,082,045	2.23%
MARYLAND CASUALTY COMPANY	19356	\$32,037,477	2.22%
AMERICAN STRATEGIC INSURANCE CORP.	10872	\$20,831,482	1.45%
QBE INSURANCE CORPORATION	39217	\$20,307,648	1.41%

Line of Business: Credit Total Premiums: \$151,493,556

Company Name	NAIC Code	Florida Premiums	Market Share
EULER HERMES AMERICAN CREDIT INDEMNITY COMPANY	20516	\$11,539,554	7.62%
AMERICAN BANKERS INSURANCE COMPANY OF FLORIDA	10111	\$7,735,636	5.11%
CONTINENTAL CASUALTY COMPANY	20443	\$4,107,516	2.71%
OLD REPUBLIC INSURANCE COMPANY	24147	\$3,146,996	2.08%
BANKERS STANDARD INSURANCE COMPANY	18279	\$2,635,963	1.74%
BALBOA INSURANCE COMPANY	24813	\$2,522,893	1.67%
EMPLOYERS FIRE INSURANCE COMPANY	20648	\$2,230,541	1.47%
AMERICAN NATIONAL PROPERTY & CASUALTY COMPANY	28401	\$2,188,225	1.44%
ARCH INSURANCE COMPANY	11150	\$2,171,212	1.43%
AMERICAN SECURITY INSURANCE COMPANY	42978	\$1,478,127	0.98%

Pursuant to FS 624.313(f)

Line of Business: Earthquake Total Premiums: \$31,644,780

Company Name	NAIC Code	Florida Premiums	Market Share
TRAVELERS INDEMNITY COMPANY	25658	\$1,063,333	3.36%
TRAVELERS PROPERTY CASUALTY COMPANY OF AMERICA	25674	\$983,673	3.11%
LIBERTY MUTUAL FIRE INSURANCE COMPANY	23035	\$749,961	2.37%
STATE FARM FLORIDA INSURANCE COMPANY	10739	\$534,310	1.69%
ALLIANZ GLOBAL RISKS US INSURANCE COMPANY	35300	\$404,754	1.28%
AMERICAN HOME ASSURANCE COMPANY	19380	\$214,320	0.68%
UNITED SERVICES AUTOMOBILE ASSOCIATION	25941	\$213,802	0.68%
ZURICH AMERICAN INSURANCE COMPANY	16535	\$174,839	0.55%
XL INSURANCE AMERICA, INC.	24554	\$168,240	0.53%
WESTPORT INSURANCE CORPORATION	39845	\$139,258	0.44%

Line of Business: Excess Workers' Compensation Total Premiums: \$55,976,220

Company Name	NAIC Code	Florida Premiums	Market Share
LM INSURANCE CORPORATION	33600	\$13,899,368	24.83%
STAR INSURANCE COMPANY	18023	\$8,802,231	15.72%
NATIONAL UNION FIRE INSURANCE CO. OF PITTSBURGH, PA	19445	\$7,273,781	12.99%
ARCH INSURANCE COMPANY	11150	\$5,530,164	9.88%
SAFETY NATIONAL CASUALTY CORPORATION	15105	\$4,663,990	8.33%
ACE AMERICAN INSURANCE COMPANY	22667	\$4,314,906	7.71%
NEW YORK MARINE AND GENERAL INSURANCE COMPANY	16608	\$3,036,205	5.42%
CASTLEPOINT NATIONAL INSURANCE COMPANY	40134	\$1,097,617	1.96%
UNITED STATES FIDELITY AND GUARANTY COMPANY	25887	\$887,231	1.59%
ZURICH AMERICAN INSURANCE COMPANY	16535	\$813,034	1.45%

Line of Business: Farmowners Multiple Peril Total Premiums: \$25,783,089

Company Name	NAIC Code	Florida Premiums	Market Share
GREAT AMERICAN INSURANCE COMPANY	16691	\$4,999,634	19.39%
GREAT AMERICAN ASSURANCE COMPANY	26344	\$3,263,337	12.66%
TRAVELERS INDEMNITY COMPANY OF AMERICA	25666	\$2,914,228	11.30%
INDEMNITY INSURANCE COMPANY OF NORTH AMERICA	43575	\$2,720,393	10.55%
FCCI COMMERCIAL INSURANCE COMPANY	33472	\$2,559,327	9.93%
GREAT AMERICAN INSURANCE COMPANY OF NEW YORK	22136	\$1,288,102	5.00%
TRAVELERS INDEMNITY COMPANY OF CONNECTICUT	25682	\$1,270,436	4.93%
FCCI INSURANCE COMPANY	10178	\$1,154,914	4.48%
COTTON STATES MUTUAL INSURANCE COMPANY	20966	\$1,123,458	4.36%
AMERICAN BANKERS INSURANCE COMPANY OF FLORIDA	10111	\$973,638	3.78%

Pursuant to FS 624.313(f)

Line of Business: Federal Flood Total Premiums: \$913,923,731

Company Name	NAIC Code	Florida Premiums	Market Share
STATE FARM FIRE AND CASUALTY COMPANY	25143	\$105,238,499	11.52%
FIDELITY NATIONAL PROPERTY AND CASUALTY INSURANCE COMPANY	16578	\$103,351,910	11.31%
ALLSTATE INSURANCE COMPANY	19232	\$96,037,970	10.51%
FIDELITY NATIONAL INDEMNITY INSURANCE COMPANY	11523	\$82,032,879	8.98%
HARTFORD INSURANCE COMPANY OF THE MIDWEST	37478	\$75,698,177	8.28%
AMERICAN BANKERS INSURANCE COMPANY OF FLORIDA	10111	\$58,272,044	6.38%
NATIONWIDE MUTUAL FIRE INSURANCE COMPANY	23779	\$48,897,106	5.35%
SELECTIVE INSURANCE COMPANY OF THE SOUTHEAST	39926	\$37,926,795	4.15%
USAA GENERAL INDEMNITY COMPANY	18600	\$35,360,093	3.87%
STANDARD FIRE INSURANCE COMPANY	19070	\$32,336,928	3.54%

Line of Business: Fidelity Total Premiums: \$52,064,806

Company Name	NAIC Code	Florida Premiums	Market Share
FEDERAL INSURANCE COMPANY	20281	\$8,400,934	16.14%
TRAVELERS CASUALTY AND SURETY COMPANY OF AMERICA	31194	\$7,217,139	13.86%
NATIONAL UNION FIRE INSURANCE CO. OF PITTSBURGH, PA	19445	\$6,393,573	12.28%
HARTFORD FIRE INSURANCE COMPANY	19682	\$3,700,005	7.11%
CUMIS INSURANCE SOCIETY, INC.	10847	\$2,943,921	5.65%
FIDELITY AND DEPOSIT COMPANY OF MARYLAND	39306	\$2,829,570	5.43%
GREAT AMERICAN INSURANCE COMPANY	16691	\$2,717,898	5.22%
ZURICH AMERICAN INSURANCE COMPANY	16535	\$1,681,724	3.23%
OLD REPUBLIC SURETY COMPANY	40444	\$1,610,998	3.09%
CONTINENTAL INSURANCE COMPANY	35289	\$1,501,306	2.88%

Line of Business: Financial Guaranty Total Premiums: \$44,302,502

Company Name	NAIC Code	Florida Premiums	Market Share
ASSURED GUARANTY CORP.	30180	\$33,156,573	74.84%
BERKSHIRE HATHAWAY ASSURANCE CORPORATION	13070	\$6,622,291	14.95%
FINANCIAL SECURITY ASSURANCE INC	18287	\$2,286,513	5.16%
AMBAC ASSURANCE CORPORATION	18708	\$1,082,169	2.44%
MBIA INSURANCE CORPORATION	12041	\$1,053,496	2.38%
ACA FINANCIAL GUARANTY CORPORATION	22896	\$101,460	0.23%

Line of Business: Fire Total Premiums\$1,658,834,420

Company Name	NAIC Code	Florida Premiums	Market Share
AMERICAN SECURITY INSURANCE COMPANY	42978	\$301,501,621	18.18%

Pursuant to FS 624.313(f)

BALBOA INSURANCE COMPANY	24813	\$227,787,751	13.73%
CITIZENS PROPERTY INSURANCE CORPORATION	10064	\$153,480,151	9.25%
LIBERTY MUTUAL FIRE INSURANCE COMPANY	23035	\$46,639,019	2.81%
AMERICAN INTEGRITY INSURANCE COMPANY OF FLORIDA	12841	\$35,642,483	2.15%
FACTORY MUTUAL INSURANCE COMPANY	21482	\$28,476,379	1.72%
SOUTHERN FIDELITY INSURANCE COMPANY	10136	\$22,474,830	1.35%
FLORIDA FAMILY INSURANCE COMPANY	10688	\$20,421,893	1.23%
UNIVERSAL PROPERTY & CASUALTY INSURANCE COMPANY	10861	\$20,195,554	1.22%
SOUTHERN OAK INSURANCE COMPANY	12247	\$13,102,051	0.79%

Line of Business: Homeowners Multiple Peril

Total Premiums\$6,932,273,774

Company Name	NAIC Code	Florida Premiums	Market Share
STATE FARM FLORIDA INSURANCE COMPANY	10739	\$888,326,215	12.81%
CITIZENS PROPERTY INSURANCE CORPORATION	10064	\$790,756,469	11.41%
UNIVERSAL PROPERTY & CASUALTY INSURANCE COMPANY	10861	\$507,449,768	7.32%
ST. JOHNS INSURANCE COMPANY, INC.	11844	\$269,871,393	3.89%
UNITED SERVICES AUTOMOBILE ASSOCIATION	25941	\$216,976,043	3.13%
FLORIDA PENINSULA INSURANCE COMPANY	10132	\$173,244,486	2.50%
ROYAL PALM INSURANCE COMPANY	12538	\$153,912,280	2.22%
FEDERAL INSURANCE COMPANY	20281	\$144,221,673	2.08%
AMERICAN HOME ASSURANCE COMPANY	19380	\$141,904,658	2.05%
LIBERTY MUTUAL FIRE INSURANCE COMPANY	23035	\$141,886,561	2.05%

Line of Business: Inland Marine

Total Premiums: \$793,746,152

Total Premiums: \$568,386,288

Company Name	NAIC Code	Florida Premiums	Market Share
CONTINENTAL CASUALTY COMPANY	20443	\$75,321,744	9.49%
LIBERTY MUTUAL INSURANCE COMPANY	23043	\$74,256,181	9.36%
STATE FARM FLORIDA INSURANCE COMPANY	10739	\$48,273,317	6.08%
PROGRESSIVE EXPRESS INSURANCE COMPANY	10193	\$33,334,753	4.20%
OLD REPUBLIC INSURANCE COMPANY	24147	\$30,734,260	3.87%
ASSURANCE COMPANY OF AMERICA	19305	\$27,161,340	3.42%
FEDERAL INSURANCE COMPANY	20281	\$26,596,360	3.35%
AMERICAN HOME ASSURANCE COMPANY	19380	\$20,205,881	2.55%
FACTORY MUTUAL INSURANCE COMPANY	21482	\$20,035,474	2.52%
TRAVELERS PROPERTY CASUALTY COMPANY OF AMERICA	25674	\$18,850,721	2.37%

Line of Business: Medical Professional Liability

Company Name	NAIC Code	Florida Premiums	Market Share
FIRST PROFESSIONALS INSURANCE COMPANY, INC	33383	\$122,757,236	21.60%

Pursuant to FS 624.313(f)

MAG MUTUAL INSURANCE COMPANY	42617	\$59,203,304	10.42%
DOCTORS' COMPANY, AN INTERINSURANCE EXCHANGE (THE)	34495	\$45,297,108	7.97%
PROASSURANCE CASUALTY COMPANY	38954	\$26,644,516	4.69%
FLORIDA DOCTORS INSURANCE COMPANY	12441	\$22,314,967	3.93%
MEDICAL PROTECTIVE COMPANY (THE)	11843	\$17,832,578	3.14%
CONTINENTAL CASUALTY COMPANY	20443	\$12,863,060	2.26%
AMERICAN CASUALTY COMPANY OF READING, PENNSYLVANIA	20427	\$11,298,421	1.99%
HEALTHCARE UNDERWRITERS GROUP OF FLORIDA	11966	\$9,139,246	1.61%
PHYSICIANS INSURANCE COMPANY	11588	\$8,399,619	1.48%

Total Premiums: \$423,504,013

Total Premiums: \$93,330,675

Total Premiums: \$264,339,637

Line of Business: Mortgage Guaranty

Company Name	NAIC Code	Florida Premiums	Market Share
MORTGAGE GUARANTY INSURANCE CORPORATION	29858	\$100,114,703	23.64%
UNITED GUARANTY RESIDENTIAL INSURANCE COMPANY	15873	\$76,294,692	18.02%
RADIAN GUARANTY, INC.	33790	\$75,359,921	17.79%
PMI MORTGAGE INSURANCE CO.	27251	\$67,691,882	15.98%
GENWORTH MORTGAGE INSURANCE CORPORATION	38458	\$44,989,855	10.62%
REPUBLIC MORTGAGE INSURANCE COMPANY	28452	\$42,274,347	9.98%
CMG MORTGAGE INSURANCE COMPANY	40266	\$6,327,543	1.49%
GENWORTH RESIDENTIAL MORTGAGE INSURANCE CORPORATION OF NORTH CAROLI	29823	\$2,680,497	0.63%
UNITED GUARANTY MORTGAGE INDEMNITY COMPANY	26999	\$792,713	0.19%
MGIC INDEMNITY CORPORATION	18740	\$7,953	0.00%

Line of Business: Multiple Peril Crop

Company Name	NAIC Code	Florida Premiums	Market Share
ACE PROPERTY AND CASUALTY INSURANCE COMPANY	20699	\$20,588,630	22.06%
PRODUCERS AGRICULTURE INSURANCE COMPANY	34312	\$17,301,714	18.54%
AGRI GENERAL INSURANCE COMPANY	42757	\$16,569,823	17.75%
GUIDEONE MUTUAL INSURANCE COMPANY	15032	\$16,355,532	17.52%
INSURANCE COMPANY OF THE STATE OF PENNSYLVANIA	19429	\$13,546,060	14.51%
GREAT AMERICAN INSURANCE COMPANY OF NEW YORK	22136	\$7,151,573	7.66%
ACCEPTANCE INDEMNITY INSURANCE COMPANY	20010	\$4,268,368	4.57%
GREAT AMERICAN INSURANCE COMPANY	16691	\$1,816,185	1.95%
RURAL COMMUNITY INSURANCE COMPANY	39039	\$700,885	0.75%
STATE FARM FIRE AND CASUALTY COMPANY	25143	\$604,880	0.65%

Line of Business: Ocean Marine

Company Name	NAIC Code	Florida Premiums	Market Share
CONTINENTAL INSURANCE COMPANY	35289	\$34,115,338	12.91%

Pursuant to FS 624.313(f)

FEDERAL INSURANCE COMPANY	20281	\$26,121,632	9.88%
ACE AMERICAN INSURANCE COMPANY	22667	\$25,007,354	9.46%
ST. PAUL FIRE & MARINE INSURANCE COMPANY	24767	\$22,659,505	8.57%
SEVEN SEAS INSURANCE COMPANY, INC.	37672	\$16,000,204	6.05%
NORTHERN ASSURANCE COMPANY OF AMERICA	38369	\$14,741,677	5.58%
GREAT AMERICAN INSURANCE COMPANY OF NEW YORK	22136	\$10,529,441	3.98%
FIREMAN'S FUND INSURANCE COMPANY	21873	\$9,775,835	3.70%
NATIONAL UNION FIRE INSURANCE CO. OF PITTSBURGH, PA	19445	\$9,545,610	3.61%
MARKEL AMERICAN INSURANCE COMPANY	28932	\$9,279,785	3.51%

Line of Business: Other Commercial Auto Liability

Total Premiums\$1,188,102,072

Company Name	NAIC Code	Florida Premiums	Market Share
PROGRESSIVE EXPRESS INSURANCE COMPANY	10193	\$142,844,292	12.02%
AUTO-OWNERS INSURANCE COMPANY	18988	\$60,328,504	5.08%
ALLSTATE INSURANCE COMPANY	19232	\$35,333,437	2.97%
TRAVELERS PROPERTY CASUALTY COMPANY OF AMERICA	25674	\$28,776,865	2.42%
WESTFIELD INSURANCE COMPANY	24112	\$25,967,218	2.19%
EMPIRE FIRE AND MARINE INSURANCE COMPANY	21326	\$25,317,278	2.13%
STATE FARM MUTUAL AUTOMOBILE INSURANCE COMPANY	25178	\$24,505,507	2.06%
NATIONAL TRUST INSURANCE COMPANY	20141	\$20,028,520	1.69%
ZURICH AMERICAN INSURANCE COMPANY	16535	\$19,878,106	1.67%
AMERISURE INSURANCE COMPANY	19488	\$17,315,900	1.46%

Line of Business: Other Liability

Total Premiums\$2,442,984,011

Company Name	NAIC Code	Florida Premiums	Market Share
NATIONAL UNION FIRE INSURANCE CO. OF PITTSBURGH, PA	19445	\$125,324,065	5.13%
ACE AMERICAN INSURANCE COMPANY	22667	\$101,066,202	4.14%
FEDERAL INSURANCE COMPANY	20281	\$68,050,771	2.79%
CONTINENTAL CASUALTY COMPANY	20443	\$56,371,765	2.31%
ZURICH AMERICAN INSURANCE COMPANY	16535	\$51,072,731	2.09%
CONTINENTAL INSURANCE COMPANY	35289	\$47,925,117	1.96%
STATE FARM FLORIDA INSURANCE COMPANY	10739	\$46,019,437	1.88%
XL SPECIALTY INSURANCE COMPANY	37885	\$38,132,895	1.56%
AMERICAN GUARANTEE AND LIABILITY INSURANCE COMPANY	26247	\$36,250,673	1.48%
AUTO-OWNERS INSURANCE COMPANY	18988	\$35,409,673	1.45%

Line of Business: Other Private Passenger Auto Liability

Total Premiums\$6,157,279,397

Company Name	NAIC Code	Florida Premiums	Market Share
STATE FARM MUTUAL AUTOMOBILE INSURANCE COMPANY	25178	\$1,281,903,502	20.82%

TOP 10 CARRIERS BY PROPERTY AND CASUALTY LINES OF BUSINESS CALENDAR YEAR 2009

Pursuant to FS 624.313(f)

GEICO GENERAL INSURANCE COMPANY	35882	\$465,113,133	7.55%
ALLSTATE PROPERTY & CASUALTY INSURANCE COMPANY	17230	\$328,175,155	5.33%
PROGRESSIVE AMERICAN INSURANCE COMPANY	24252	\$327,946,717	5.33%
PROGRESSIVE SELECT INSURANCE COMPANY	10192	\$307,989,472	5.00%
ALLSTATE INSURANCE COMPANY	19232	\$296,255,525	4.81%
GEICO INDEMNITY COMPANY	22055	\$219,466,921	3.56%
UNITED SERVICES AUTOMOBILE ASSOCIATION	25941	\$199,429,894	3.24%
GOVERNMENT EMPLOYEES INSURANCE COMPANY	22063	\$172,093,512	2.79%
USAA CASUALTY INSURANCE COMPANY	25968	\$141,208,019	2.29%

Line of Business: Private Passenger Auto No-Fault (Personal Injury Protect) Total Premiums\$2,235,877,936

Company Name	NAIC Code	Florida Premiums	Market Share
STATE FARM MUTUAL AUTOMOBILE INSURANCE COMPANY	25178	\$370,521,759	16.57%
GEICO GENERAL INSURANCE COMPANY	35882	\$173,446,388	7.76%
PROGRESSIVE AMERICAN INSURANCE COMPANY	24252	\$167,126,358	7.47%
GEICO INDEMNITY COMPANY	22055	\$136,109,593	6.09%
ALLSTATE PROPERTY & CASUALTY INSURANCE COMPANY	17230	\$133,600,062	5.98%
ALLSTATE INSURANCE COMPANY	19232	\$93,321,030	4.17%
PROGRESSIVE SELECT INSURANCE COMPANY	10192	\$78,802,458	3.52%
DIRECT GENERAL INSURANCE COMPANY	42781	\$64,442,671	2.88%
GOVERNMENT EMPLOYEES INSURANCE COMPANY	22063	\$56,143,570	2.51%
ALLSTATE FIRE AND CASUALTY INSURANCE COMPANY	29688	\$54,085,486	2.42%

Line of Business: Private Passenger Auto Physical Damage

Total Premiums\$3,544,104,287

Total Premiums: \$155,210,512

Company Name	NAIC Code	Florida Premiums	Market Share
STATE FARM MUTUAL AUTOMOBILE INSURANCE COMPANY	25178	\$708,102,802	19.98%
GEICO GENERAL INSURANCE COMPANY	35882	\$314,813,930	8.88%
ALLSTATE INSURANCE COMPANY	19232	\$204,432,280	5.77%
ALLSTATE PROPERTY & CASUALTY INSURANCE COMPANY	17230	\$202,768,600	5.72%
PROGRESSIVE AMERICAN INSURANCE COMPANY	24252	\$191,240,615	5.40%
PROGRESSIVE SELECT INSURANCE COMPANY	10192	\$155,312,101	4.38%
GEICO INDEMNITY COMPANY	22055	\$154,426,596	4.36%
GOVERNMENT EMPLOYEES INSURANCE COMPANY	22063	\$116,251,488	3.28%
UNITED SERVICES AUTOMOBILE ASSOCIATION	25941	\$104,719,613	2.95%
ALLSTATE FIRE AND CASUALTY INSURANCE COMPANY	29688	\$90,846,479	2.56%

Line of Business: Products Liability

Company Name	NAIC Code	Florida Premiums	Market Share
FEDERAL INSURANCE COMPANY	20281	\$8,740,542	5.63%

TOP 10 CARRIERS BY PROPERTY AND CASUALTY LINES OF BUSINESS CALENDAR YEAR 2009

Pursuant to FS 624.313(f)

AMERISURE INSURANCE COMPANY	19488	\$5,349,979	3.45%
HARTFORD FIRE INSURANCE COMPANY	19682	\$5,169,511	3.33%
ELECTRIC INSURANCE COMPANY	21261	\$5,092,772	3.28%
LIBERTY MUTUAL FIRE INSURANCE COMPANY	23035	\$4,852,715	3.13%
AMERICAN GUARANTEE AND LIABILITY INSURANCE COMPANY	26247	\$3,801,418	2.45%
MID-CONTINENT CASUALTY COMPANY	23418	\$3,682,610	2.37%
NATIONAL TRUST INSURANCE COMPANY	20141	\$3,556,956	2.29%
FCCI COMMERCIAL INSURANCE COMPANY	33472	\$3,412,181	2.20%
AMERISURE MUTUAL INSURANCE COMPANY	23396	\$3,067,654	1.98%

Line of Business: Surety Total Premiums: \$319,282,753

Company Name	NAIC Code	Florida Premiums	Market Share
TRAVELERS CASUALTY AND SURETY COMPANY OF AMERICA	31194	\$56,506,008	17.70%
FIDELITY AND DEPOSIT COMPANY OF MARYLAND	39306	\$34,749,888	10.88%
LIBERTY MUTUAL INSURANCE COMPANY	23043	\$21,070,098	6.60%
WESTERN SURETY COMPANY	13188	\$20,447,485	6.40%
SAFECO INSURANCE COMPANY OF AMERICA	24740	\$17,412,292	5.45%
FEDERAL INSURANCE COMPANY	20281	\$12,129,341	3.80%
INSURANCE COMPANY OF THE STATE OF PENNSYLVANIA	19429	\$8,030,127	2.52%
GREAT AMERICAN INSURANCE COMPANY	16691	\$7,560,742	2.37%
HARTFORD FIRE INSURANCE COMPANY	19682	\$7,417,377	2.32%
HANOVER INSURANCE COMPANY (THE)	22292	\$7,115,012	2.23%

Line of Business: Warranty Total Premiums: \$272,383,452

Company Name	NAIC Code	Florida Premiums	Market Share
COURTESY INSURANCE COMPANY	26492	\$102,947,905	37.80%
NEW HAMPSHIRE INSURANCE COMPANY	23841	\$62,280,281	22.86%
WESCO INSURANCE COMPANY	25011	\$24,724,423	9.08%
MIC PROPERTY & CASUALTY INS. CORP.	38601	\$19,625,923	7.21%
UNIVERSAL UNDERWRITERS INSURANCE COMPANY	41181	\$10,081,774	3.70%
LYNDON PROPERTY INSURANCE COMPANY	35769	\$10,035,140	3.68%
AMERICAN BANKERS INSURANCE COMPANY OF FLORIDA	10111	\$9,023,702	3.31%
VIRGINIA SURETY COMPANY, INC.	40827	\$8,129,423	2.98%
TOYOTA MOTOR INSURANCE COMPANY	37621	\$7,605,292	2.79%
CONTINENTAL INSURANCE COMPANY	35289	\$5,562,891	2.04%

Line of Business: Workers' Compensation

Total Premiums\$1,700,421,802

Company Name	NAIC Code	Florida Premiums	Market Share
BRIDGEFIELD EMPLOYERS INSURANCE COMPANY	10701	\$223,349,010	13.13%

TOP 10 CARRIERS BY PROPERTY AND CASUALTY LINES OF BUSINESS CALENDAR YEAR 2009

Pursuant to FS 624.313(f)

FCCI INSURANCE COMPANY	10178	\$102,507,193	6.03%
ZENITH INSURANCE COMPANY	13269	\$93,735,647	5.51%
FFVA MUTUAL INSURANCE COMPANY	10385	\$62,707,654	3.69%
TWIN CITY FIRE INSURANCE COMPANY	29459	\$58,673,823	3.45%
AMERISURE INSURANCE COMPANY	19488	\$48,595,082	2.86%
INSURANCE COMPANY OF THE STATE OF PENNSYLVANIA	19429	\$48,300,778	2.84%
TECHNOLOGY INSURANCE COMPANY	42376	\$44,988,009	2.65%
ZURICH AMERICAN INSURANCE COMPANY	16535	\$33,267,947	1.96%
BRIDGEFIELD CASUALTY INSURANCE COMPANY	10335	\$30,979,773	1.82%

Licensed Title Companies by Market Share for Calendar Year 2009

Title Insurance

	Florida	Sum of Florida	Market
Company Name	Premiums	Premium	Share
FIRST AMERICAN TITLE INSURANCE COMPANY	\$163,714,939	\$703,581,058	23.27%
OLD REPUBLIC NATIONAL TITLE INSURANCE COMPANY	\$103,627,889		14.73%
ATTORNEYS' TITLE INSURANCE FUND, INC.	\$93,179,157		13.24%
CHICAGO TITLE INSURANCE COMPANY	\$74,512,524		10.59%
FIDELITY NATIONAL TITLE INSURANCE COMPANY	\$64,622,557		9.18%
STEWART TITLE GUARANTY COMPANY	\$62,679,638		8.91%
COMMONWEALTH LAND TITLE INSURANCE COMPANY	\$37,392,813		5.31%
TICOR TITLE INSURANCE COMPANY OF FLORIDA	\$24,253,036		3.45%
LAWYERS TITLE INSURANCE CORPORATION	\$21,758,649		3.09%
WESTCOR LAND TITLE INSURANCE COMPANY	\$21,580,197		3.07%
TICOR TITLE INSURANCE COMPANY	\$13,577,344		1.93%
TITLE RESOURCES GUARANTY COMPANY	\$8,889,139		1.26%
NORTH AMERICAN TITLE INSURANCE COMPANY	\$3,949,867		0.56%
K.E.L. TITLE INSURANCE GROUP, INC.	\$3,428,708		0.49%
COMMERCE TITLE INSURANCE COMPANY	\$2,142,794		0.30%
ALLIANT NATIONAL TITLE INSURANCE COMPANY, INC.	\$1,344,537		0.19%
SOUTHERN TITLE INSURANCE CORPORATION	\$909,447		0.13%
NATIONAL TITLE INSURANCE COMPANY	\$720,868		0.10%
NATIONAL TITLE INSURANCE OF NEW YORK INC.	\$714,401		0.10%
WFG NATIONAL TITLE INSURANCE COMPANY	\$396,360		0.06%
ENTITLE INSURANCE COMPANY	\$129,185		0.02%
INVESTORS TITLE INSURANCE COMPANY	\$46,195		0.01%
SECURITY UNION TITLE INSURANCE COMPANY	\$10,814		0.00%

Top 25 Carriers by Line of Business for Calendar Year 2009 Life and Health

Line of Business: Accident and Health

		Sum of	
	Florida	Florida	Market
Company Name	Premiums	Premium	Share
UNITEDHEALTHCARE INSURANCE COMPANY	\$4,459,968,370	\$22,686,549,723	19.66%
BLUE CROSS & BLUE SHIELD OF FLORIDA, INC.	\$4,358,813,324		19.21%
AETNA HEALTH INC.	\$1,961,271,150		8.65%
AVMED, INC.	\$726,703,532		3.20%
UNITEDHEALTHCARE OF FLORIDA, INC.	\$654,413,699		2.88%
HUMANA MEDICAL PLAN, INC.	\$641,600,519		2.83%
COVENTRY HEALTH CARE OF FLORIDA, INC.	\$636,616,968		2.81%
CONNECTICUT GENERAL LIFE INSURANCE COMPANY	\$623,923,452		2.75%
AETNA LIFE INSURANCE COMPANY	\$615,749,765		2.71%
HUMANA INSURANCE COMPANY	\$520,874,393		2.30%
NEIGHBORHOOD HEALTH PARTNERSHIP, INC.	\$431,571,309		1.90%
CAPITAL HEALTH PLAN, INC.	\$426,773,940		1.88%
HEALTH OPTIONS, INC.	\$399,515,908		1.76%
METROPOLITAN LIFE INSURANCE COMPANY	\$320,549,283		1.41%
GOLDEN RULE INSURANCE COMPANY	\$302,864,807		1.33%
HUMANA HEALTH INSURANCE COMPANY OF FLORIDA, INC.	\$290,109,561		1.28%
AMERICAN FAMILY LIFE ASSURANCE COMPANY OF COLUMBUS	\$281,709,027		1.24%
UNICARE LIFE & HEALTH INSURANCE COMPANY	\$170,697,639		0.75%
HARTFORD LIFE AND ACCIDENT INSURANCE COMPANY	\$164,351,028		0.72%
GUARDIAN LIFE INSURANCE COMPANY OF AMERICA	\$146,307,047		0.64%
FLORIDA HEALTH CARE PLAN, INC.	\$140,128,366		0.62%
UNUM LIFE INSURANCE COMPANY OF AMERICA	\$134,558,301		0.59%
BANKERS LIFE AND CASUALTY COMPANY	\$123,642,103		0.55%
COMPBENEFITS COMPANY	\$120,097,403		0.53%
PENNSYLVANIA LIFE INSURANCE COMPANY	\$118,560,626		0.52%

Line of Business: Annuity Considerations

		Sum of	
	Florida	Florida	Market
Company Name	Premiums	Premium	Share
JACKSON NATIONAL LIFE INSURANCE COMPANY	\$932,401,670	\$17,050,255,455	5.47%
LINCOLN NATIONAL LIFE INSURANCE COMPANY	\$903,241,987		5.30%
METLIFE INVESTORS USA INSURANCE COMPANY	\$902,230,557		5.29%
PRUDENTIAL ANNUITIES LIFE ASSURANCE CORPORATION	\$831,105,924		4.87%
ALLIANZ LIFE INSURANCE COMPANY OF NORTH AMERICA	\$824,254,032		4.83%
NEW YORK LIFE INSURANCE AND ANNUITY CORPORATION	\$813,018,788		4.77%
VARIABLE ANNUITY LIFE INSURANCE COMPANY	\$776,539,417		4.55%
TRANSAMERICA LIFE INSURANCE COMPANY	\$706,505,329		4.14%
RIVERSOURCE LIFE INSURANCE COMPANY	\$692,714,970		4.06%

Top 25 Carriers by Line of Business for Calendar Year 2009 Life and Health

AVIVA LIFE AND ANNUITY COMPANY	\$627,374,527	3.68%
PACIFIC LIFE INSURANCE COMPANY	\$569,257,042	3.34%
AXA EQUITABLE LIFE INSURANCE COMPANY	\$517,287,154	3.03%
METROPOLITAN LIFE INSURANCE COMPANY	\$466,770,472	2.74%
JOHN HANCOCK LIFE INSURANCE COMPANY (U.S.A.)	\$457,634,687	2.68%
AMERICAN EQUITY INVESTMENT LIFE INSURANCE COMPANY	\$444,964,920	2.61%
ING USA ANNUITY AND LIFE INSURANCE COMPANY	\$370,999,519	2.18%
SUN LIFE ASSURANCE COMPANY OF CANADA (U.S.)	\$329,230,715	1.93%
PRUCO LIFE INSURANCE COMPANY	\$326,435,430	1.91%
ING LIFE INSURANCE AND ANNUITY COMPANY	\$299,255,393	1.76%
TEACHERS INS. & ANNUITY ASSOCIATION OF AMERICA	\$289,469,647	1.70%
WESTERN NATIONAL LIFE INSURANCE COMPANY	\$222,363,133	1.30%
OHIO NATIONAL LIFE INSURANCE COMPANY	\$209,956,553	1.23%
MASSACHUSETTS MUTUAL LIFE INSURANCE COMPANY	\$191,285,495	1.12%
AMERICAN NATIONAL INSURANCE COMPANY	\$185,459,072	1.09%
LIFE INSURANCE COMPANY OF THE SOUTHWEST	\$176,331,736	1.03%

Line of Business: Deposit Type Fund

		Sum of	
	Florida	Florida	Market
Company Name	Premiums	Premium	Share
PRINCIPAL LIFE INSURANCE COMPANY	\$392,326,587	\$1,042,958,706	37.62%
HARTFORD LIFE INSURANCE COMPANY	\$193,478,707		18.55%
PRUDENTIAL RETIREMENT INSURANCE AND ANNUITY COMPANY	\$139,917,823		13.42%
PHOENIX LIFE INSURANCE COMPANY	\$36,400,684		3.49%
UNITED OF OMAHA LIFE INSURANCE COMPANY	\$30,207,368		2.90%
KNIGHTS OF COLUMBUS	\$29,396,026		2.82%
OM FINANCIAL LIFE INSURANCE COMPANY	\$21,456,683		2.06%
AVIVA LIFE AND ANNUITY COMPANY	\$17,614,572		1.69%
NEW YORK LIFE INSURANCE AND ANNUITY CORPORATION	\$13,463,015		1.29%
TRANSAMERICA LIFE INSURANCE COMPANY	\$12,795,158		1.23%
PRUDENTIAL INSURANCE COMPANY OF AMERICA (THE)	\$12,311,159		1.18%
SYMETRA LIFE INSURANCE COMPANY	\$10,479,067		1.00%
GENWORTH LIFE INSURANCE COMPANY	\$8,996,535		0.86%
PRESIDENTIAL LIFE INSURANCE COMPANY	\$8,415,235		0.81%
INTEGRITY LIFE INSURANCE COMPANY	\$7,177,062		0.69%
NORTH AMERICAN COMPANY FOR LIFE AND HEALTH INSURANCE	\$6,967,356		0.67%
METLIFE INVESTORS USA INSURANCE COMPANY	\$6,289,004		0.60%
PENN MUTUAL LIFE INSURANCE COMPANY	\$5,653,525		0.54%
METROPOLITAN LIFE INSURANCE COMPANY	\$5,327,890		0.51%
EMPLOYEES LIFE COMPANY (MUTUAL)	\$5,220,307		0.50%
THRIVENT FINANCIAL FOR LUTHERANS	\$4,563,099		0.44%
EQUITRUST LIFE INSURANCE COMPANY	\$4,213,126		0.40%
AMERICAN NATIONAL INSURANCE COMPANY	\$4,014,010		0.38%

Top 25 Carriers by Line of Business for Calendar Year 2009 Life and Health

JACKSON NATIONAL LIFE INSURANCE COMPANY	\$3,992,709	0.38%
WOODMEN OF THE WORLD LIFE INS. SOC./OMAHA WOODMEN	\$3,835,493	0.37%

Line of Business: Life

		Sum of	
	Florida	Florida	Market
Company Name	Premiums	Premium	Share
NORTHWESTERN MUTUAL LIFE INSURANCE COMPANY	\$449,242,126	\$7,363,658,506	6.10%
METROPOLITAN LIFE INSURANCE COMPANY	\$429,560,703		5.83%
JOHN HANCOCK LIFE INSURANCE COMPANY (U.S.A.)	\$410,703,093		5.58%
LINCOLN NATIONAL LIFE INSURANCE COMPANY	\$360,523,716		4.90%
PRUDENTIAL INSURANCE COMPANY OF AMERICA (THE)	\$243,606,927		3.31%
NEW YORK LIFE INSURANCE COMPANY	\$213,143,280		2.89%
STATE FARM LIFE INSURANCE COMPANY	\$196,778,323		2.67%
TRANSAMERICA LIFE INSURANCE COMPANY	\$188,888,878		2.57%
MASSACHUSETTS MUTUAL LIFE INSURANCE COMPANY	\$183,623,300		2.49%
AMERICAN GENERAL LIFE INSURANCE COMPANY	\$179,747,470		2.44%
AXA EQUITABLE LIFE INSURANCE COMPANY	\$177,992,744		2.42%
GUARDIAN LIFE INSURANCE COMPANY OF AMERICA	\$170,472,086		2.32%
PACIFIC LIFE INSURANCE COMPANY	\$138,724,138		1.88%
SUN LIFE ASSURANCE COMPANY OF CANADA	\$121,227,780		1.65%
PRIMERICA LIFE INSURANCE COMPANY	\$118,680,549		1.61%
PRUCO LIFE INSURANCE COMPANY	\$117,973,124		1.60%
MINNESOTA LIFE INSURANCE COMPANY	\$112,016,980		1.52%
LINCOLN BENEFIT LIFE COMPANY	\$109,541,762		1.49%
PROTECTIVE LIFE INSURANCE COMPANY	\$100,696,532		1.37%
PRINCIPAL LIFE INSURANCE COMPANY	\$96,354,325		1.31%
RELIASTAR LIFE INSURANCE COMPANY	\$93,719,311		1.27%
METLIFE INVESTORS USA INSURANCE COMPANY	\$89,696,923		1.22%
HARTFORD LIFE AND ANNUITY INSURANCE COMPANY	\$87,942,917		1.19%
GENWORTH LIFE AND ANNUITY INSURANCE COMPANY	\$76,944,239		1.04%
UNITED OF OMAHA LIFE INSURANCE COMPANY	\$72,388,506		0.98%

FINANCIAL STATEMENT ABSTRACT

as of December 31, 2009 pursuant to Section 624.315(a), FS



	Domicilary	Assets	Liabilities	Surplus	Direct Florida Business
FRATERNAL			Total Direct Business	\$290,830,946	
1 BAPTIST LIFE ASSOCIATION	Foreign	\$26,393,173	\$25,611,887	\$781,28	86 \$115,225
2 CATHOLIC ASSOCIATION OF FORESTERS	Foreign	\$13,098,778	\$6,767,759	\$6,331,0	19 \$4,984
3 CATHOLIC HOLY FAMILY SOCIETY	Foreign	\$94,533,870	\$85,392,045	\$9,141,82	25 \$258,067
4 CATHOLIC KNIGHTS INSURANCE SOCIETY	Foreign	\$873,715,936	\$841,657,833	\$32,058,10	03 \$9,334
5 CATHOLIC LIFE INSURANCE	Foreign	\$770,594,621	\$716,522,323	\$54,072,29	98 \$15,714
6 CROATIAN FRATERNAL UNION OF AMERICA	Foreign	\$326,485,747	\$312,405,784	\$14,079,96	\$13,608
7 CSA FRATERNAL LIFE	Foreign	\$115,173,989	\$111,527,017	\$3,646,9	72 \$91,229
8 FIRST CATHOLIC SLOVAK LADIES ASSOCIATION OF THE U.S.A.	Foreign	\$590,101,887	\$503,575,181	\$86,526,70	08 \$640,621
9 FIRST CATHOLIC SLOVAK UNION OF THE UNITED STATES OF AMERIC	Foreign	\$234,794,912	\$221,625,900	\$13,169,0	12 \$71,362
10 GLEANER LIFE INSURANCE SOCIETY	Foreign	\$1,143,427,919	\$1,062,285,613	\$81,142,30	06 \$3,381,511
11 GREATER BENEFICIAL UNION OF PITTSBURGH	Foreign	\$602,550,269	\$571,545,028	\$31,005,24	\$2,387,923
12 GREEK CATHOLIC UNION OF THE USA	Foreign	\$659,674,884	\$641,507,392	\$18,167,49	92 \$1,854,186
13 HUNGARIAN REFORMED FEDERATION OF AMERICA	Foreign	\$17,201,396	\$15,733,313	\$1,468,0	76 \$2,870
14 INDEPENDENT ORDER OF FORESTERS	Alien	\$2,811,478,920	\$2,570,311,938	\$241,166,98	82 \$11,271,423
15 KNIGHTS OF COLUMBUS	Foreign	\$15,548,928,424	\$13,901,424,069	\$1,647,504,3	\$50,188,109
16 LOYAL CHRISTIAN BENEFIT ASSOCIATION	Foreign	\$159,231,193	\$155,292,304	\$3,938,88	89 \$147,575
17 LUSO-AMERICAN LIFE INSURANCE SOCIETY	Foreign	\$75,475,170	\$68,517,420	\$6,957,7	50 \$0
18 MENNONITE MUTUAL AID ASSOCIATION	Foreign	\$370,479,519	\$289,069,049	\$81,410,4	70 \$2,063,908
19 MODERN WOODMEN OF AMERICA	Foreign	\$9,266,004,700	\$8,129,557,362	\$1,136,447,3	\$36,860,397
20 NAT'L SLOVAK SOCIETY OF THE UNITED STATES OF AMER.	Foreign	\$370,283,342	\$361,584,620	\$8,698,72	\$6,637,689

FINANCIAL STATEMENT ABSTRACT

as of December 31, 2009 pursuant to Section 624.315(a), FS

	Domicilary	Assets	Liabilities	Surplus	Direct Florida Business
21 ORDER OF UNITED COMMERCIAL TRAVELERS OF AMERICA (THE)	Foreign	\$22,563,531	\$11,919,372	\$10,644,15	59 \$5,897,829
22 POLISH NATIONAL ALLIANCE OF THE US OF NA	Foreign	\$437,152,316	\$407,327,707	\$29,824,60	9 \$478,884
23 POLISH NATIONAL UNION OF AMERICA	Foreign	\$25,028,376	\$24,622,011	\$406,36	\$12,621
24 POLISH ROMAN CATHOLIC UNION OF AMERICA	Foreign	\$178,199,480	\$173,887,213	\$4,312,26	\$147,996
25 POLISH WOMEN'S ALLIANCE OF AMERICA	Foreign	\$53,501,964	\$52,626,343	\$875,62	23 \$15
26 ROYAL NEIGHBORS OF AMERICA	Foreign	\$719,164,640	\$497,618,804	\$221,545,83	\$2,920,007
27 SLOVENE NATIONAL BENEFIT SOCIETY	Foreign	\$165,020,266	\$159,732,897	\$5,287,37	70 \$332,576
28 SONS OF NORWAY	Foreign	\$282,315,070	\$275,485,181	\$6,829,88	\$800,438
29 SUPREME COUNCIL OF THE ROYAL ARCANUM	Foreign	\$82,774,608	\$70,130,259	\$12,644,34	\$101,215
30 THRIVENT FINANCIAL FOR LUTHERANS	Foreign	\$54,372,055,030	\$50,245,280,775	\$4,126,774,25	\$110,931,291
31 TRAVELERS PROTECTIVE ASSOCIATION OF AMERICA	Foreign	\$11,225,787	\$1,540,418	\$9,685,36	\$2,053
32 UKRAINIAN NATIONAL ASSOCIATION, INC.	Foreign	\$110,271,416	\$105,372,253	\$4,899,16	\$10,427,539
33 WILLIAM PENN ASSOCIATION	Foreign	\$199,480,223	\$179,586,031	\$19,894,19	92 \$1,052,005
34 WOMAN'S LIFE INSURANCE SOCIETY	Foreign	\$185,701,078	\$156,463,809	\$29,237,26	\$38,980
35 WOODMEN OF THE WORLD LIFE INSURANCE SOCIETY/OMAHA WOOD	Foreign	\$8,074,593,384	\$7,251,285,875	\$823,307,50	9 \$41,601,338
36 WOODMEN OF THE WORLD/ASSURED LIFE ASSOCIATION	Foreign	\$55,044,296	\$45,510,604	\$9,533,69	92 \$6,978
37 WORKMEN'S BENEFIT FUND OF THE USA	Foreign	\$34,308,026	\$33,816,463	\$491,56	\$63,446



FINANCIAL STATEMENT ABSTRACT

as of December 31, 2009 pursuant to Section 624.315(a), FS



	Domicilary	Assets	Liabilities	Surplus	Direct Florida Business
LIFE & HEALTH (ANNUITY)			Total Direct Business	\$39,	393,567,499
1 5 STAR LIFE INSURANCE COMPANY	Foreign	\$188,377,958	\$137,380,836	\$48,497,07	72 \$8,048,852
2 AAA LIFE INSURANCE COMPANY	Foreign	\$402,849,464	\$318,606,989	\$81,742,47	75 \$21,455,718
3 ABILITY INSURANCE COMPANY	Foreign	\$195,278,597	\$173,559,002	\$19,219,59	95 \$1,373,708
4 ACACIA LIFE INSURANCE COMPANY	Foreign	\$1,517,203,095	\$1,195,649,946	\$306,053,14	\$6,549,869
5 ACE LIFE INSURANCE COMPANY	Foreign	\$40,242,432	\$21,187,297	\$16,555,13	35 \$0
6 ADMIRAL LIFE INSURANCE COMPANY OF AMERICA	Foreign	\$13,454,734	\$3,907,267	\$7,047,46	\$28,294
7 ADVANTA LIFE INSURANCE COMPANY	Foreign	\$4,353,862	\$187,863	\$2,165,99	99 \$1,354
8 AETNA LIFE INSURANCE COMPANY	Foreign	\$22,490,327,134	\$17,632,152,149	\$4,795,409,42	25 \$655,546,817
9 AGL LIFE ASSURANCE COMPANY	Foreign	\$3,775,965,478	\$3,755,748,076	\$17,442,40	3 \$6,745,627
10 ALFA LIFE INSURANCE CORPORATION	Foreign	\$1,141,858,221	\$958,870,376	\$178,776,34	\$4,959
11 ALL SAVERS INSURANCE COMPANY	Foreign	\$4,248,914	\$185,695	\$2,063,21	19 \$205
12 ALLIANZ LIFE AND ANNUITY COMPANY	Foreign	\$16,917,592	\$6,153,031	\$8,264,56	\$0
13 ALLIANZ LIFE INSURANCE COMPANY OF NORTH AMERICA	Foreign	\$75,453,861,851	\$71,530,653,004	\$3,884,305,36	\$860,669,771
14 ALLSTATE ASSURANCE COMPANY	Foreign	\$10,834,530	\$1,595,523	\$6,239,00	07 \$0
15 ALLSTATE LIFE INSURANCE COMPANY	Foreign	\$63,008,532,260	\$59,541,118,796	\$3,462,010,86	\$153,865,384
16 AMERICAN BANKERS LIFE ASSURANCE COMPANY OF FLORIDA	Domestic	\$671,086,489	\$554,468,748	\$112,145,40	\$20,142,664
17 AMERICAN CAPITOL INSURANCE COMPANY	Foreign	\$69,597,205	\$59,815,900	\$7,281,30	5 \$61,290
18 AMERICAN CONTINENTAL INSURANCE COMPANY	Foreign	\$36,738,562	\$20,381,721	\$14,856,84	\$60,458
19 AMERICAN CREDITORS LIFE INSURANCE COMPANY	Foreign	\$17,178,774	\$5,423,350	\$9,813,42	24 \$0
20 AMERICAN EQUITY INVESTMENT LIFE INSURANCE COMPANY	Foreign	\$16,697,567,555	\$15,504,437,676	\$1,190,629,87	79 \$446,049,427

FINANCIAL STATEMENT ABSTRACT

as of December 31, 2009

38 AMERICAN NATIONAL INSURANCE COMPANY

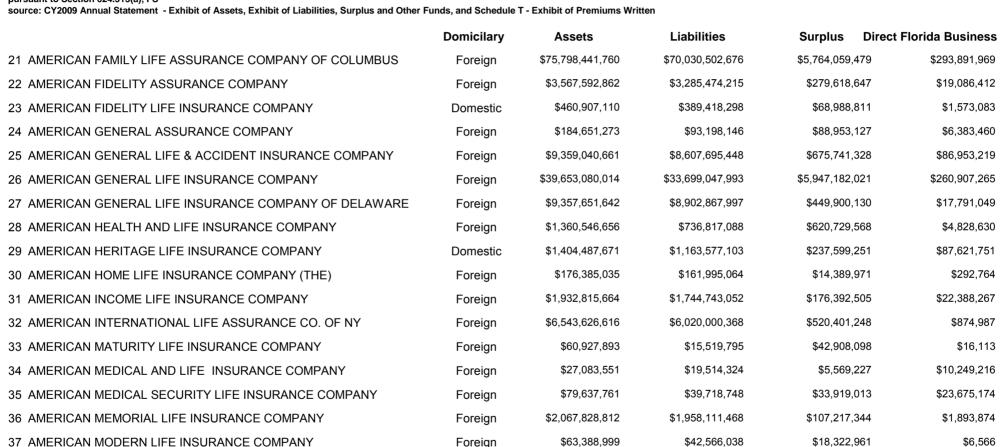
39 AMERICAN NATIONAL LIFE INS. CO. OF TEXAS

41 AMERICAN PIONEER LIFE INSURANCE COMPANY

42 AMERICAN PUBLIC LIFE INSURANCE COMPANY

40 AMERICAN PHOENIX LIFE AND REASSURANCE COMPANY

pursuant to Section 624.315(a), FS



LIFE & HEALTH (ANNUITY)

\$15.359.312.751

\$125.414.643

\$22,766,366

\$86,464,526

\$77,202,159

\$13.466.845.928

\$98,747,018

\$6.108.146

\$65,566,566

\$59,619,831

Foreign

Foreign

Foreign

Domestic

Foreign

\$220.889.209

\$1.748.186

\$59.191.297

\$630,093

\$0

\$1.861.634.374

\$23.667.625

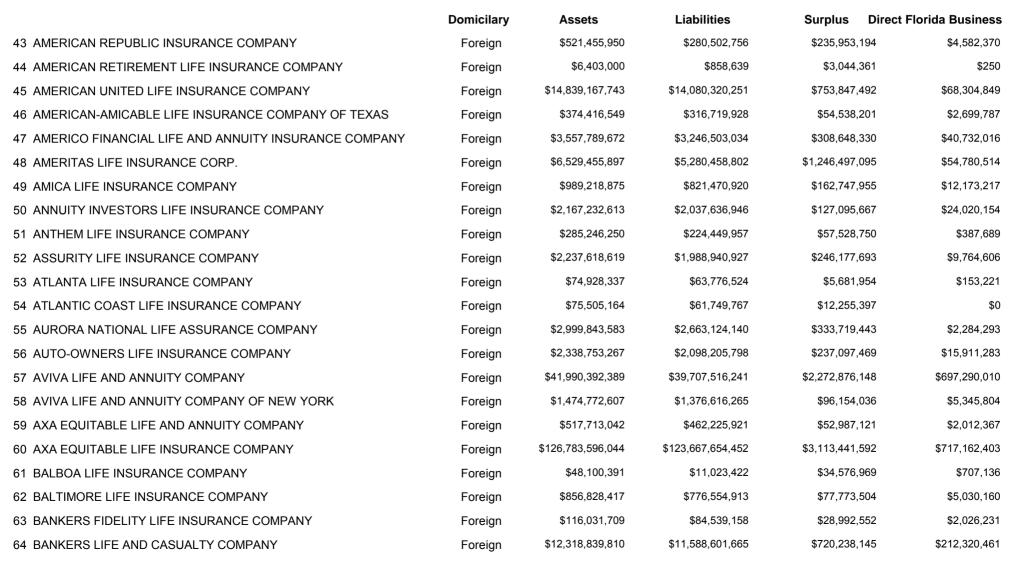
\$11.658.220

\$18.380.905

\$14,940,128

FINANCIAL STATEMENT ABSTRACT

as of December 31, 2009 pursuant to Section 624.315(a), FS



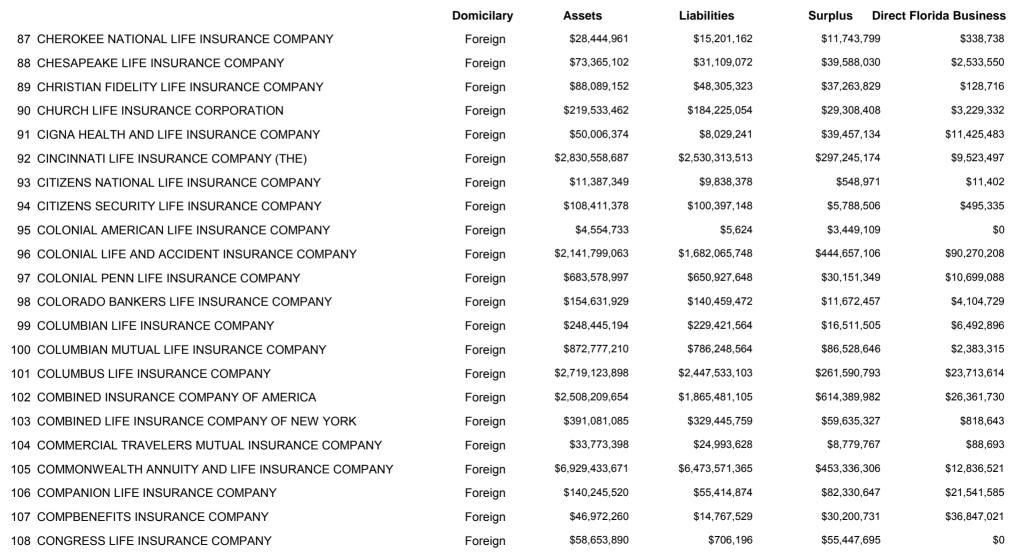
FINANCIAL STATEMENT ABSTRACT

as of December 31, 2009 pursuant to Section 624.315(a), FS



FINANCIAL STATEMENT ABSTRACT

as of December 31, 2009 pursuant to Section 624.315(a), FS



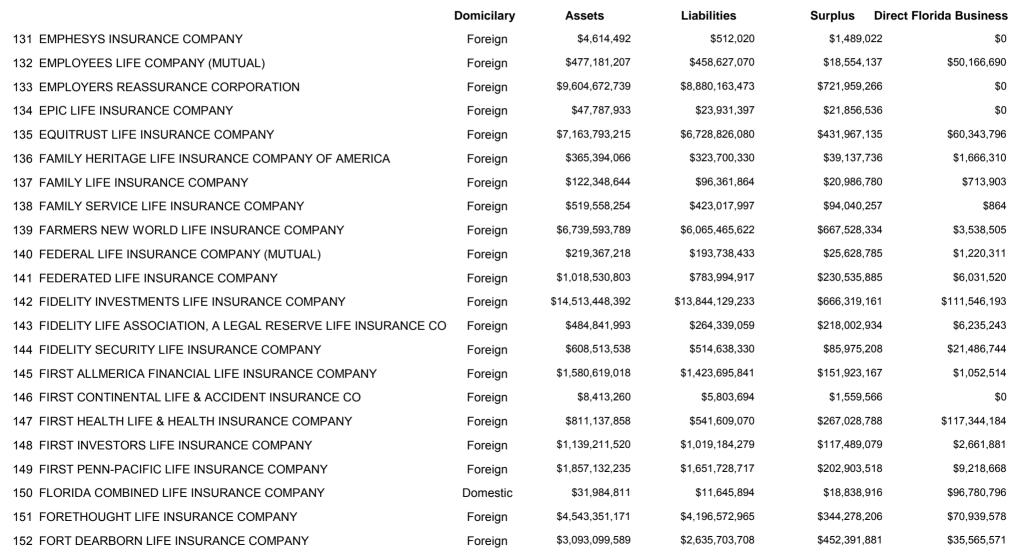
FINANCIAL STATEMENT ABSTRACT

as of December 31, 2009 pursuant to Section 624.315(a), FS



FINANCIAL STATEMENT ABSTRACT

as of December 31, 2009 pursuant to Section 624.315(a), FS



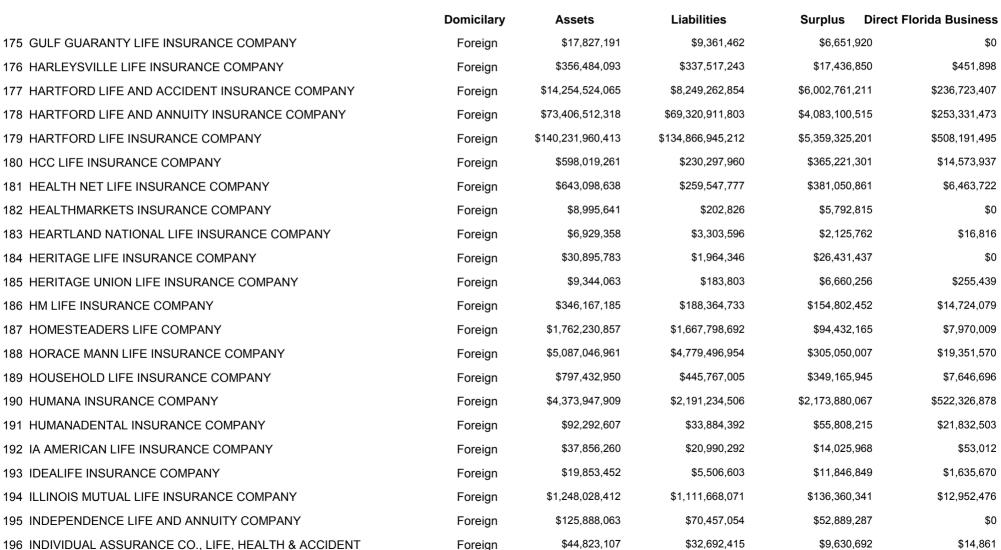
FINANCIAL STATEMENT ABSTRACT

as of December 31, 2009 pursuant to Section 624.315(a), FS



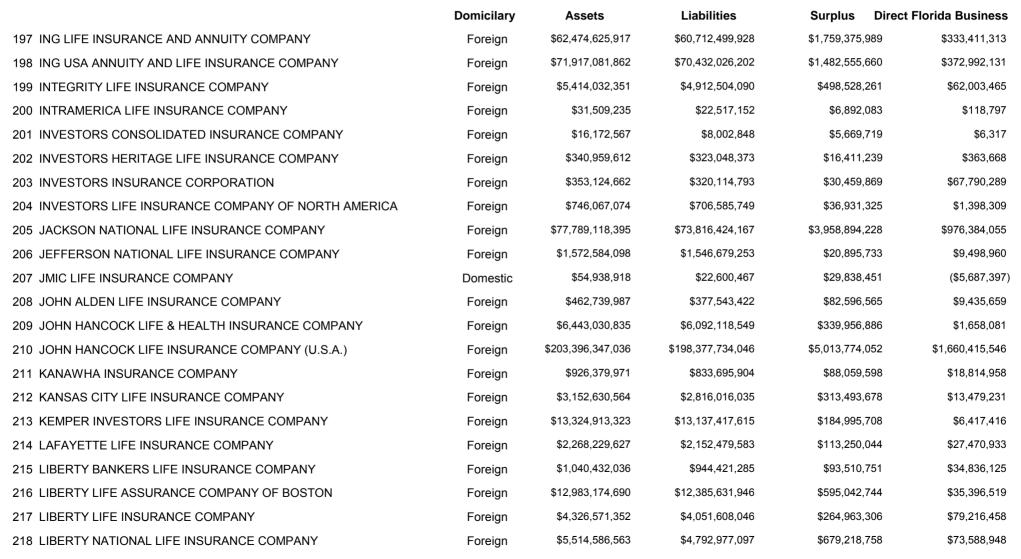
FINANCIAL STATEMENT ABSTRACT

as of December 31, 2009 pursuant to Section 624.315(a), FS



FINANCIAL STATEMENT ABSTRACT

as of December 31, 2009 pursuant to Section 624.315(a), FS



FINANCIAL STATEMENT ABSTRACT

as of December 31, 2009 pursuant to Section 624.315(a), FS

237 MEDAMERICA INSURANCE COMPANY OF FLORIDA

239 MEGA LIFE & HEALTH INSURANCE COMPANY

240 MEMBERS LIFE INSURANCE COMPANY

238 MEDICO INSURANCE COMPANY



\$11.906.227

\$113.108.848

\$643.825.828

\$54,336,726

\$8.150.965

\$68,439,866

\$408.733.161

\$32,771,419

Domestic

Foreign

Foreign

Foreign

\$2,422,933

\$25,150,651

\$40.315.813

\$74,482

\$3.740.258

\$39.668.982

\$232.592.667

\$16,565,307

FINANCIAL STATEMENT ABSTRACT

as of December 31, 2009 pursuant to Section 624.315(a), FS



	Domicilary	Assets	Liabilities	Surplus Di	rect Florida Business
241 MERIT LIFE INSURANCE CO.	Foreign	\$659,563,065	\$343,472,431	\$313,590,634	\$2,669,815
242 METLIFE INSURANCE COMPANY OF CONNECTICUT	Foreign	\$67,232,743,152	\$62,304,068,329	\$4,842,186,531	\$184,195,777
243 METLIFE INVESTORS INSURANCE COMPANY	Foreign	\$11,670,931,246	\$11,260,176,952	\$404,955,402	\$99,975,407
244 METLIFE INVESTORS USA INSURANCE COMPANY	Foreign	\$40,666,151,758	\$39,260,095,032	\$1,403,556,726	\$998,216,484
245 METROPOLITAN LIFE INSURANCE COMPANY	Foreign	\$289,575,343,528	\$276,941,488,594	\$12,628,910,267	\$1,261,305,561
246 METROPOLITAN TOWER LIFE INSURANCE COMPANY	Foreign	\$5,000,314,631	\$4,133,692,011	\$864,122,620	\$11,844,569
247 MIDLAND NATIONAL LIFE INSURANCE COMPANY	Foreign	\$26,496,853,601	\$25,104,984,613	\$1,389,319,549	\$196,859,683
248 MID-WEST NATIONAL LIFE INSURANCE COMPANY OF TN	Foreign	\$197,284,507	\$119,464,886	\$75,319,621	\$28,176,866
249 MIDWESTERN UNITED LIFE INSURANCE COMPANY	Foreign	\$243,674,116	\$140,808,708	\$100,365,408	\$146,180
250 MINNESOTA LIFE INSURANCE COMPANY	Foreign	\$22,800,080,352	\$21,058,458,292	\$1,736,622,060	\$229,013,687
251 MML BAY STATE LIFE INSURANCE COMPANY	Foreign	\$4,345,097,252	\$4,187,003,917	\$155,593,135	\$3,377,193
252 MOLINA HEALTHCARE INSURANCE COMPANY	Foreign	\$8,954,407	\$376,874	\$5,850,259	\$57,832
253 MONITOR LIFE INSURANCE COMPANY OF NEW YORK	Foreign	\$8,487,437	\$3,764,550	\$3,722,890	\$30,374
254 MONUMENTAL LIFE INSURANCE COMPANY	Foreign	\$34,727,977,801	\$33,291,391,418	\$1,426,449,233	\$121,119,190
255 MONY LIFE INSURANCE COMPANY	Foreign	\$9,181,460,525	\$8,452,755,016	\$726,205,509	\$16,657,723
256 MONY LIFE INSURANCE COMPANY OF AMERICA	Foreign	\$4,276,905,983	\$4,003,151,143	\$271,254,840	\$19,871,628
257 MOTORISTS LIFE INSURANCE COMPANY	Foreign	\$359,305,164	\$314,807,864	\$43,297,299	\$947,644
258 MTL INSURANCE COMPANY	Foreign	\$1,398,474,147	\$1,306,336,394	\$89,637,754	\$3,626,094
259 MUTUAL OF AMERICA LIFE INSURANCE COMPANY	Foreign	\$12,427,574,115	\$11,630,650,345	\$796,923,769	\$71,369,646
260 MUTUAL OF OMAHA INSURANCE COMPANY	Foreign	\$4,730,153,625	\$2,492,220,034	\$2,237,933,591	\$42,619,712
261 MUTUAL SAVINGS LIFE INSURANCE COMPANY	Foreign	\$439,466,586	\$405,643,058	\$31,730,101	\$277,420
262 NALIC LIFE INSURANCE COMPANY (PUERTO RICO)	Foreign	\$145,308,470	\$125,072,286	\$17,733,274	\$403,601

FINANCIAL STATEMENT ABSTRACT

as of December 31, 2009 pursuant to Section 624.315(a), FS



	Domicilary	Assets	Liabilities	Surplus	Direct Florida Business
263 NATIONAL BENEFIT LIFE INSURANCE COMPANY	Foreign	\$781,311,189	\$422,355,198	\$356,455,99	\$3,514,199
264 NATIONAL GUARDIAN LIFE INSURANCE COMPANY	Foreign	\$1,776,303,384	\$1,588,870,636	\$187,432,74	\$14,997,054
265 NATIONAL INTEGRITY LIFE INSURANCE COMPANY	Foreign	\$4,432,445,335	\$4,206,855,403	\$223,589,93	\$6,641,108
266 NATIONAL LIFE INSURANCE COMPANY	Foreign	\$8,501,197,080	\$7,366,994,483	\$1,131,702,59	\$38,208,671
267 NATIONAL SECURITY INSURANCE COMPANY	Foreign	\$43,883,533	\$34,757,733	\$7,625,79	\$122,406
268 NATIONAL TEACHERS ASSOCIATES LIFE INSURANCE CO.	Foreign	\$272,943,718	\$237,674,106	\$32,769,61	2 \$1,216,467
269 NATIONAL WESTERN LIFE INSURANCE COMPANY	Foreign	\$6,726,515,302	\$5,909,473,339	\$813,415,99	\$108,700,003
270 NATIONWIDE LIFE AND ANNUITY INSURANCE COMPANY	Foreign	\$5,243,361,034	\$5,029,849,347	\$210,871,68	\$34,194,072
271 NATIONWIDE LIFE INSURANCE COMPANY	Foreign	\$88,955,177,916	\$85,825,620,591	\$3,125,742,54	\$734,896,385
272 NEW ENGLAND LIFE INSURANCE COMPANY	Foreign	\$10,718,859,463	\$10,154,670,055	\$561,689,40	\$109,479,641
273 NEW ERA LIFE INSURANCE COMPANY	Foreign	\$320,051,562	\$274,826,889	\$42,724,67	3 \$3,420,720
274 NEW ERA LIFE INSURANCE COMPANY OF THE MIDWEST	Foreign	\$46,751,869	\$38,109,786	\$6,142,08	\$3 \$0
275 NEW YORK LIFE INSURANCE AND ANNUITY CORPORATION	Foreign	\$88,832,647,162	\$83,835,017,754	\$4,972,629,40	\$898,175,289
276 NEW YORK LIFE INSURANCE COMPANY	Foreign	\$117,835,521,372	\$104,149,253,503	\$13,686,267,86	\$251,019,235
277 NIPPON LIFE INSURANCE COMPANY OF AMERICA	Foreign	\$157,903,691	\$43,184,128	\$111,119,56	\$61,186
278 NORTH AMERICAN COMPANY FOR LIFE AND HEALTH INSURANCE	Foreign	\$9,117,525,515	\$8,470,136,868	\$644,888,64	\$136,927,699
279 NORTH CAROLINA MUTUAL LIFE INSURANCE COMPANY	Foreign	\$151,580,237	\$145,214,931	\$6,365,30	96 \$354,908
280 NORTHWESTERN LONG TERM CARE INSURANCE COMPANY	Foreign	\$528,230,845	\$456,827,892	\$68,902,95	\$10,592,973
281 NORTHWESTERN MUTUAL LIFE INSURANCE COMPANY	Foreign	\$166,746,623,785	\$154,344,063,510	\$12,402,560,27	5 \$601,860,428
282 NYLIFE INSURANCE COMPANY OF ARIZONA	Foreign	\$193,203,913	\$138,690,035	\$52,013,87	78 \$4,421,224
283 OCCIDENTAL LIFE INSURANCE COMPANY OF N CAROLINA	Foreign	\$261,452,895	\$228,528,711	\$30,424,18	\$1,813,497
284 OHIO NATIONAL LIFE ASSURANCE CORPORATION	Foreign	\$2,886,948,295	\$2,609,104,740	\$268,243,54	9 \$30,000,155

FINANCIAL STATEMENT ABSTRACT

as of December 31, 2009 pursuant to Section 624.315(a), FS

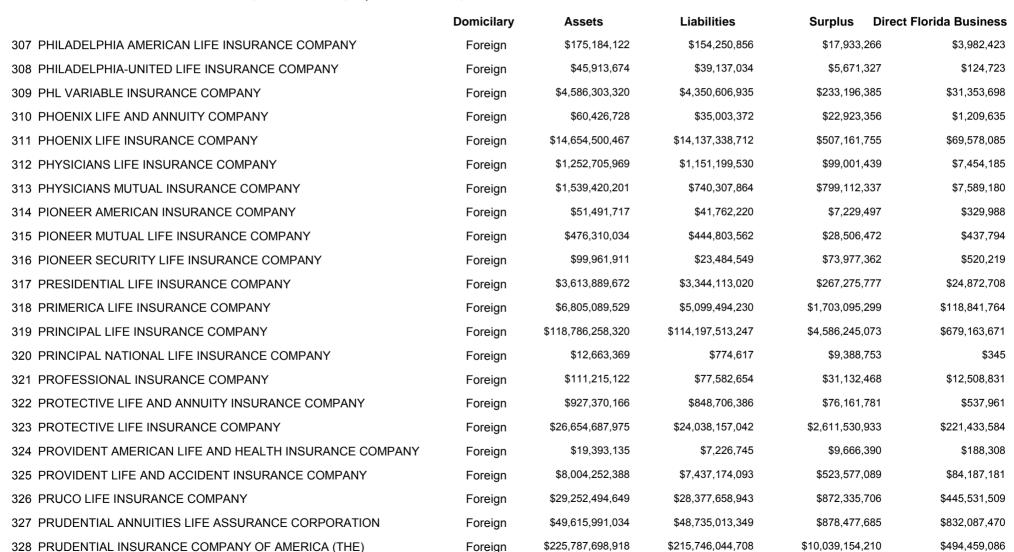


	Domicilary	Assets	Liabilities	Surplus D	irect Florida Business
285 OHIO NATIONAL LIFE INSURANCE COMPANY	Foreign	\$15,785,003,597	\$14,968,288,031	\$806,715,566	\$222,337,273
286 OHIO STATE LIFE INSURANCE COMPANY (THE)	Foreign	\$12,174,370	\$3,891,911	\$5,782,459	\$3,665,578
287 OLD AMERICAN INSURANCE COMPANY	Foreign	\$239,743,574	\$219,963,314	\$15,780,262	\$1,514,371
288 OLD REPUBLIC LIFE INSURANCE COMPANY	Foreign	\$151,874,411	\$110,835,762	\$38,538,649	\$1,707,464
289 OLD UNITED LIFE INSURANCE COMPANY	Foreign	\$73,528,680	\$33,373,616	\$37,655,064	\$49,608
290 OM FINANCIAL LIFE INSURANCE COMPANY	Foreign	\$16,742,276,600	\$15,925,901,332	\$813,375,268	\$121,676,223
291 OXFORD LIFE INSURANCE COMPANY	Foreign	\$501,598,684	\$367,732,100	\$131,366,584	\$1,261,823
292 OZARK NATIONAL LIFE INSURANCE COMPANY	Foreign	\$642,878,407	\$535,575,952	\$99,277,455	\$526,545
293 PACIFIC LIFE & ANNUITY COMPANY	Foreign	\$3,539,136,077	\$3,168,150,037	\$368,086,041	\$5,682,938
294 PACIFIC LIFE INSURANCE COMPANY	Foreign	\$94,738,486,862	\$89,732,544,621	\$4,975,942,242	\$707,981,180
295 PACIFICARE LIFE AND HEALTH INSURANCE COMPANY	Foreign	\$745,708,546	\$65,251,857	\$677,456,689	\$2,980,263
296 PAN-AMERICAN ASSURANCE COMPANY	Foreign	\$23,772,413	\$6,467,818	\$14,804,595	\$5,544,430
297 PAN-AMERICAN ASSURANCE COMPANY INTERNATIONAL, INC.	Alien	\$1,567,656	\$34,119	\$1,533,537	\$0
298 PAN-AMERICAN LIFE INSURANCE COMPANY	Foreign	\$1,515,357,931	\$1,255,912,030	\$254,445,902	\$7,572,437
299 PARK AVENUE LIFE INSURANCE COMPANY	Foreign	\$419,366,478	\$263,138,411	\$153,728,067	\$89,846
300 PARKER CENTENNIAL ASSURANCE COMPANY	Foreign	\$68,625,035	\$27,560,219	\$38,564,817	\$0
301 PAUL REVERE LIFE INSURANCE COMPANY	Foreign	\$4,744,807,086	\$4,294,318,916	\$440,688,170	\$19,282,835
302 PAUL REVERE VARIABLE ANNUITY INSURANCE COMPANY	Foreign	\$49,141,733	\$17,365,956	\$29,275,777	\$239,690
303 PENN INSURANCE AND ANNUITY COMPANY	Foreign	\$1,092,165,840	\$988,574,764	\$101,091,076	\$4,414,293
304 PENN MUTUAL LIFE INSURANCE COMPANY	Foreign	\$10,939,522,821	\$9,575,188,058	\$1,364,334,763	\$86,833,735
305 PENNSYLVANIA LIFE INSURANCE COMPANY	Foreign	\$901,412,245	\$640,411,680	\$256,405,965	\$119,073,767
306 PERICO LIFE INSURANCE COMPANY	Foreign	\$78,626,261	\$28,846,233	\$47,280,028	\$869,295

FINANCIAL STATEMENT ABSTRACT

as of December 31, 2009 pursuant to Section 624.315(a), FS

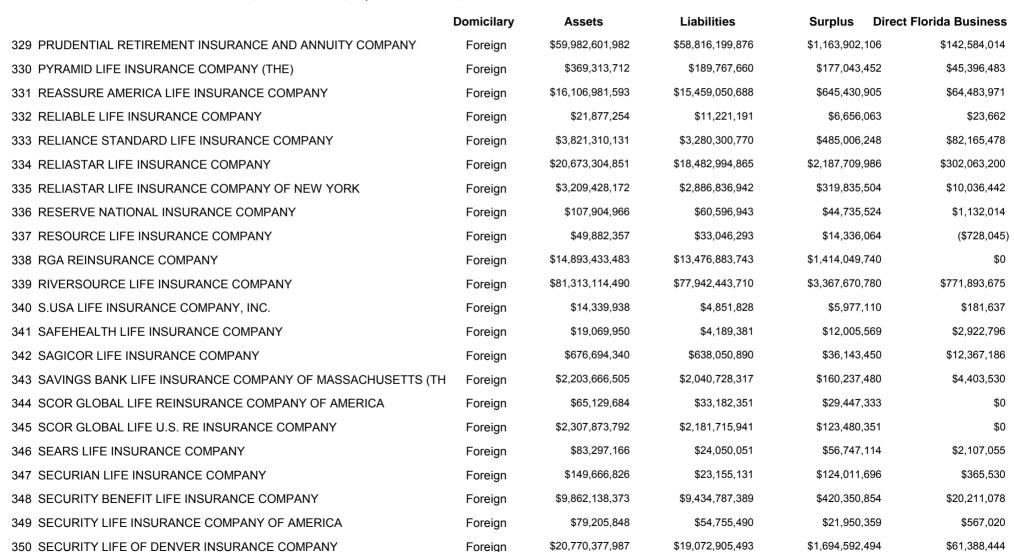
source: CY2009 Annual Statement - Exhibit of Assets. Exhibit of Liabilities. Surplus and Other Funds, and Schedule T - Exhibit of Premiums Written



LIFE & HEALTH (ANNUITY)

FINANCIAL STATEMENT ABSTRACT

as of December 31, 2009 pursuant to Section 624.315(a), FS



FINANCIAL STATEMENT ABSTRACT

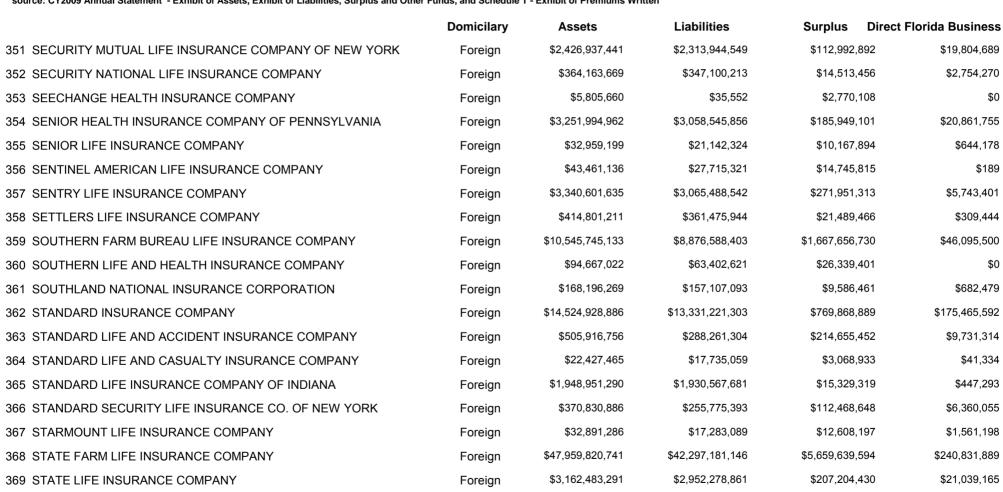
as of December 31, 2009 pursuant to Section 624.315(a), FS

370 STATE MUTUAL INSURANCE COMPANY

372 STONEBRIDGE LIFE INSURANCE COMPANY

371 STERLING INVESTORS LIFE INSURANCE COMPANY

source: CY2009 Annual Statement - Exhibit of Assets. Exhibit of Liabilities. Surplus and Other Funds, and Schedule T - Exhibit of Premiums Written



Foreign

Foreign

Foreign

\$392.820.720

\$20,402,944

\$2,024,829,368

\$362,926,832

\$13.046.703

\$1,842,688,054

\$29.893.888

\$4.856.241

\$179,641,314

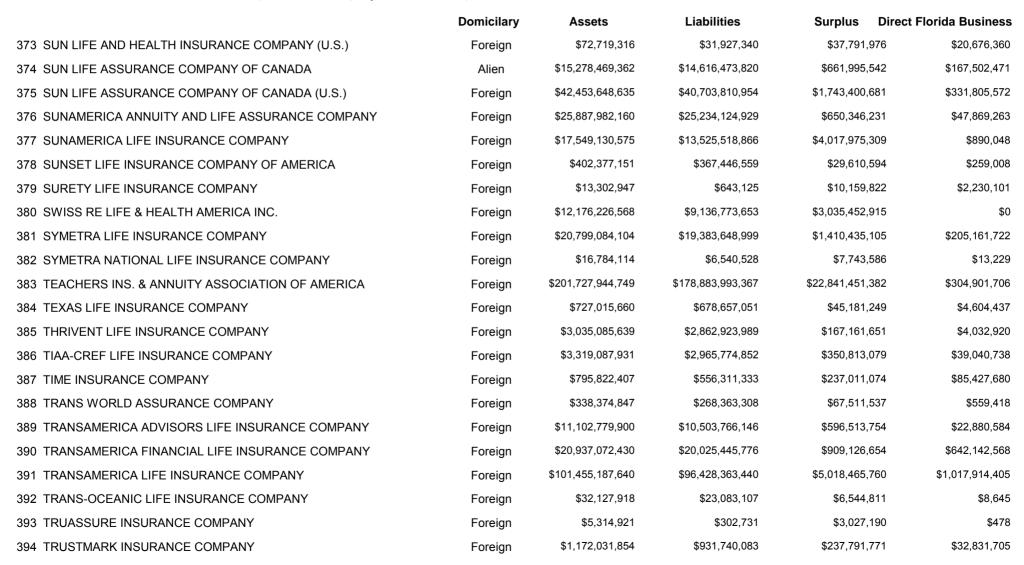
\$7.792.770

\$1,330,486

\$29,248,943

FINANCIAL STATEMENT ABSTRACT

as of December 31, 2009 pursuant to Section 624.315(a), FS



FINANCIAL STATEMENT ABSTRACT

as of December 31, 2009 pursuant to Section 624.315(a), FS

413 UNITED OF OMAHA LIFE INSURANCE COMPANY

414 UNITED SECURITY ASSURANCE COMPANY OF PENNSYLVANIA

415 UNITED STATES LIFE INSURANCE COMPANY IN CITY OF NY

416 UNITED TEACHER ASSOCIATES INSURANCE COMPANY

source: CY2009 Annual Statement - Exhibit of Assets. Exhibit of Liabilities. Surplus and Other Funds, and Schedule T - Exhibit of Premiums Written



\$14.037.295.085

\$106.357.903

\$5,318,059,136

\$736,877,932

\$12,792,156,330

\$85.912.841

\$4.829.166.816

\$670,633,271

Foreign

Foreign

Foreign

Foreign

\$195.587.801

\$2.933.629

\$39.905.219

\$11,443,865

\$1,236,138,755

\$17.945.059

\$484.931.004

\$63,744,656

FINANCIAL STATEMENT ABSTRACT

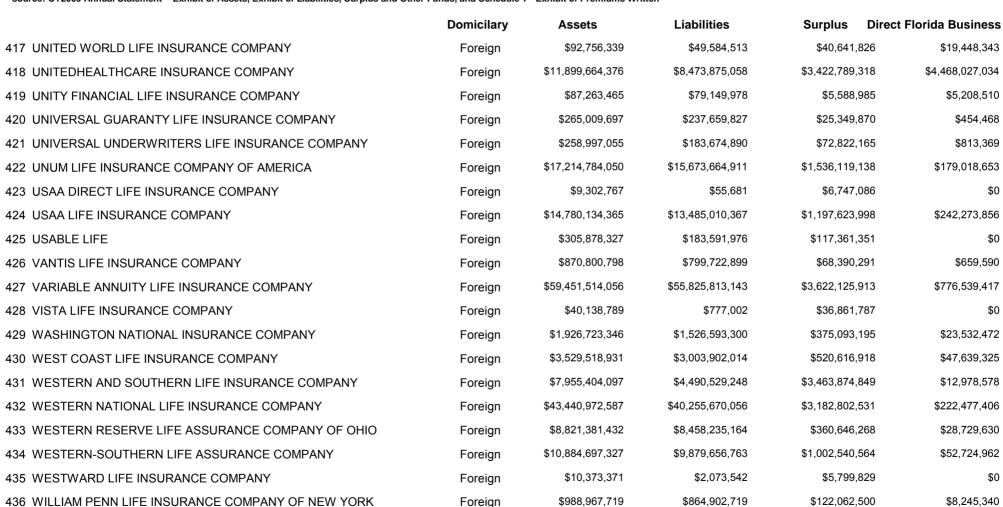
437 WILTON REASSURANCE LIFE COMPANY OF NEW YORK

438 WORLD CORP INSURANCE COMPANY

as of December 31, 2009

pursuant to Section 624.315(a), FS

source: CY2009 Annual Statement - Exhibit of Assets, Exhibit of Liabilities, Surplus and Other Funds, and Schedule T - Exhibit of Premiums Written



LIFE & HEALTH (ANNUITY)

\$1,182,495,542

\$22,983,536

\$1.087.237.325

\$819.830

\$92,755,724

\$16.717.010

\$3.563.396

\$5,427

Foreign

Foreign

FINANCIAL STATEMENT ABSTRACT

as of December 31, 2009 pursuant to Section 624.315(a), FS

	Domicilary	Assets	Liabilities	Surplus Direct FI	orida Business
439 WORLD INSURANCE COMPANY	Foreign	\$251,900,327	\$144,799,009	\$104,601,318	\$6,355,874
440 XL LIFE INSURANCE AND ANNUITY COMPANY	Foreign	\$67,031,545	\$47,678,476	\$14,353,067	(\$689)
441 ZALE LIFE INSURANCE COMPANY	Foreign	\$11,005,962	\$2,401,633	\$6,104,329	\$158,785



FINANCIAL STATEMENT ABSTRACT

as of December 31, 2009 pursuant to Section 624.315(a), FS

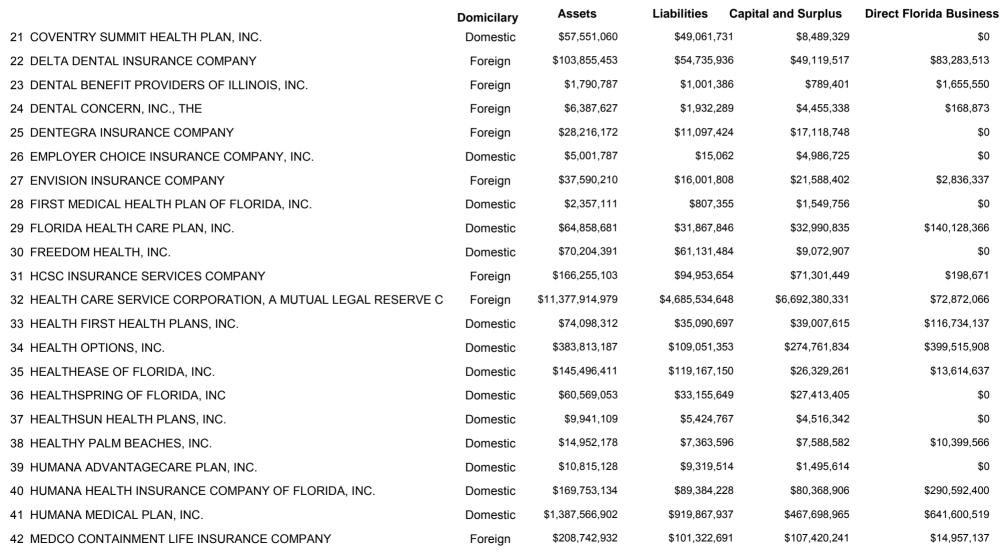


	Domicilary	Assets	Liabilities	Capital and Surplus	Direct Florida Business
HEALTH			Total Direct E	Business \$11	1,830,128,244
1 ACCENDO INSURANCE COMPANY	Foreign	\$259,019,378	\$190,702,33	38 \$68,317,040	\$75,256,418
2 AETNA HEALTH INC.	Domestic	\$372,445,647	\$224,372,89	96 \$148,072,751	\$1,961,271,150
3 AETNA HEALTH INSURANCE COMPANY	Foreign	\$40,794,984	\$23,605,77	74 \$17,189,210	\$0
4 AHF MCO OF FLORIDA, INC.	Domestic	\$4,892,481	\$3,063,7	10 \$1,828,771	\$0
5 AMERICAN SPECIALTY HEALTH INSURANCE COMPANY	Foreign	\$8,198,027	\$675,96	\$7,522,066	\$0
6 AMERIGROUP FLORIDA, INC.	Domestic	\$148,016,132	\$99,368,77	74 \$48,647,358	\$85,227,215
7 AMFIRST INSURANCE COMPANY	Foreign	\$10,805,079	\$4,055,40	02 \$6,749,677	\$13,401
8 AVAHEALTH, INC.	Domestic	\$11,539,219	\$11,530,3	70 \$8,849	\$16,238,306
9 AVMED, INC.	Domestic	\$371,955,126	\$181,950,79	94 \$190,004,332	\$726,703,532
10 BLUE CROSS & BLUE SHIELD OF FLORIDA, INC.	Domestic	\$4,743,540,363	\$2,651,653,99	98 \$2,091,886,365	\$4,358,813,324
11 BUPA INSURANCE LIMITED COMPANY	Alien	\$51,528,190	:	\$0 \$51,528,190	\$0
12 CAPITAL HEALTH PLAN, INC.	Domestic	\$319,517,428	\$99,063,53	30 \$220,453,897	\$426,773,940
13 CAREPLUS HEALTH PLANS, INC.	Domestic	\$252,146,996	\$152,343,18	\$99,803,809	\$0
14 CIGNA DENTAL HEALTH OF FLORIDA, INC.	Domestic	\$6,346,654	\$2,080,33	31 \$4,266,323	\$37,143,334
15 CIGNA HEALTHCARE OF FLORIDA, INC.	Domestic	\$17,504,058	\$7,454,5°	13 \$10,049,545	\$25,430,033
16 CITRUS HEALTH CARE, INC.	Domestic	\$47,777,319	\$42,684,53	39 \$5,092,780	\$1,009,227
17 COMPBENEFITS COMPANY	Domestic	\$37,582,273	\$18,989,43	30 \$18,592,843	\$120,097,403
18 COVENTRY HEALTH AND LIFE INSURANCE COMPANY	Foreign	\$871,964,473	\$483,238,30	03 \$388,726,171	\$30,648,519
19 COVENTRY HEALTH CARE OF FLORIDA, INC.	Domestic	\$151,162,755	\$117,299,3	\$33,863,384	\$636,616,968
20 COVENTRY HEALTH PLAN OF FLORIDA, INC.	Domestic	\$88,290,058	\$58,193,67	76 \$30,096,382	\$112,132,315

FINANCIAL STATEMENT ABSTRACT

as of December 31, 2009

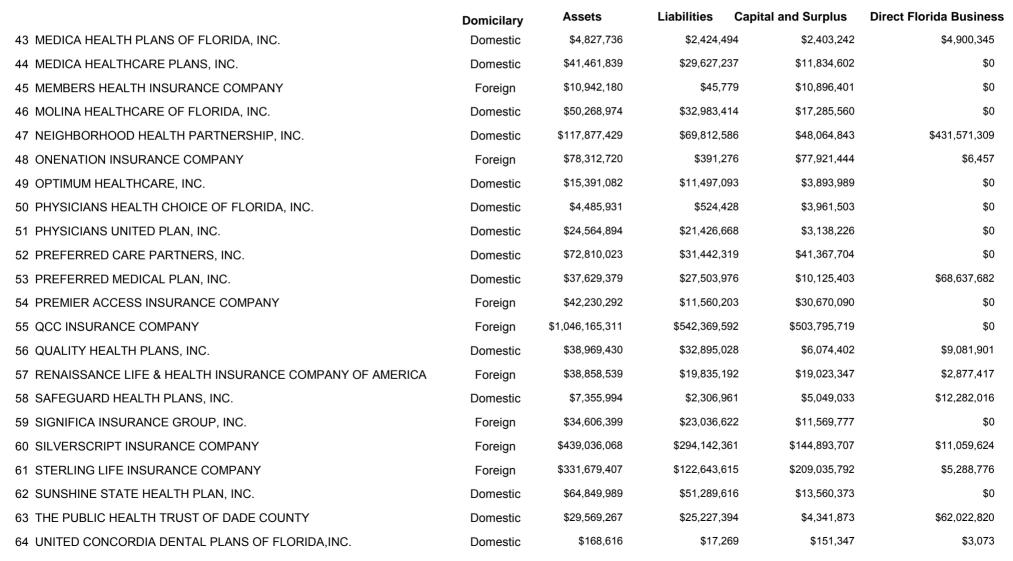
pursuant to Section 624.315(a), FS



FINANCIAL STATEMENT ABSTRACT

as of December 31, 2009

pursuant to Section 624.315(a), FS





FINANCIAL STATEMENT ABSTRACT

as of December 31, 2009 pursuant to Section 624.315(a), FS

	Domicilary	Assets	Liabilities Ca	pital and Surplus	Direct Florida Business	
65 UNITED CONCORDIA INSURANCE COMPANY	Foreign	\$59,002,803	\$18,900,072	\$40,102,731	\$26,820,325	
66 UNITEDHEALTHCARE OF FLORIDA, INC.	Domestic	\$316,534,763	\$215,335,108	\$101,199,655	\$654,413,699	
67 UNIVERSAL HEALTH CARE INSURANCE COMPANY, INC.	Domestic	\$79,354,654	\$15,890,446	\$63,464,208	\$0	
68 UNIVERSAL HEALTH CARE, INC.	Domestic	\$78,918,811	\$48,496,210	\$30,422,601	\$368,491	
69 VISION SERVICE PLAN INSURANCE COMPANY	Foreign	\$54,868,969	\$16,762,753	\$38,106,216	\$30,349,806	
70 WELLCARE HEALTH INSURANCE OF ARIZONA, INC.	Foreign	\$223,835,826	\$170,538,345	\$53,297,481	\$0	
71 WELLCARE OF FLORIDA, INC.	Domestic	\$303,520,799	\$231,984,503	\$71,536,296	\$60,689,493	
72 WELLCARE PRESCRIPTION INSURANCE, INC.	Domestic	\$222,430,526	\$122,995,823	\$99,434,703	\$47,822,245	



FINANCIAL STATEMENT ABSTRACT

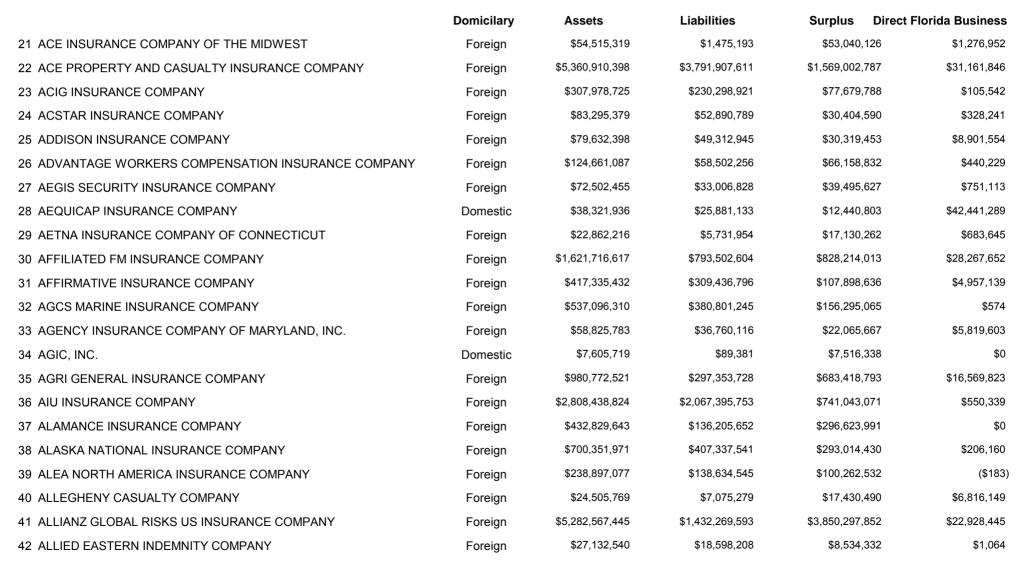
as of December 31, 2009 pursuant to Section 624.315(a), FS



	Domicilary	Assets	Liabilities	Surplus	Direct Florida Business
PROPERTY & CASUALTY			Total Direct Business	\$30,	155,330,610
1 21ST CENTURY CENTENNIAL INSURANCE COMPANY	Foreign	\$646,250,267	\$254,552,518	\$391,697,74	9 \$36,572,056
2 21ST CENTURY INDEMNITY INSURANCE COMPANY	Foreign	\$60,097,939	\$25,129,297	\$34,968,64	\$7,461,053
3 21ST CENTURY INSURANCE COMPANY OF CALIFORNIA	Foreign	\$1,072,387,204	\$270,354,538	\$802,032,66	\$7,789,540
4 21ST CENTURY NATIONAL INSURANCE COMPANY	Foreign	\$32,702,402	\$12,806,597	\$19,895,80	\$10,667,082
5 21ST CENTURY NORTH AMERICA INSURANCE COMPANY	Foreign	\$1,780,744,325	\$1,319,451,957	\$461,292,36	\$42,110,832
6 21ST CENTURY PREFERRED INSURANCE COMPANY	Foreign	\$58,736,824	\$25,460,078	\$33,276,74	\$14,894,494
7 21ST CENTURY PREMIER INSURANCE COMPANY	Foreign	\$308,869,528	\$126,725,273	\$182,144,25	\$4,305,356
8 21ST CENTURY SECURITY INSURANCE COMPANY	Foreign	\$261,588,943	\$101,329,683	\$160,259,26	\$41,750,249
9 ACA FINANCIAL GUARANTY CORPORATION	Foreign	\$463,463,937	\$326,007,550	\$137,456,38	\$101,460
10 ACA HOME INSURANCE CORP.	Domestic	\$18,816,599	\$3,455,092	\$15,361,50	\$10,491,755
11 ACCEPTANCE INDEMNITY INSURANCE COMPANY	Foreign	\$130,787,297	\$59,067,774	\$71,719,52	\$8,947,570
12 ACCESS INSURANCE COMPANY	Foreign	\$91,035,429	\$70,177,252	\$20,858,17	77 \$116,930
13 ACCIDENT FUND GENERAL INSURANCE COMPANY	Foreign	\$112,975,085	\$77,890,452	\$35,084,63	\$26,249
14 ACCIDENT FUND INSURANCE COMPANY OF AMERICA	Foreign	\$2,131,829,566	\$1,441,906,998	\$689,922,56	\$791,274
15 ACCIDENT FUND NATIONAL INSURANCE COMPANY	Foreign	\$188,872,762	\$132,483,068	\$56,389,69	\$31,282
16 ACCIDENT INSURANCE COMPANY, INC.	Foreign	\$37,209,373	\$26,016,626	\$11,192,74	\$1,667,896
17 ACCREDITED SURETY AND CASUALTY COMPANY, INC.	Domestic	\$24,222,421	\$6,089,654	\$18,132,76	\$1,641,413
18 ACE AMERICAN INSURANCE COMPANY	Foreign	\$8,702,696,982	\$6,691,899,504	\$2,010,797,47	8 \$232,058,419
19 ACE FIRE UNDERWRITERS INSURANCE COMPANY	Foreign	\$98,252,187	\$34,402,415	\$63,849,77	2 \$3,654,327
20 ACE INDEMNITY INSURANCE COMPANY	Foreign	\$35,417,124	\$18,678,749	\$16,738,37	5 \$0

FINANCIAL STATEMENT ABSTRACT

as of December 31, 2009 pursuant to Section 624.315(a), FS

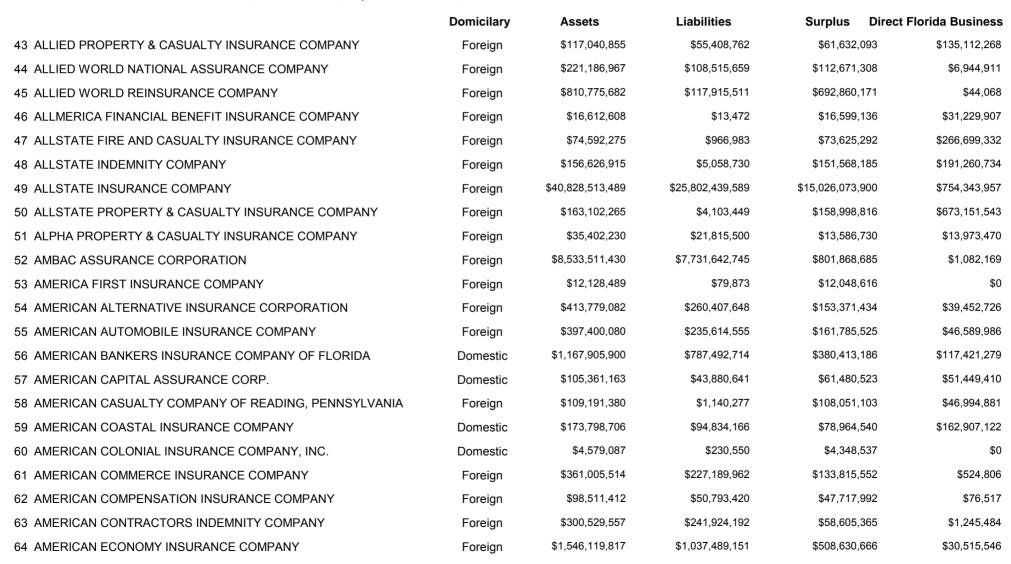


FINANCIAL STATEMENT ABSTRACT

as of December 31, 2009

pursuant to Section 624.315(a), FS

source: CY2009 Annual Statement - Exhibit of Assets, Exhibit of Liabilities, Surplus and Other Funds, and Schedule T - Exhibit of Premiums Written

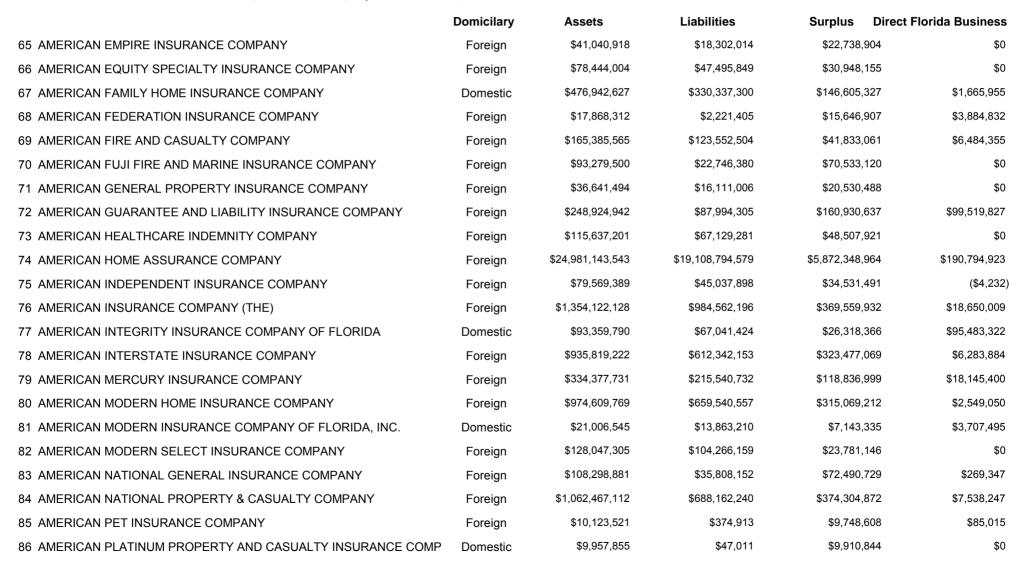


FINANCIAL STATEMENT ABSTRACT

as of December 31, 2009

pursuant to Section 624.315(a), FS

source: CY2009 Annual Statement - Exhibit of Assets, Exhibit of Liabilities, Surplus and Other Funds, and Schedule T - Exhibit of Premiums Written



FINANCIAL STATEMENT ABSTRACT

as of December 31, 2009

106 AMERISURE INSURANCE COMPANY

107 AMERISURE MUTUAL INSURANCE COMPANY

108 AMERISURE PARTNERS INSURANCE COMPANY

pursuant to Section 624.315(a), FS

source: CY2009 Annual Statement - Exhibit of Assets, Exhibit of Liabilities, Surplus and Other Funds, and Schedule T - Exhibit of Premiums Written



PROPERTY & CASUALTY

Foreign

Foreign

Foreign

\$634.535.856

\$1,712,355,505

\$54,604,245

\$443.017.145

\$1,091,994,601

\$43,855,282

\$191.518.711

\$620.360.904

\$10,748,963

\$93.299.871

\$43.801.763

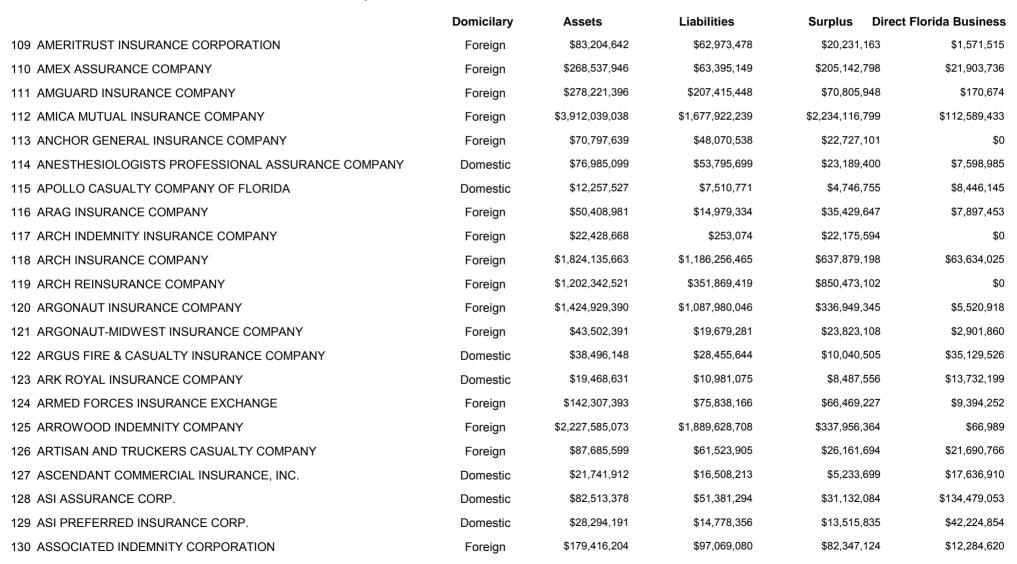
\$0

FINANCIAL STATEMENT ABSTRACT

as of December 31, 2009

pursuant to Section 624.315(a), FS

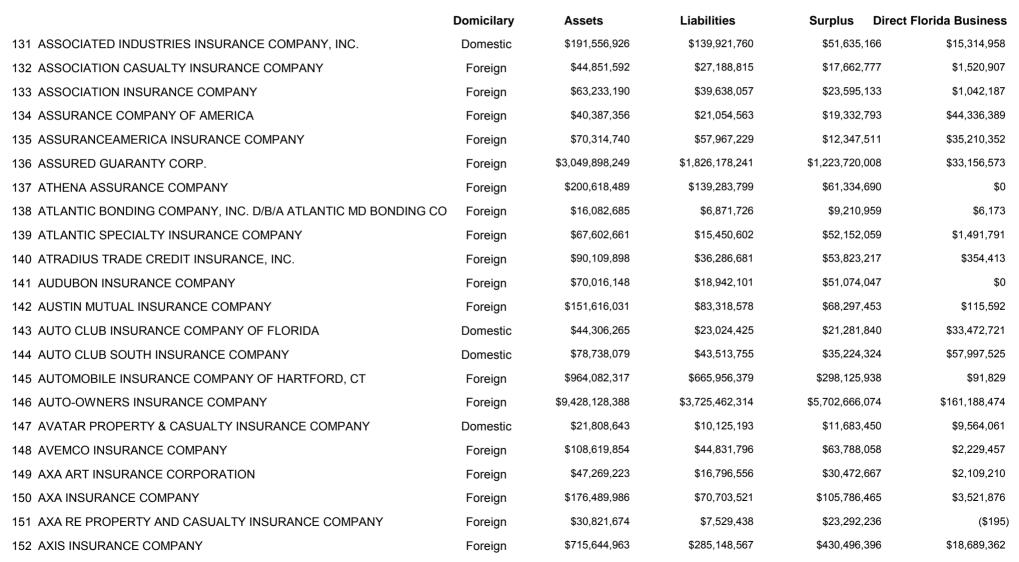
source: CY2009 Annual Statement - Exhibit of Assets, Exhibit of Liabilities, Surplus and Other Funds, and Schedule T - Exhibit of Premiums Written



FINANCIAL STATEMENT ABSTRACT

as of December 31, 2009 pursuant to Section 624.315(a), FS

source: CY2009 Annual Statement - Exhibit of Assets. Exhibit of Liabilities. Surplus and Other Funds, and Schedule T - Exhibit of Premiums Written

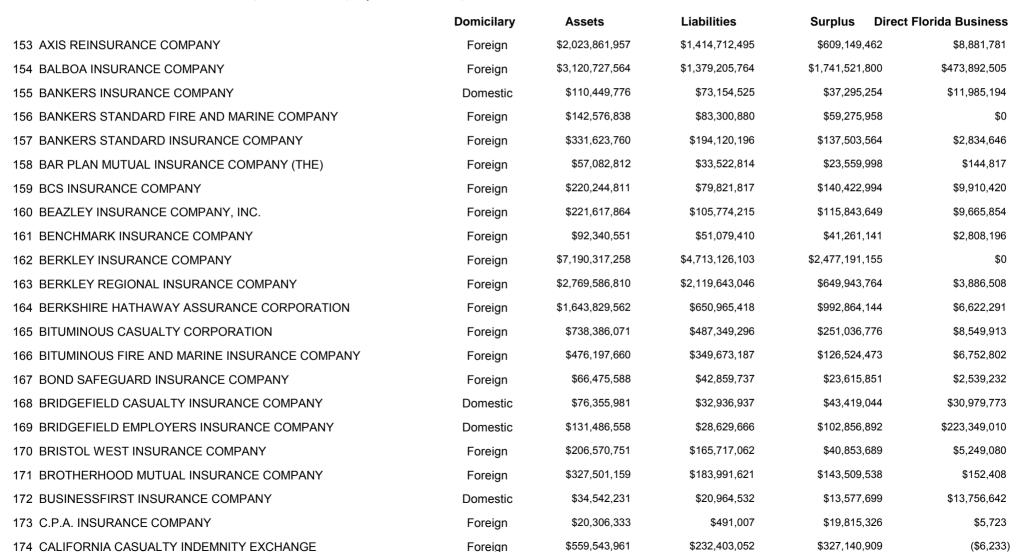


FINANCIAL STATEMENT ABSTRACT

as of December 31, 2009

pursuant to Section 624.315(a), FS

source: CY2009 Annual Statement - Exhibit of Assets, Exhibit of Liabilities, Surplus and Other Funds, and Schedule T - Exhibit of Premiums Written

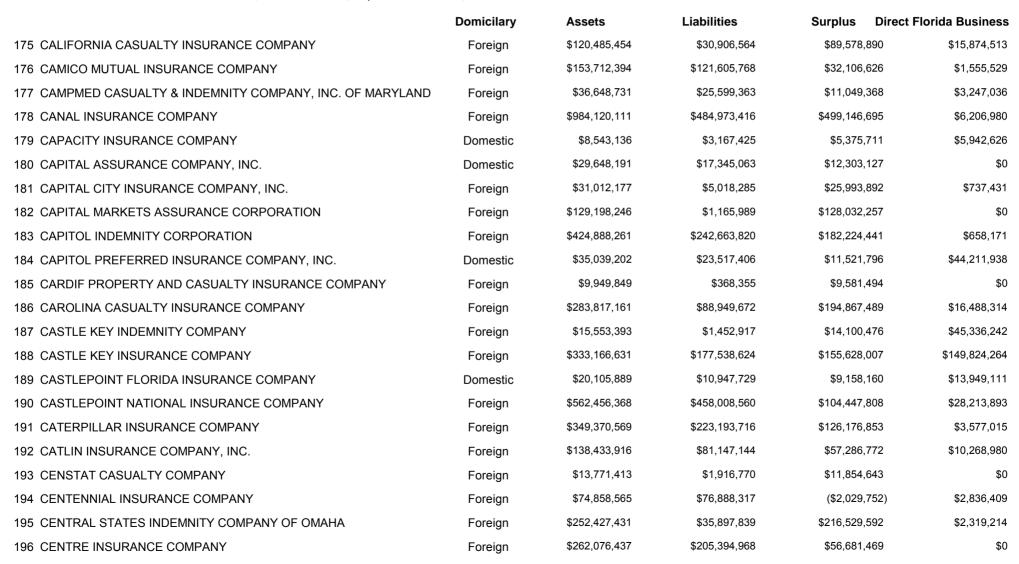


FINANCIAL STATEMENT ABSTRACT

as of December 31, 2009

pursuant to Section 624.315(a), FS

source: CY2009 Annual Statement - Exhibit of Assets, Exhibit of Liabilities, Surplus and Other Funds, and Schedule T - Exhibit of Premiums Written

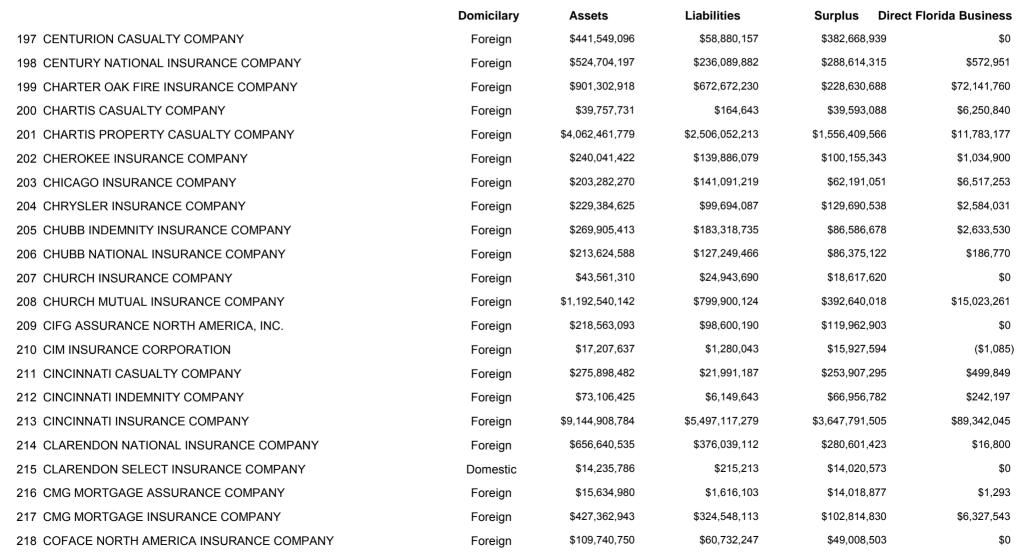


FINANCIAL STATEMENT ABSTRACT

as of December 31, 2009

pursuant to Section 624.315(a), FS

source: CY2009 Annual Statement - Exhibit of Assets, Exhibit of Liabilities, Surplus and Other Funds, and Schedule T - Exhibit of Premiums Written



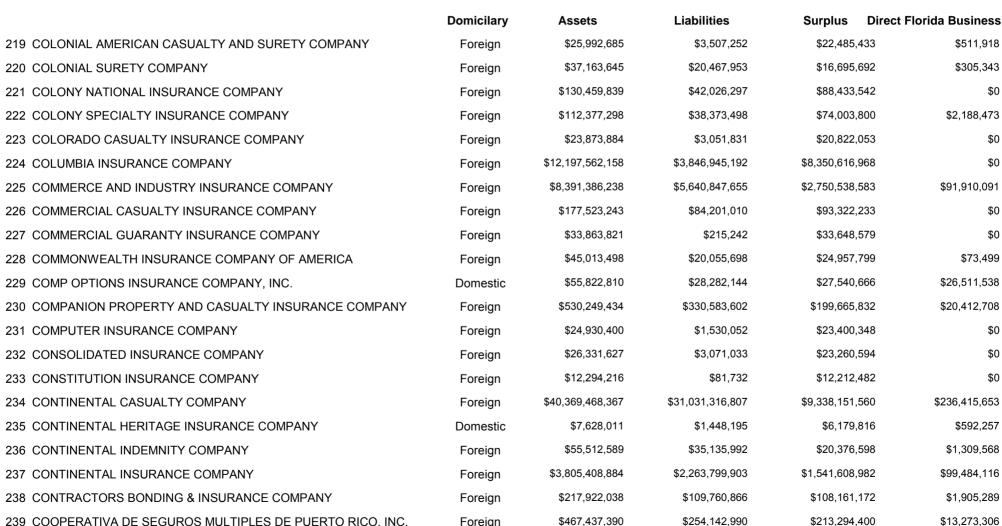
FINANCIAL STATEMENT ABSTRACT

as of December 31, 2009

240 CORAL INSURANCE COMPANY

pursuant to Section 624.315(a), FS

source: CY2009 Annual Statement - Exhibit of Assets, Exhibit of Liabilities, Surplus and Other Funds, and Schedule T - Exhibit of Premiums Written



PROPERTY & CASUALTY

Domestic

\$3,947,348

\$5,120,503

(\$1,173,155)

(\$4,322,205)

FINANCIAL STATEMENT ABSTRACT

as of December 31, 2009 pursuant to Section 624.315(a), FS

source: CY2009 Annual Statement - Exhibit of Assets, Exhibit of Liabilities, Surplus and Other Funds, and Schedule T - Exhibit of Premiums Written



	Domicilary	Assets	Liabilities	Surplus Direc	t Florida Business
241 CORNERSTONE NATIONAL INSURANCE COMPANY	Foreign	\$56,607,661	\$43,118,514	\$13,489,147	\$3,874,910
242 COTTON STATES MUTUAL INSURANCE COMPANY	Foreign	\$243,833,581	\$179,890,668	\$63,942,913	\$44,223,696
243 COUNTRY CASUALTY INSURANCE COMPANY	Foreign	\$74,026,244	\$11,900,292	\$62,125,952	\$0
244 COUNTRY MUTUAL INSURANCE COMPANY	Foreign	\$3,533,574,907	\$1,975,385,594	\$1,558,189,313	\$0
245 COUNTRY PREFERRED INSURANCE COMPANY	Foreign	\$105,625,128	\$88,302,420	\$17,322,708	\$0
246 COURTESY INSURANCE COMPANY	Domestic	\$448,773,675	\$286,834,290	\$161,939,385	\$113,418,611
247 CRANBROOK INSURANCE COMPANY	Foreign	\$33,837,682	\$15,297,814	\$18,539,868	\$27,444
248 CRUM & FORSTER INDEMNITY COMPANY	Foreign	\$36,061,618	\$22,517,679	\$13,543,939	\$3,268,750
249 CUMIS INSURANCE SOCIETY, INC.	Foreign	\$1,254,390,561	\$832,187,452	\$422,203,109	\$25,402,465
250 CYPRESS PROPERTY & CASUALTY INSURANCE COMPANY	Domestic	\$102,261,699	\$54,858,814	\$47,402,885	\$60,680,082
251 DAILY UNDERWRITERS OF AMERICA	Foreign	\$34,526,634	\$10,945,629	\$23,581,005	\$2,618,911
252 DAIRYLAND INSURANCE COMPANY	Foreign	\$1,143,390,796	\$675,666,287	\$467,724,510	\$20,410,021
253 DAKOTA TRUCK UNDERWRITERS	Foreign	\$79,921,772	\$53,678,185	\$26,243,587	\$0
254 DARWIN NATIONAL ASSURANCE COMPANY	Foreign	\$700,837,662	\$417,544,050	\$283,293,612	\$7,364,512
255 DEALERS ASSURANCE COMPANY	Foreign	\$61,463,551	\$24,866,383	\$36,597,168	\$1,642,874
256 DEERBROOK INSURANCE COMPANY	Foreign	\$22,726,057	\$143,538	\$22,582,518	\$4,719,037
257 DEERFIELD INSURANCE COMPANY	Foreign	\$61,534,081	\$17,565,084	\$43,968,997	\$1,971
258 DELOS INSURANCE COMPANY	Foreign	\$601,208,741	\$385,206,818	\$216,001,923	\$14,575,729
259 DEPOSITORS INSURANCE COMPANY	Foreign	\$63,905,354	\$29,752,176	\$34,153,178	\$163,628,914
260 DEVELOPERS SURETY AND INDEMNITY COMPANY	Foreign	\$127,203,320	\$48,291,214	\$78,912,106	\$6,330,617
261 DIAMOND STATE INSURANCE COMPANY	Foreign	\$189,429,385	\$76,897,463	\$112,531,922	\$4,301,770
262 DIRECT GENERAL INSURANCE COMPANY	Foreign	\$340,211,242	\$228,352,539	\$111,858,703	\$165,804,038

FINANCIAL STATEMENT ABSTRACT

as of December 31, 2009

pursuant to Section 624.315(a), FS

source: CY2009 Annual Statement - Exhibit of Assets, Exhibit of Liabilities, Surplus and Other Funds, and Schedule T - Exhibit of Premiums Written

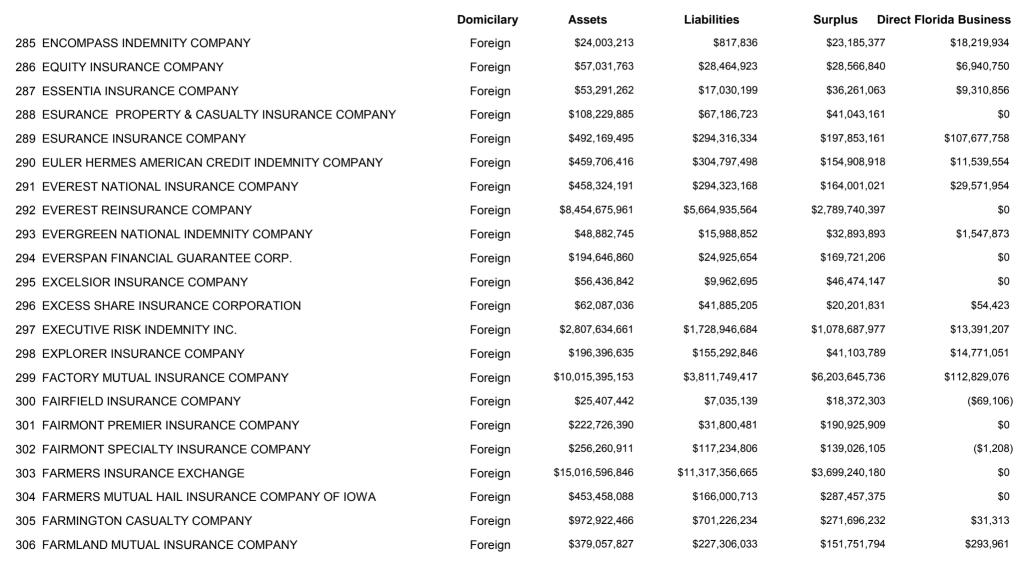


FINANCIAL STATEMENT ABSTRACT

as of December 31, 2009

pursuant to Section 624.315(a), FS

source: CY2009 Annual Statement - Exhibit of Assets, Exhibit of Liabilities, Surplus and Other Funds, and Schedule T - Exhibit of Premiums Written

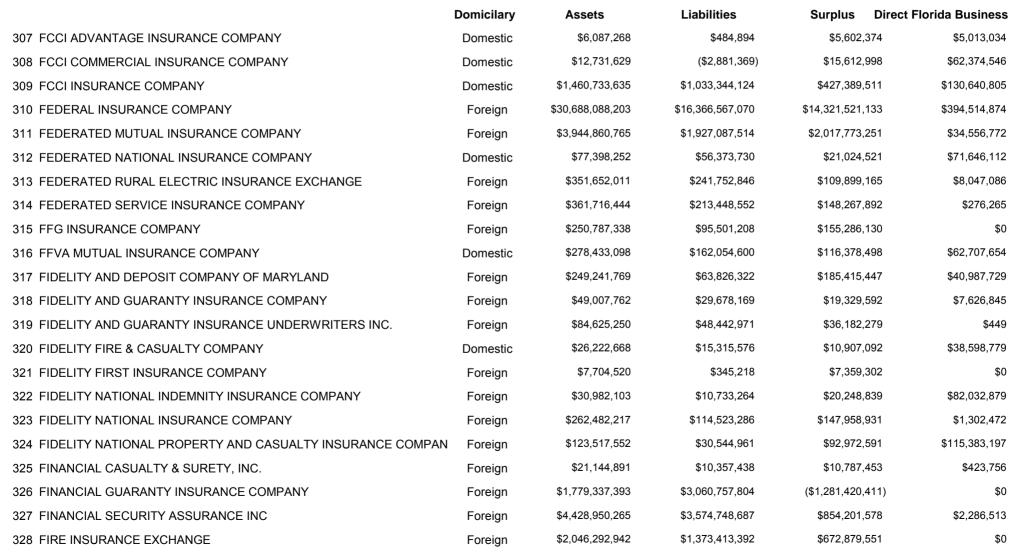


FINANCIAL STATEMENT ABSTRACT

as of December 31, 2009

pursuant to Section 624.315(a), FS

source: CY2009 Annual Statement - Exhibit of Assets, Exhibit of Liabilities, Surplus and Other Funds, and Schedule T - Exhibit of Premiums Written

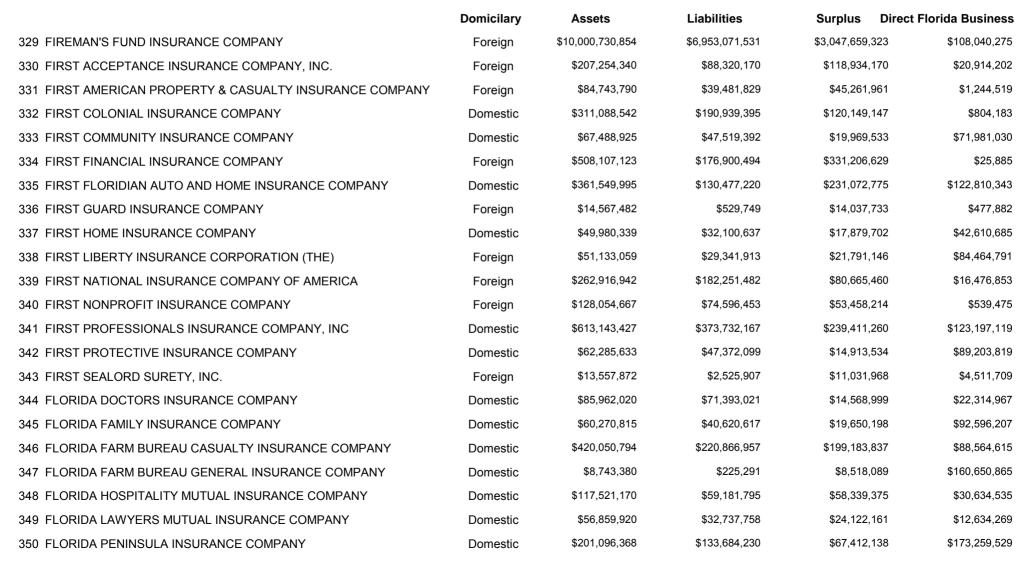


FINANCIAL STATEMENT ABSTRACT

as of December 31, 2009

pursuant to Section 624.315(a), FS

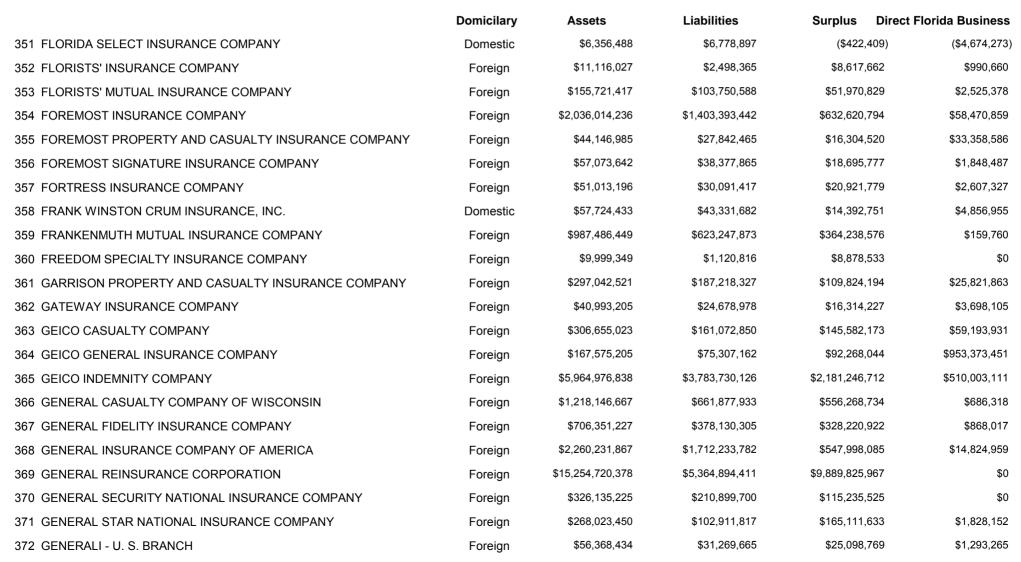
source: CY2009 Annual Statement - Exhibit of Assets, Exhibit of Liabilities, Surplus and Other Funds, and Schedule T - Exhibit of Premiums Written



FINANCIAL STATEMENT ABSTRACT

as of December 31, 2009 pursuant to Section 624.315(a), FS

source: CY2009 Annual Statement - Exhibit of Assets. Exhibit of Liabilities. Surplus and Other Funds, and Schedule T - Exhibit of Premiums Written



FINANCIAL STATEMENT ABSTRACT

GREAT AMERICAN ALLIANCE INSURANCE COMPANY

392 GREAT AMERICAN CONTEMPORARY INSURANCE COMPANY

394 GREAT AMERICAN INSURANCE COMPANY OF NEW YORK

391 GREAT AMERICAN CASUALTY INSURANCE COMPANY

390 GREAT AMERICAN ASSURANCE COMPANY

393 GREAT AMERICAN INSURANCE COMPANY

as of December 31, 2009

pursuant to Section 624.315(a), FS





Foreign

Foreign

Foreign

Foreign

Foreign

Foreign

\$28,111,419

\$17.213.131

\$12,329,349

\$10.647.803

\$60,321,008

\$5,353,035,734

\$18,423

\$17.723

\$1.375

\$865

\$100,593

\$3.919.970.089

\$28,092,996

\$17,195,408

\$12.327.974

\$10.646.938

\$60,220,415

\$1,433,065,645

\$1,525,878

\$29.852.951

\$46.613.804

\$45,439,054

\$0

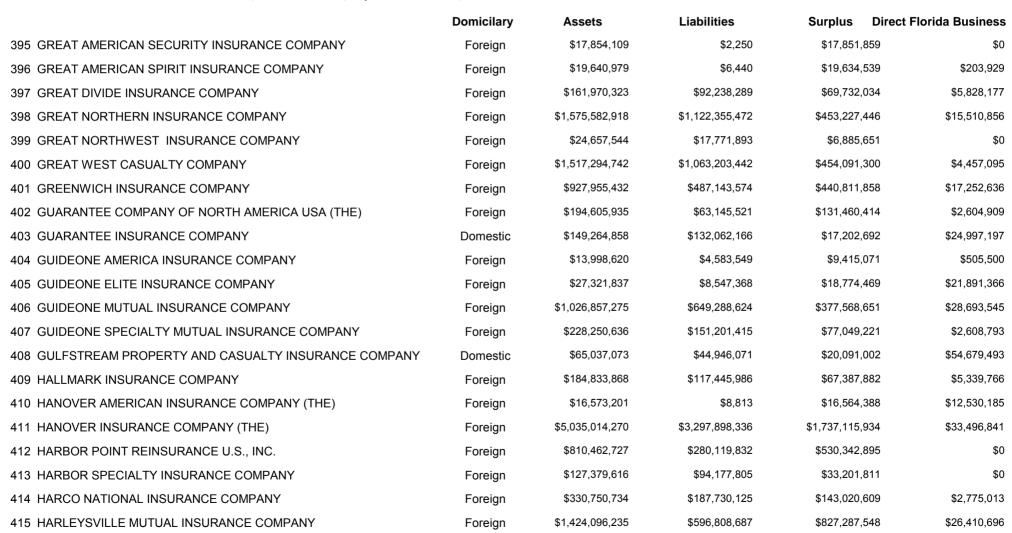
\$0

FINANCIAL STATEMENT ABSTRACT

as of December 31, 2009 pursuant to Section 624.315(a), FS

416 HARLEYSVILLE-ATLANTIC INSURANCE COMPANY

source: CY2009 Annual Statement - Exhibit of Assets. Exhibit of Liabilities. Surplus and Other Funds, and Schedule T - Exhibit of Premiums Written



Foreign

\$208,040,051

\$153,491,194

\$54,548,857

\$84,953

FINANCIAL STATEMENT ABSTRACT

as of December 31, 2009

432 HISCOX INSURANCE COMPANY INC.

434 HOMESITE INSURANCE COMPANY

435 HOMESITE INSURANCE COMPANY OF FLORIDA

436 HOMEWISE INSURANCE COMPANY, INC.

437 HORACE MANN INSURANCE COMPANY

433 HOMEOWNERS CHOICE PROPERTY & CASUALTY INSURANCE COMPA

438 HOUSING AUTHORITY PROPERTY INSURANCE. A MUTUAL COMPANY

pursuant to Section 624.315(a), FS



PROPERTY & CASUALTY

Foreign

Domestic

Foreign

Domestic

Domestic

Foreign

Foreign

\$63,021,985

\$111,630,207

\$153.643.474

\$12,498,168

\$35.632.277

\$366.879.768

\$158,195,470

\$10,239,058

\$87,513,070

\$102.423.329

\$3.870.941

\$15.370.107

\$224,522,506

\$62,348,049

\$52,782,927

\$24,117,136

\$51,220,145

\$8.627.227

\$20.262.170

\$142.357.262

\$95.847.421

\$737,472

\$0

\$92,683,022

\$2,472,360

\$34,422,650

\$18.406.319

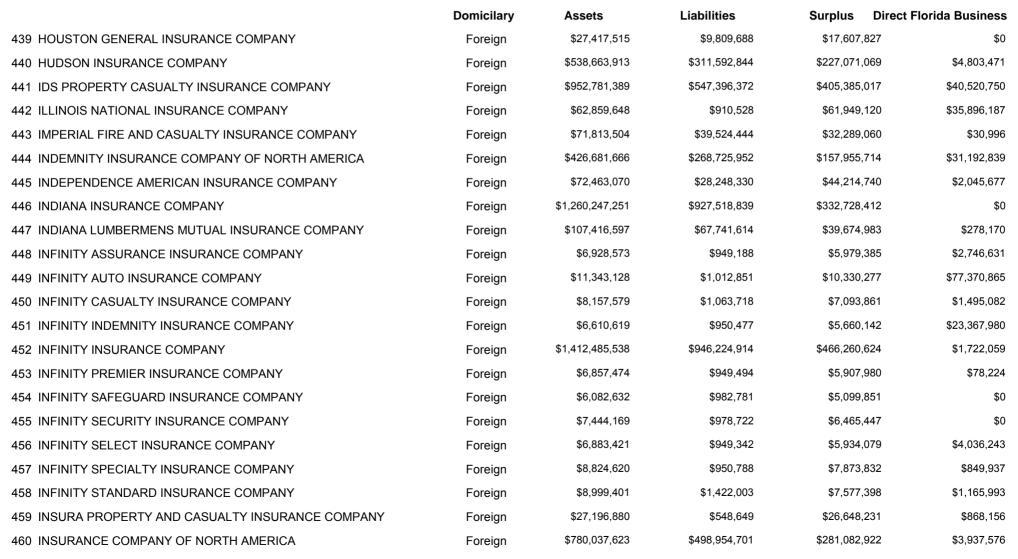
\$594.177

FINANCIAL STATEMENT ABSTRACT

as of December 31, 2009

pursuant to Section 624.315(a), FS

source: CY2009 Annual Statement - Exhibit of Assets, Exhibit of Liabilities, Surplus and Other Funds, and Schedule T - Exhibit of Premiums Written

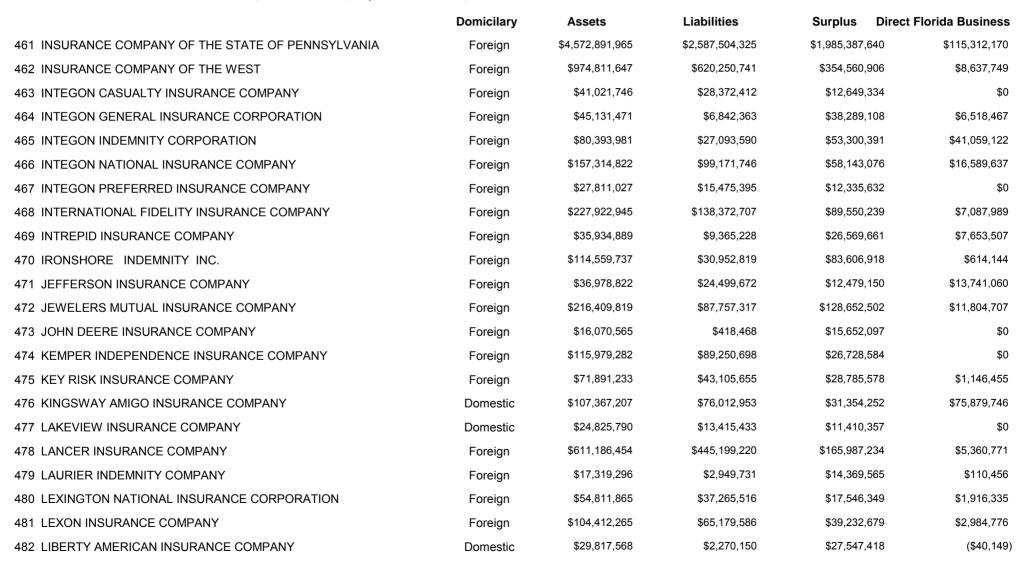


FINANCIAL STATEMENT ABSTRACT

as of December 31, 2009

pursuant to Section 624.315(a), FS

source: CY2009 Annual Statement - Exhibit of Assets, Exhibit of Liabilities, Surplus and Other Funds, and Schedule T - Exhibit of Premiums Written

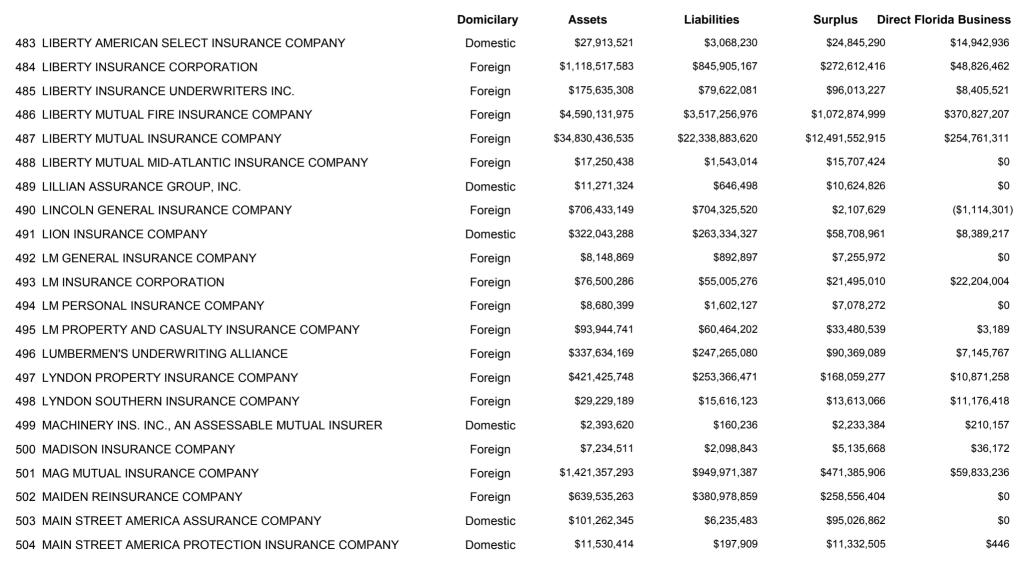


FINANCIAL STATEMENT ABSTRACT

as of December 31, 2009

pursuant to Section 624.315(a), FS

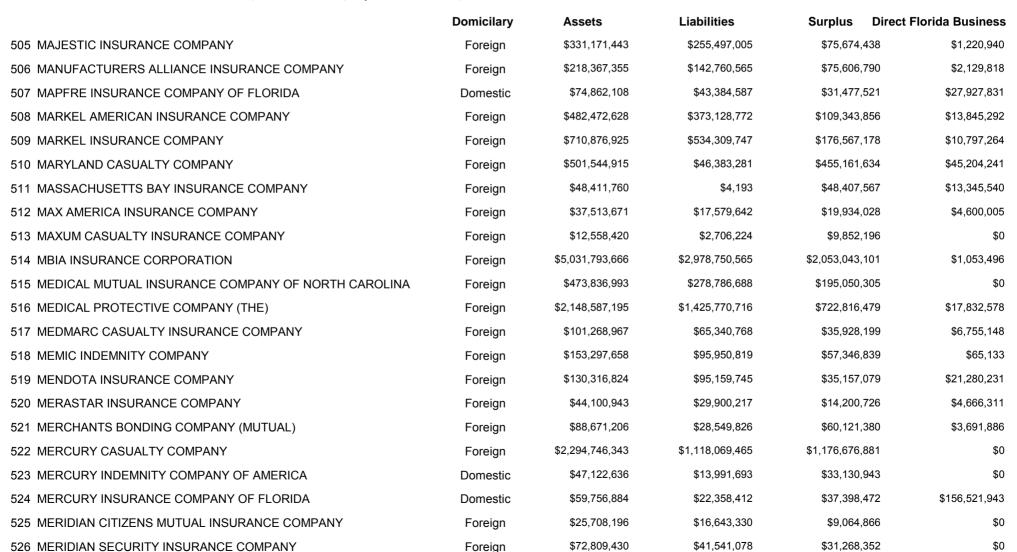
source: CY2009 Annual Statement - Exhibit of Assets, Exhibit of Liabilities, Surplus and Other Funds, and Schedule T - Exhibit of Premiums Written



FINANCIAL STATEMENT ABSTRACT

as of December 31, 2009 pursuant to Section 624.315(a), FS

source: CY2009 Annual Statement - Exhibit of Assets. Exhibit of Liabilities. Surplus and Other Funds, and Schedule T - Exhibit of Premiums Written

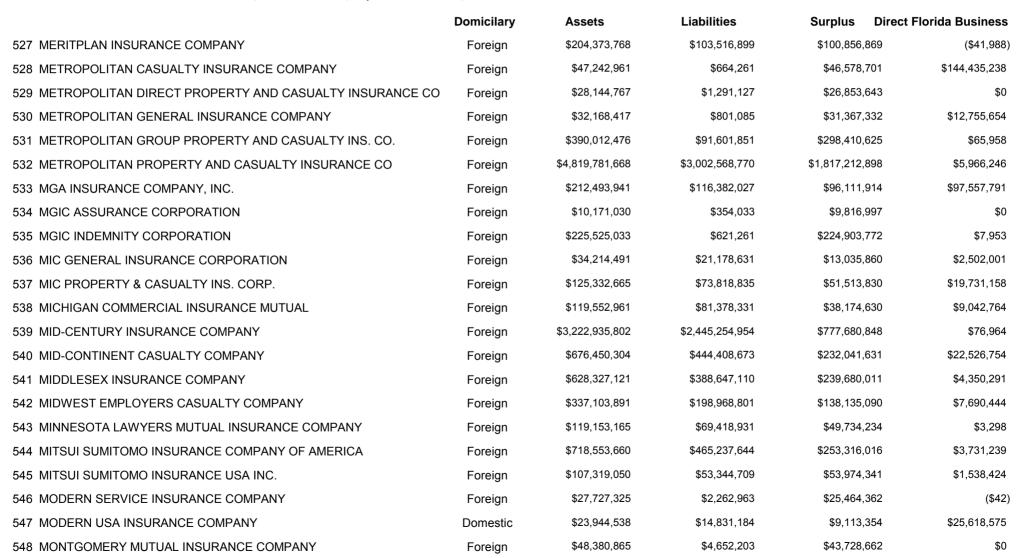


FINANCIAL STATEMENT ABSTRACT

as of December 31, 2009

pursuant to Section 624.315(a), FS

source: CY2009 Annual Statement - Exhibit of Assets, Exhibit of Liabilities, Surplus and Other Funds, and Schedule T - Exhibit of Premiums Written



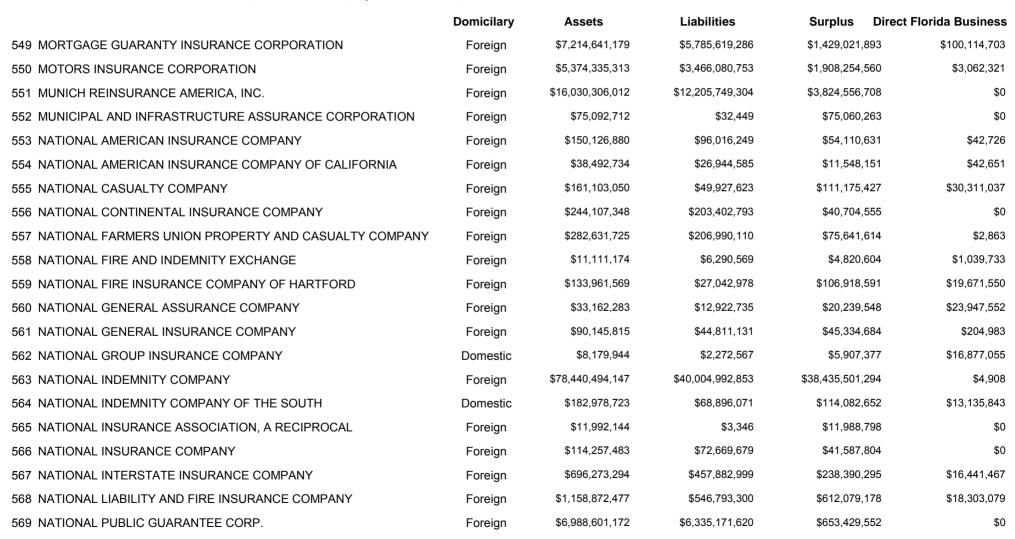
FINANCIAL STATEMENT ABSTRACT

as of December 31, 2009

570 NATIONAL REINSURANCE CORPORATION

pursuant to Section 624.315(a), FS

source: CY2009 Annual Statement - Exhibit of Assets, Exhibit of Liabilities, Surplus and Other Funds, and Schedule T - Exhibit of Premiums Written



PROPERTY & CASUALTY

Foreign

\$417,638,260

\$141,142,136

\$276,496,124

\$0

FINANCIAL STATEMENT ABSTRACT

as of December 31, 2009

pursuant to Section 624.315(a), FS

source: CY2009 Annual Statement - Exhibit of Assets, Exhibit of Liabilities, Surplus and Other Funds, and Schedule T - Exhibit of Premiums Written

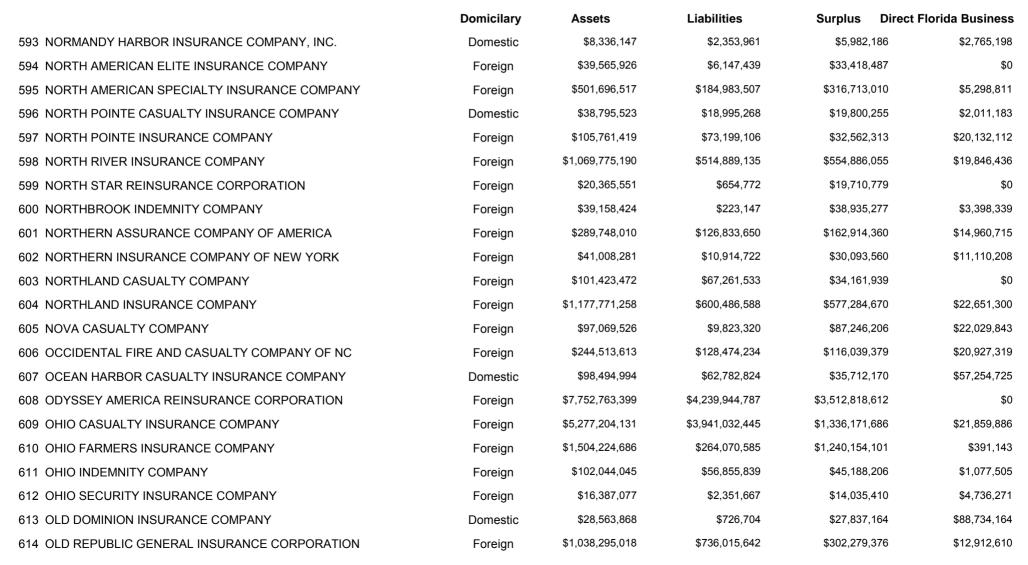


FINANCIAL STATEMENT ABSTRACT

as of December 31, 2009

pursuant to Section 624.315(a), FS

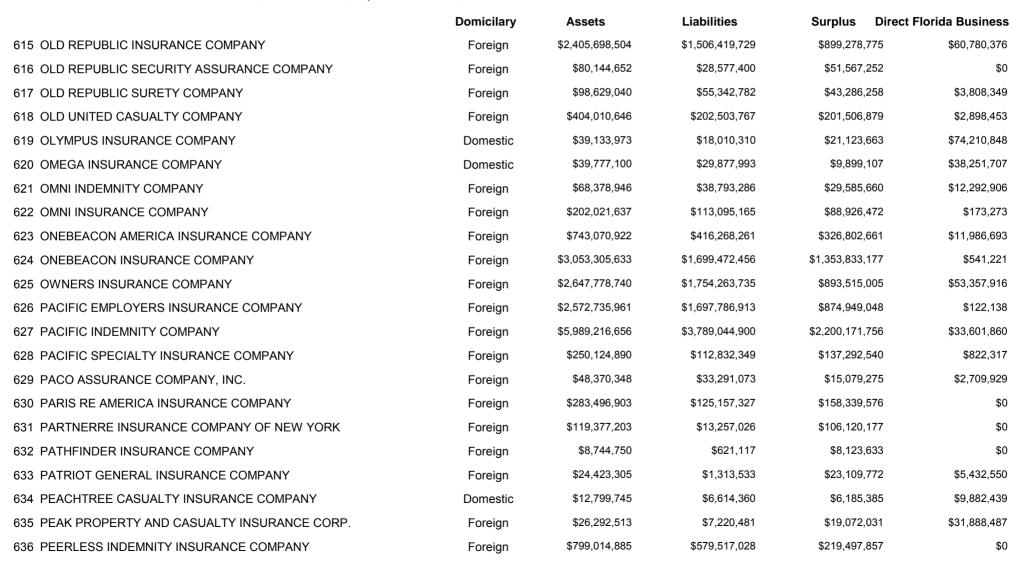
source: CY2009 Annual Statement - Exhibit of Assets, Exhibit of Liabilities, Surplus and Other Funds, and Schedule T - Exhibit of Premiums Written



FINANCIAL STATEMENT ABSTRACT

as of December 31, 2009 pursuant to Section 624.315(a), FS

source: CY2009 Annual Statement - Exhibit of Assets. Exhibit of Liabilities. Surplus and Other Funds, and Schedule T - Exhibit of Premiums Written

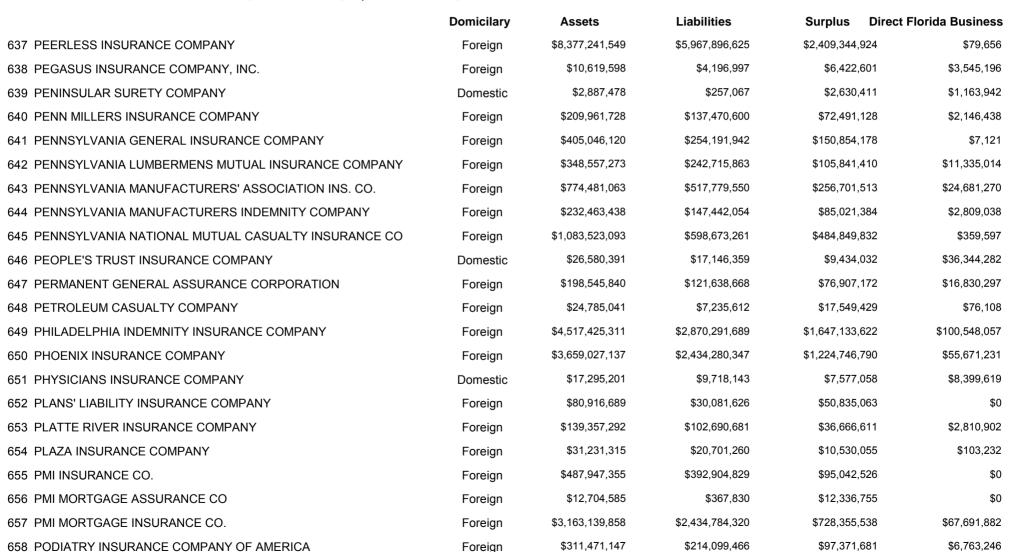


FINANCIAL STATEMENT ABSTRACT

as of December 31, 2009

pursuant to Section 624.315(a), FS

source: CY2009 Annual Statement - Exhibit of Assets, Exhibit of Liabilities, Surplus and Other Funds, and Schedule T - Exhibit of Premiums Written



FINANCIAL STATEMENT ABSTRACT

as of December 31, 2009

pursuant to Section 624.315(a), FS

source: CY2009 Annual Statement - Exhibit of Assets, Exhibit of Liabilities, Surplus and Other Funds, and Schedule T - Exhibit of Premiums Written



FINANCIAL STATEMENT ABSTRACT

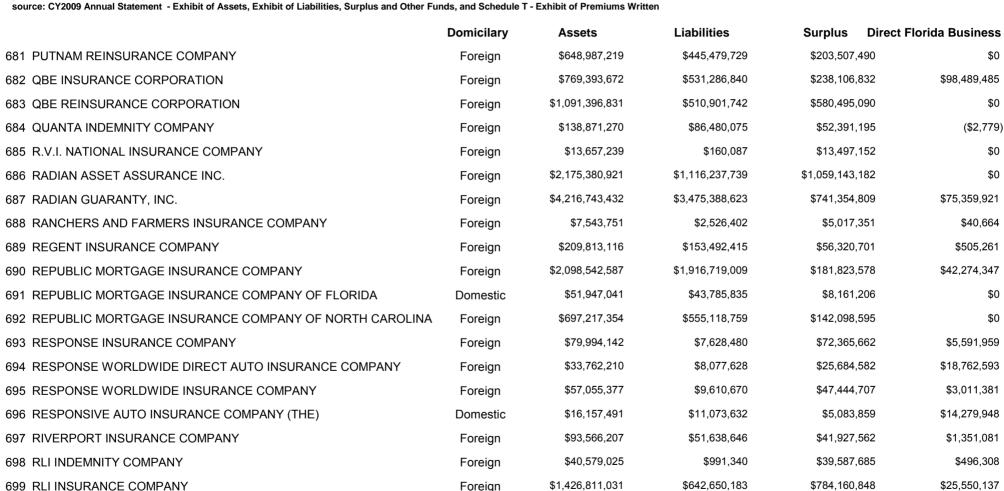
as of December 31, 2009

700 ROCHE SURETY AND CASUALTY COMPANY, INC.

701 ROCKWOOD CASUALTY INSURANCE COMPANY

702 ROYAL PALM INSURANCE COMPANY

pursuant to Section 624.315(a), FS



PROPERTY & CASUALTY

Domestic

Foreign

Domestic

\$18.095.080

\$254.516.920

\$633,522,973

\$10.816.642

\$156.886.693

\$591,223,507

\$7.278.438

\$97.630.227

\$42,299,466

\$1.129.756

\$171,364,497

\$996.626

FINANCIAL STATEMENT ABSTRACT

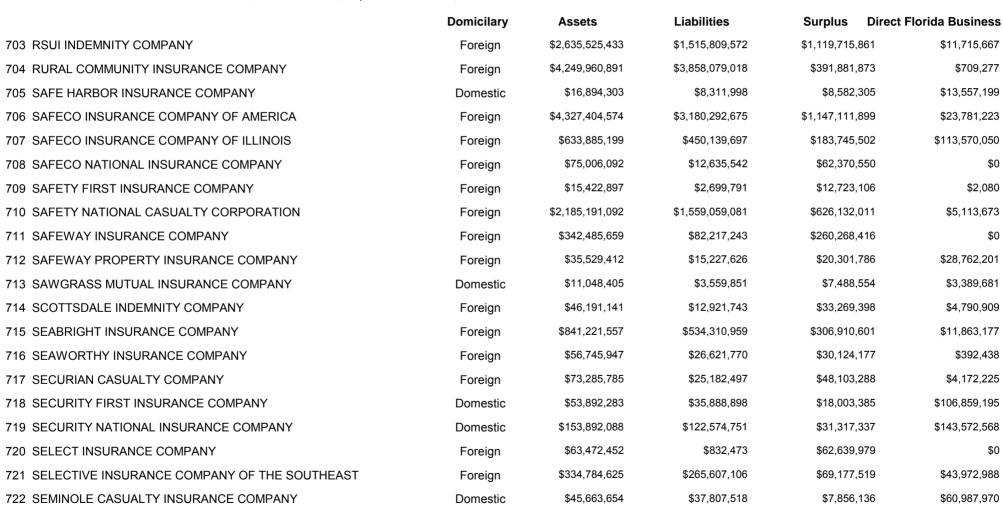
as of December 31, 2009

723 SENECA INSURANCE COMPANY, INC.

724 SENTINEL INSURANCE COMPANY, LTD.

pursuant to Section 624.315(a), FS

source: CY2009 Annual Statement - Exhibit of Assets, Exhibit of Liabilities, Surplus and Other Funds, and Schedule T - Exhibit of Premiums Written





\$343.980.309

\$198,662,643

\$176,909,909

\$68,412,549

\$167.070.400

\$130,250,094

\$2,626,042

\$42,805,876

Foreign

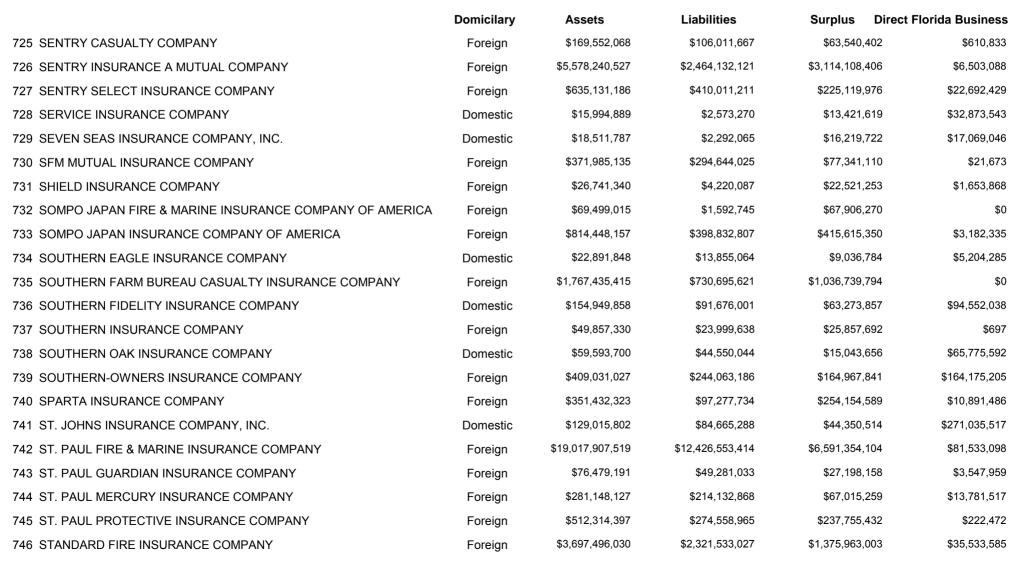
Foreign

FINANCIAL STATEMENT ABSTRACT

as of December 31, 2009

pursuant to Section 624.315(a), FS

source: CY2009 Annual Statement - Exhibit of Assets, Exhibit of Liabilities, Surplus and Other Funds, and Schedule T - Exhibit of Premiums Written



FINANCIAL STATEMENT ABSTRACT

as of December 31, 2009 pursuant to Section 624.315(a), FS

source: CY2009 Annual Statement - Exhibit of Assets, Exhibit of Liabilities, Surplus and Other Funds, and Schedule T - Exhibit of Premiums Written



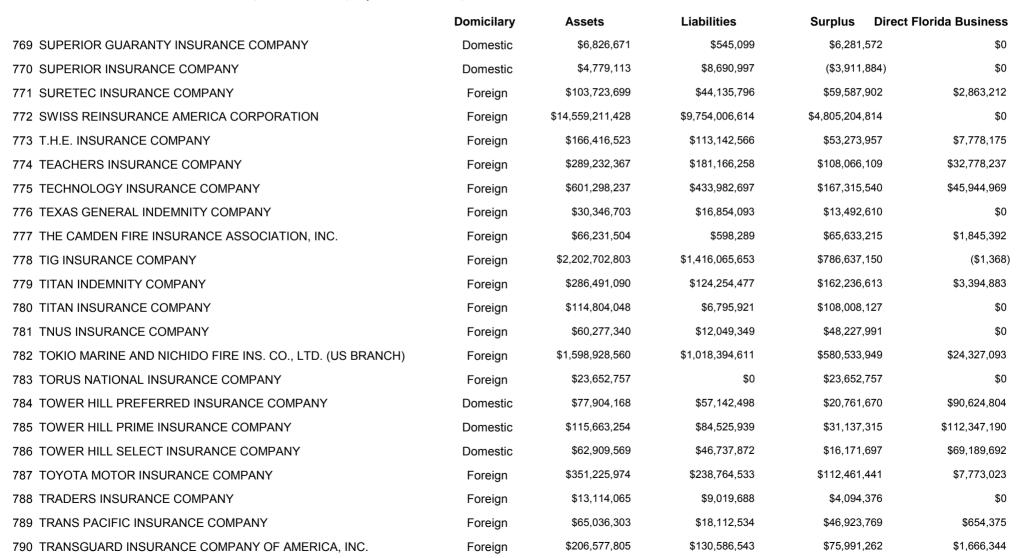
	Domicilary	Assets	Liabilities	Surplus [Direct Florida Business
747 STANDARD GUARANTY INSURANCE COMPANY	Foreign	\$176,354,252	\$96,164,423	\$80,189,82	\$88,615
748 STAR & SHIELD INSURANCE EXCHANGE	Domestic	\$8,855,128	\$881,820	\$7,973,30	\$812,119
749 STAR CASUALTY INSURANCE COMPANY	Domestic	\$18,650,075	\$9,357,794	\$9,292,28	\$14,849,273
750 STAR INSURANCE COMPANY	Foreign	\$715,484,468	\$508,449,339	\$207,035,12	\$31,171,952
751 STARNET INSURANCE COMPANY	Foreign	\$185,778,185	\$71,787,148	\$113,991,03 ⁻	\$10,032,357
752 STARR INDEMNITY & LIABILITY COMPANY	Foreign	\$723,158,315	\$204,416,194	\$518,742,12	\$6,658,875
753 STATE AUTO FLORIDA INSURANCE COMPANY	Foreign	\$10,979,126	\$752,822	\$10,226,30	\$3,660,974
754 STATE AUTO NATIONAL INSURANCE COMPANY	Foreign	\$93,752,463	\$31,960,306	\$61,792,15	7 (\$29)
755 STATE AUTO PROPERTY & CASUALTY INSURANCE COMPANY	Foreign	\$1,812,187,232	\$1,278,306,729	\$533,880,50	\$2,027,407
756 STATE AUTOMOBILE MUTUAL INSURANCE COMPANY	Foreign	\$1,721,761,190	\$797,122,206	\$924,638,98	\$789,165
757 STATE FARM FIRE AND CASUALTY COMPANY	Foreign	\$26,422,186,672	\$17,881,287,729	\$8,540,898,94	\$273,742,699
758 STATE FARM FLORIDA INSURANCE COMPANY	Domestic	\$1,830,575,171	\$1,464,280,941	\$366,294,230	\$1,059,281,521
759 STATE FARM GENERAL INSURANCE COMPANY	Foreign	\$4,969,306,611	\$2,734,587,460	\$2,234,719,15	\$580
760 STATE FARM MUTUAL AUTOMOBILE INSURANCE COMPANY	Foreign	\$100,680,581,102	\$42,500,309,755	\$58,180,271,34	\$2,465,481,490
761 STATE NATIONAL INSURANCE COMPANY INC.	Foreign	\$184,807,568	\$63,435,545	\$121,372,02	\$29,322,503
762 STONEBRIDGE CASUALTY INSURANCE COMPANY	Foreign	\$257,562,956	\$156,008,329	\$101,554,62	\$7,360,763
763 STONEWALL INSURANCE COMPANY	Foreign	\$92,186,782	\$31,335,356	\$60,851,420	\$0
764 STONINGTON INSURANCE COMPANY	Foreign	\$453,477,798	\$331,196,694	\$122,281,10	\$11,164,129
765 STRATFORD INSURANCE COMPANY	Foreign	\$173,942,742	\$111,428,702	\$62,514,04	\$0
766 SUN SURETY INSURANCE COMPANY	Foreign	\$12,960,652	\$6,913,637	\$6,047,01	\$4,986
767 SUNSHINE STATE INSURANCE COMPANY	Domestic	\$47,698,070	\$35,593,541	\$12,104,52	\$123,699,217
768 SUNZ INSURANCE COMPANY	Domestic	\$28,507,714	\$18,403,541	\$10,104,17	3 \$4,835,512

FINANCIAL STATEMENT ABSTRACT

as of December 31, 2009

pursuant to Section 624.315(a), FS

source: CY2009 Annual Statement - Exhibit of Assets, Exhibit of Liabilities, Surplus and Other Funds, and Schedule T - Exhibit of Premiums Written



FINANCIAL STATEMENT ABSTRACT

as of December 31, 2009

809 ULLICO CASUALTY COMPANY

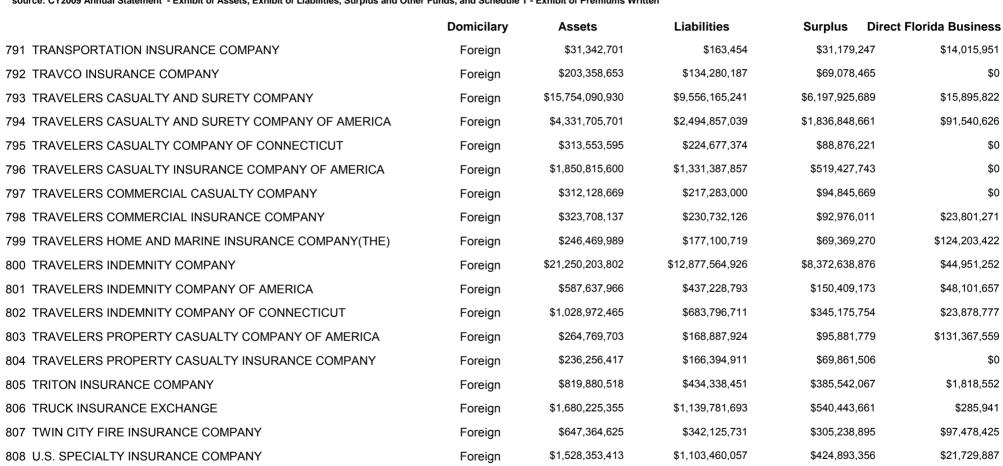
810 UNION AMERICAN INSURANCE COMPANY

811 UNITED AUTOMOBILE INSURANCE COMPANY

812 UNITED CASUALTY AND SURETY INSURANCE COMPANY

pursuant to Section 624.315(a), FS

source: CY2009 Annual Statement - Exhibit of Assets. Exhibit of Liabilities. Surplus and Other Funds, and Schedule T - Exhibit of Premiums Written



\$270,470,813

\$435,158,448

\$10,425,281

\$1.657.930

\$173.754.999

\$346.995.049

\$1.231.193

\$6,311,882

Foreign

Domestic

Domestic

Foreign

\$3.895.021

\$120.606.419

\$44,776

\$0

\$96.715.815

\$88.163.400

\$4,113,399

\$426.737

FINANCIAL STATEMENT ABSTRACT

as of December 31, 2009

830 UNITRIN DIRECT PROPERTY & CASUALTY COMPANY

831 UNIVERSAL FIRE & CASUALTY INSURANCE COMPANY

833 UNIVERSAL INSURANCE COMPANY OF NORTH AMERICA

834 UNIVERSAL PROPERTY & CASUALTY INSURANCE COMPANY

832 UNIVERSAL INSURANCE COMPANY

pursuant to Section 624.315(a), FS



PROPERTY & CASUALTY

\$33.853.098

\$9.058.307

\$523.278.225

\$121,008,723

\$391,087,954

\$20.908.396

\$2.929.989

\$290.321.236

\$91.089.817

\$303,260,540

\$12.944.702

\$6.128.318

\$232.956.989

\$29.918.906

\$87,827,413

\$27,757,319

\$137,202,060

\$556,675,088

\$158.962

\$0

Foreign

Foreign

Foreign

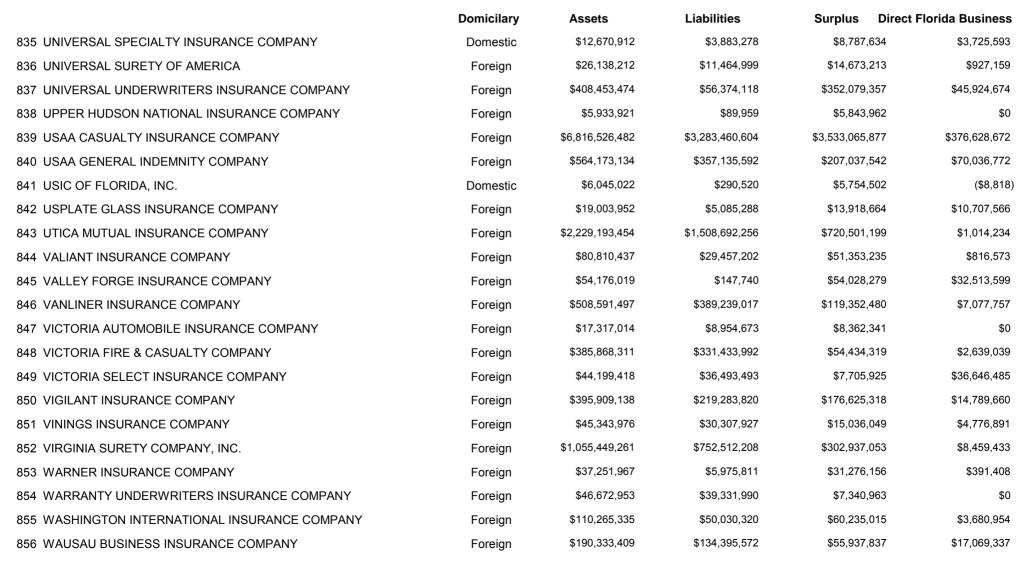
Domestic

Domestic

FINANCIAL STATEMENT ABSTRACT

as of December 31, 2009 pursuant to Section 624.315(a), FS

source: CY2009 Annual Statement - Exhibit of Assets. Exhibit of Liabilities. Surplus and Other Funds, and Schedule T - Exhibit of Premiums Written

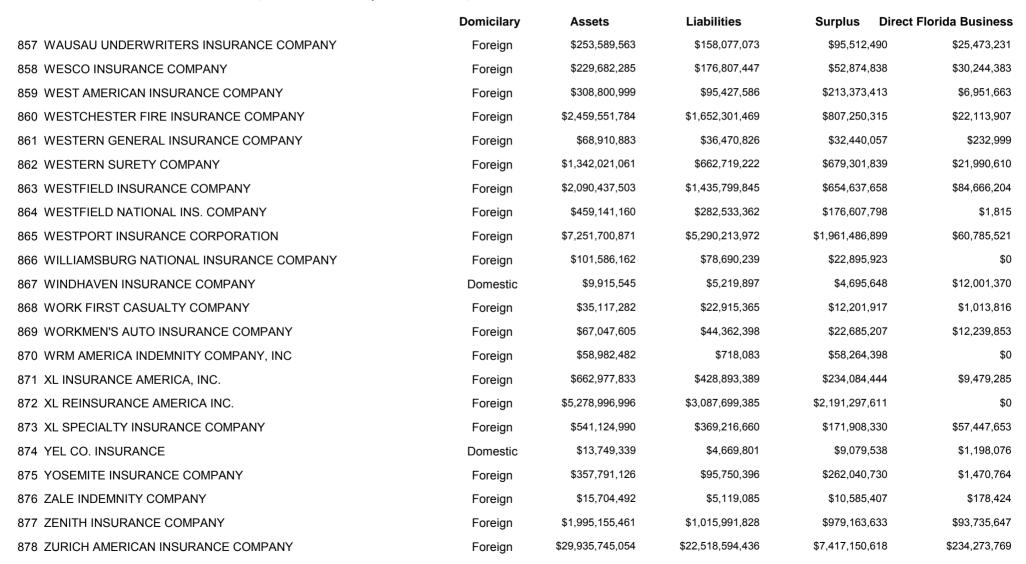


FINANCIAL STATEMENT ABSTRACT

as of December 31, 2009

pursuant to Section 624.315(a), FS

source: CY2009 Annual Statement - Exhibit of Assets, Exhibit of Liabilities, Surplus and Other Funds, and Schedule T - Exhibit of Premiums Written



PROPERTY & CASUALTY

FINANCIAL STATEMENT ABSTRACT

as of December 31, 2009 pursuant to Section 624.315(a), FS

source: CY2009 Annual Statement - Exhibit of Assets, Exhibit of Liabilities, Surplus and Other Funds, and Schedule T - Exhibit of Premiums Written

Domicilary Liabilities **Direct Florida Business Assets** Surplus 879 ZURICH AMERICAN INSURANCE COMPANY OF ILLINOIS Foreign \$53,956,945 \$14,852,088 \$39,104,857 \$13,446,288

FINANCIAL STATEMENT ABSTRACT

as of December 31, 2009 pursuant to Section 624.315(a), FS

source: CY2009 Annual Statement - Exhibit of Assets, Exhibit of Liabilities, Surplus and Other Funds, and Schedule T - Exhibit of Premiums Written



	Domicilary	Assets	Liabilities	Surplus I	Direct Florida Business		
TITLE			Total Direct Business		\$643,981,215		
1 ALLIANT NATIONAL TITLE INSURANCE COMPANY, INC.	Foreign	\$8,922,679	\$3,317,898	\$5,604,78	1 \$1,344,537		
2 AMERICAN GUARANTY TITLE INSURANCE COMPANY	Foreign	\$14,723,429	\$3,112,050	\$11,611,37	9 \$0		
3 ATTORNEYS' TITLE INSURANCE FUND, INC.	Domestic	\$149,721,503	\$142,707,569	\$7,013,93	3 \$93,179,157		
4 CHICAGO TITLE INSURANCE COMPANY	Foreign	\$1,424,416,143	\$939,873,068	\$484,543,07	5 \$74,512,524		
5 COMMERCE TITLE INSURANCE COMPANY	Foreign	\$20,262,354	\$14,041,079	\$6,221,27	5 \$2,142,794		
6 COMMONWEALTH LAND TITLE INSURANCE COMPANY	Foreign	\$584,470,603	\$399,246,856	\$185,223,74	7 \$37,392,813		
7 ENTITLE INSURANCE COMPANY	Foreign	\$9,759,858	\$3,262,747	\$6,497,11	1 \$129,185		
8 FIDELITY NATIONAL TITLE INSURANCE COMPANY	Foreign	\$787,947,561	\$537,247,169	\$250,700,39	2 \$64,622,557		
9 FIRST AMERICAN TITLE INSURANCE COMPANY	Foreign	\$2,135,111,928	\$1,332,985,960	\$802,125,96	6 \$163,714,939		
10 INVESTORS TITLE INSURANCE COMPANY	Foreign	\$101,208,096	\$56,084,298	\$45,123,79	8 \$46,195		
11 K.E.L. TITLE INSURANCE GROUP, INC.	Domestic	\$2,972,320	\$484,608	\$2,487,71	2 \$3,428,708		
12 NATIONAL INVESTORS TITLE INSURANCE COMPANY	Foreign	\$6,566,756	\$693,513	\$5,873,24	3 \$0		
13 NATIONAL TITLE INSURANCE COMPANY	Domestic	\$1,043,189	\$1,191,745	(\$148,55	6) \$720,868		
14 NATIONAL TITLE INSURANCE OF NEW YORK INC.	Foreign	\$26,209,589	\$13,014,125	\$13,195,46	4 \$714,401		
15 NORTH AMERICAN TITLE INSURANCE COMPANY	Foreign	\$74,913,387	\$30,336,838	\$44,576,54	9 \$3,949,867		
16 OLD REPUBLIC NATIONAL TITLE INSURANCE COMPANY	Foreign	\$633,611,584	\$461,509,148	\$172,102,43	6 \$103,627,889		
17 SOUTHERN TITLE INSURANCE CORPORATION	Foreign	\$23,005,992	\$15,928,729	\$7,077,26	3 \$909,447		
18 STEWART TITLE GUARANTY COMPANY	Foreign	\$913,513,832	\$527,693,377	\$385,820,45	5 \$62,679,638		
19 TITLE RESOURCES GUARANTY COMPANY	Foreign	\$31,718,231	\$17,412,335	\$14,305,89	6 \$8,889,139		
20 UNITED GENERAL TITLE INSURANCE COMPANY	Foreign	\$15,740,582	\$212,994	\$15,527,58	8 \$0		

FINANCIAL STATEMENT ABSTRACT

as of December 31, 2009 pursuant to Section 624.315(a), FS

source: CY2009 Annual Statement - Exhibit of Assets, Exhibit of Liabilities, Surplus and Other Funds, and Schedule T - Exhibit of Premiums Written

	Domicilary	Assets	Liabilities	Surplus Dire	ect Florida Business
21 WESTCOR LAND TITLE INSURANCE COMPANY	Foreign	\$27,744,528	\$16,759,900	\$10,984,628	\$21,580,197
22 WEG NATIONAL TITLE INSURANCE COMPANY	Foreign	\$14,510,784	\$4,699,890	\$9,810,894	\$396,360



COMPANIES DISCONTINUING OPERATIONS IN FLORIDA DURING CALENDAR YEAR 2009

Pursuant to Section 624.315(b), F.S.

Source: Office of Insurance Regulation Company and Related Entities Data Warehouse

COMPANY NAME	DOMICILIARY	REASON FOR CLOSING BUSINESS	ASSETS	LIABILITIES
PROPERTY AND CASUALTY INSURERS				
AEQUICAP PROPERTY AND CASUALTY INSURANCE COMPANY	DOMESTIC	MERGER	N/A	N/A
AMERICAN AMBASSADOR CASUALTY COMPANY	FOREIGN	MERGER	N/A	N/A
AMERICAN GENERAL PROPERTY INS CO OF FLORIDA	DOMESTIC	MERGER	N/A	N/A
AMERICAN KEYSTONE INSURANCE COMPANY	DOMESTIC	REHAB/LIQUIDATION	\$14,436,819	\$9,827,535
AMERIPRISE INSURANCE COMPANY	FOREIGN	VOLUNTARY SURRENDER	\$46,262,998	\$302,392
AMSTAR INSURANCE COMPANY	DOMESTIC	MERGER	N/A	N/A
CENTENNIAL INSURANCE COMPANY	FOREIGN	BELOW MINIMUM SURPLUS REQUIREMENT	\$74,858,565	\$76,888,317
CIFG ASSURANCE NORTH AMERICA, INC.	FOREIGN	SUSPENSION/REVOCATION	\$218,563,093	\$98,600,190
CORAL INSURANCE COMPANY	DOMESTIC	REHAB/LIQUIDATION	\$3,947,348	\$5,120,503
FINANCIAL GUARANTY INSURANCE COMPANY	FOREIGN	SUSPENSION/REVOCATION	\$1,779,337,393	\$3,060,757,804
FIRST COMMERCIAL INSURANCE COMPANY	DOMESTIC	REHAB/LIQUIDATION	\$79,744,973	\$60,222,022
FIRST COMMERCIAL TRANSPORTATION AND PROPERTY INSURANCE COMPANY	DOMESTIC	REHAB/LIQUIDATION	\$18,535,720	\$11,988,971
GERMANTOWN INSURANCE COMPANY	FOREIGN	VOLUNTARY SURRENDER	\$77,401,573	\$38,307,118
GLOBE AMERICAN CASUALTY COMPANY	FOREIGN	MERGER	N/A	N/A
LINCOLN GENERAL INSURANCE COMPANY	FOREIGN	BELOW MINIMUM SURPLUS REQUIREMENT	\$706,433,149	\$704,325,520
METLIFE INSURANCE COMPANY OF CONNECTICUT	FOREIGN	VOLUNTARY SURRENDER	N/A	N/A
NORTHERN CAPITAL SELECT INSURANCE COMPANY	DOMESTIC	MERGER	N/A	N/A
PARK AVENUE PROPERTY & CASUALTY INSURANCE COMPANY	FOREIGN	REHAB/LIQUIDATION	\$60,197,083	\$41,482,881
SEABOARD SURETY COMPANY	FOREIGN	MERGER	N/A	N/A
SHELBY INSURANCE COMPANY	FOREIGN	EXPIRATION OF COA	N/A	N/A
USIC OF FLORIDA, INC.	DOMESTIC	VOLUNTARY SURRENDER	\$6,045,022	\$290,520
VESTA FIRE INSURANCE CORPORATION	FOREIGN	EXPIRATION OF COA	N/A	N/A
VESTA INSURANCE CORPORATION	FOREIGN	EXPIRATION OF COA	N/A	N/A
LIFE AND HEALTH INSURER				
AMERICAN INVESTORS LIFE INS. CO., INC.	FOREIGN	MERGER	\$16,103,077,524	\$15,303,757,587
CANADA LIFE INSURANCE COMPANY OF AMERICA	FOREIGN	MERGER	N/A	N/A
CONCORD HERITAGE LIFE INSURANCE COMPANY, INC	FOREIGN	MERGER	N/A	N/A
EMPHESYS INSURANCE COMPANY	FOREIGN	VOLUNTARY SURRENDER	\$4,614,492	\$512,020
IMERICA LIFE & HEALTH INSURANCE COMPANY	FOREIGN	REHAB/LIQUIDATION	N/A	N/A
INTERNATIONAL HEALTH INSURANCE DANMARK FORSIKRINGSAKTIESELSKAB	ALIEN	VOLUNTARY SURRENDER	N/A	N/A
JOHN HANCOCK LIFE INSURANCE COMPANY	FOREIGN	MERGER	N/A	N/A

COMPANIES DISCONTINUING OPERATIONS IN FLORIDA DURING CALENDAR YEAR 2009

Pursuant to Section 624.315(b), F.S.

Source: Office of Insurance Regulation Company and Related Entities Data Warehouse

COMPANY NAME	DOMICILIARY	REASON FOR CLOSING BUSINESS	ASSETS	LIABILITIES
JOHN HANCOCK VARIABLE LIFE INSURANCE COMPANY	FOREIGN	MERGER	N/A	N/A
MEDICAL SAVINGS INSURANCE COMPANY	FOREIGN	REHAB/LIQUIDATION	N/A	N/A
NATIONWIDE LIFE AND ANNUITY COMPANY OF AMERICA	FOREIGN	MERGER	N/A	N/A
NATIONWIDE LIFE INSURANCE COMPANY OF AMERICA	FOREIGN	MERGER	N/A	N/A
NORTH CAROLINA MUTUAL LIFE INSURANCE COMPANY	FOREIGN	BELOW MINIMUM SURPLUS REQUIREMENT	151,580,237	145,214,931
SHENANDOAH LIFE INSURANCE COMPANY	FOREIGN	SUSPENSION/REVOCATION	N/A	N/A
SIGNIFICA INSURANCE GROUP, INC.	FOREIGN	VOLUNTARY SURRENDER	N/A	\$23,036,622
STANDARD LIFE INSURANCE COMPANY OF INDIANA	FOREIGN	SUSPENSION/REVOCATION	\$1,948,951,290	\$1,930,567,681
UNITED LIBERTY LIFE INSURANCE COMPANY	FOREIGN	MERGER	N/A	N/A
UNIVERSAL GUARANTY LIFE INSURANCE COMPANY	FOREIGN	VOLUNTARY SURRENDER	\$265,009,697	\$237,659,827
HEALTH MAINTENANCE ORGANIZATIONS				
NONE				
PRE-PAID HEALTH CARE AUTHORITIES	•			
SOUTH FLORIDA PREPAID HEALTH CLINICS, INC.	DOMESTIC	VOLUNTARY SURRENDER	\$149,330	\$7,587
HARMONY BEHAVIORAL HEALTH OF FLORIDA, INC.	DOMESTIC	VOLUNTARY SURRENDER	\$251,930	\$3,495
TITLE INSURANCE				
ATTORNEYS' TITLE INSURANCE FUND, INC.	DOMESTIC	VOLUNTARY SURRENDER	\$149,721,503	\$142,707,569
CENSTAR TITLE INSURANCE COMPANY	FOREIGN	MERGER	N/A	N/A
MASON TITLE INSURANCE COMPANY, INC.	DOMESTIC	MERGER	N/A	N/A
NATIONAL TITLE INSURANCE COMPANY	DOMESTIC	REHAB/LIQUIDATION	\$1,293,839	\$928,739
ACCREDITED REINSURERS				
NATIONAL SECURITY LIFE AND ANNUITY COMPANY	FOREIGN	VOLUNTARY SURRENDER	\$162,151,466	\$142,248,213
COMMERCIAL SELF-INSURANCE				
PALM BEACH WINDSTORM SELF INSURANCE TRUST	DOMESTIC	VOLUNTARY SURRENDER	\$222,406	\$222,306
LEGAL EXPENSE INSURANCE				
DON CALDWELL LEGAL ADMINISTRATORS OF FL, INC.	DOMESTIC	VOLUNTARY SURRENDER	N/A	N/A
LEGAL ACCESS PLANS OF TEXAS, INC.	FOREIGN	VOLUNTARY SURRENDER	\$174,361	\$635
SURPLUS LINES				
GENERALI ASSURANCES IARD	ALIEN	VOLUNTARY SURRENDER	N/A	N/A
REDWOOD FIRE AND CASUALTY INSURANCE COMPANY	FOREIGN	VOLUNTARY SURRENDER	\$862,222,324	\$439,912,956
WURTTEMBERGISCHE VERSICHERUNG AKTIENGESELLSCHAFT	ALIEN	VOLUNTARY SURRENDER	N/A	N/A

Consumer Complaint Ratios for CY2009

as submitted by FL-DFS to NAIC Complaint Database (CDS)

Pursuant to 624.313(i), F.S.



Rule 69O-142.002 of the Florida Administrative Code implements Section 624.313, F.S., which requires the Office to publish complaint ratios for the 10 largest insurers or insurer groups by line of insurance for each insurer or insurer group that has one percent or more of the market share. Although this rule does not apply to private passenger automobile insurance, this report does provide a summary of this coverage.

For purposes of this complaint index reporting:

- "Complaint Share" is the number of complaints received by the Office relative to the insurance industry expressed as a percentage.
- "Complaint" is any written communication by an insured or named beneficiary expressing dissatisfaction with an insurance entity over which the Office has regulatory authority. This does not include complaints against an incorrect entity; complaints against companies providing administrative services for self-funded benefit plans; complaints for properly filed or approved rates; suspected fraudulent claim complaints; and complaints that are duplicative or frivolous. The Office extracts these numbers from the NAIC database; the NAIC receives the data from the Department of Financial Services, and standardizes the definition of complaints across 50 states.
- "Market Share" is the company's direct written premium relative to the industry for a given line of insurance. The report expresses this ratio as a percentage.
- "**Premiums**" are consideration paid to an insurer for the issuance and delivery of any binder or policy of insurance or annuity written directly to the consumer.
- "Complaint Index" is a ratio derived by dividing a company's complaint share by its market share.
- 1. A complaint index of greater than 1.00 indicates the company's complaint share is disproportionately higher than its market share for a specific line of insurance.
- 2. A complaint index of less than 1.00 indicates the company's complaint share is disproportionately lower than its market share for a specific line of insurance.

Policy Type: Homeowner

Premiums Year: 2009 Total Premiums for Index: \$6,932,273,774

States selected for Index: FL Complaint Set used: Confirmed Complaints

Complaint Inday	Casada	Database: L		Camanlainta	Markat Chara	Dromiumo
Complaint Index			Complaint Share			Premiums
0.2314		ACA Home Ins Corp	0.027%	1	0.117%	\$8,078,387
0.2999		ASI Assur Corp	0.377%	14	1.259%	\$87,245,119
0.0000		ASI Doyds	0.000%	0	0.013%	\$933,853
0.0000		ASI Preferred Ins Corp AXA Re Prop & Cas Ins Co	0.000% 0.324%	0 12	0.607%	\$42,059,261 (\$195)
0.0000 0.5724		AXIS Surplus Ins Co			0.000%	, ,
		Ace Ins Co Of The Midwest	0.081% 0.000%	3 0	0.141% 0.012%	\$9,796,428 \$809,592
0.0000		Addison Ins Co	0.000%	0	0.012%	
0.0000		Aegis Security Ins Co	0.000%	0		\$1,141,312
0.0000		Aeguicap Ins Co	0.000%	1	0.005% 0.000%	\$313,146 \$0
0.0000		Affiliated Fm Ins Co	0.000%	0	0.000%	\$93,043
0.0000		Allied Prop & Cas Ins Co	0.000%	1	0.001%	\$93,043 \$0
0.0000		Allstate Ins Co	0.162%	6	0.000%	(\$24)
0.0000		Allstate Prop & Cas Ins Co	0.102%	1	0.000%	\$0
0.1397		American Automobile Ins Co	0.027%	1	0.193%	\$13,376,848
1.8339		American Bankers Ins Co Of FL	0.539%	20	0.294%	\$20,382,759
0.0000		American Federation Ins Co	0.000%	0	0.234%	\$2,938,601
0.0263		American Home Assur Co	0.054%	2	2.047%	\$141,904,658
1.5929		American Integrity Ins Co of FL	1.375%	51	0.863%	\$59,840,839
0.0000		American Keystone Ins Co	0.027%	1	0.000%	\$0
1.1339		American Mercury Ins Co	0.243%	9	0.214%	\$14,834,447
0.0000		American Modern Home Ins Co	0.027%	1	0.000%	\$0
1.0083		American Modern Ins Co of FL	0.054%	2	0.053%	\$3,707,495
0.0000		American Natl Prop & Cas Co	0.027%	1	0.000%	\$0
225.0339		American Reliable Ins Co	0.135%	5	0.001%	\$41,528
626.8317		American Security Ins Co	0.297%	11	0.000%	\$32,799
1.1163		American Southern Home Ins Co	0.216%	8	0.193%	\$13,395,137
0.6278		American Strategic Ins Corp	0.647%	24	1.031%	\$71,451,584
0.0000		American Superior Ins Co	0.027%	1	0.000%	\$0
0.6480		American Traditions Ins Co	0.377%	14	0.582%	\$40,378,604
0.0000		American Vehicle Ins Co	0.027%	1	0.000%	\$0
0.0000		American Western Home Ins Co	0.000%	0	0.001%	\$55,518
0.2497	19976	Amica Mut Ins Co	0.135%	5	0.540%	\$37,424,052
1.3070	10203	Argus Fire & Cas Ins Co	0.647%	24	0.495%	\$34,321,529
0.1365	13038	Ark Royal Ins Co	0.027%	1	0.198%	\$13,695,678
0.4501	41459	Armed Forces Ins Exch	0.054%	2	0.120%	\$8,306,006
0.0000	21865	Associated Ind Corp	0.000%	0	0.018%	\$1,217,737
0.0000	19305	Assurance Co Of Amer	0.027%	1	0.000%	\$0
0.0000	19895	Atlantic Mut Ins Co	0.000%	0	0.024%	\$1,669,731
0.0000	10902	Atlantic Preferred Ins Co	1.510%	56	0.000%	\$0
0.1149		Auto Club Ins Co of FL	0.027%	1	0.235%	\$16,274,096
3.5446	18988	Auto Owners Ins Co	0.108%	4	0.030%	\$2,109,200
1.3680		Avatar Prop & Cas Ins Co	0.189%	7	0.138%	\$9,564,061
0.0000		BCS Ins Co	0.027%	1	0.000%	\$0
0.0000		Balboa Ins Co	0.512%	19	0.000%	(\$17)
0.0000		Bankers Ins Co	0.027%	1	0.000%	\$0
0.0000		Bankers Standard Ins Co	0.027%	1	0.000%	\$0
0.0000		Bristol W Ins Co	0.027%	1	0.000%	\$0
0.0000		Canal Ind Co	0.027%	1	0.000%	\$0
0.8910		Capitol Preferred Ins Co	0.404%	15	0.454%	\$31,466,492
0.5858	10835	Castle Key Ind Co	0.377%	14	0.644%	\$44,666,522

Policy Type: Homeowner

Premiums Year: 2009 Total Premiums for Index: \$6,932,273,774

States selected for Index: FL Complaint Set used: Confirmed Complaints

Complaint Inday	Casada	Database: I	Complaint Share	Camanlainta	Markat Chara	Dramilina
Complaint Index						Premiums
1.2808		Castle Key Ins Co	2.534%	94	1.979%	\$137,169,337
0.0000		Centennial Ins Co	0.000%	0	0.026%	\$1,835,112
0.0000		Chartis Specialty Ins Co	0.000%	0	0.012%	\$857,043
0.0000		Chubb Custom Ins Co	0.000%	0	0.062%	\$4,302,479
0.0000		Chubb Ind Ins Co	0.027%	1	0.000%	\$0
0.2317		Cincinnati Ins Co	0.054%	2	0.233%	\$16,130,642
1.9263		Citizens Prop Ins Corp	21.974%	815	11.407%	\$790,756,469
0.0000		Clarendon Natl Ins Co	0.243%	9	0.000%	\$0 \$0
0.0000		Clarendon Select Ins Co	0.917%	34	0.000%	\$0
0.0000		Companion Prop & Cas Ins Co	0.000% 0.027%	0	0.111%	\$7,696,900
0.0000		Continental Cas Co	0.027%	1 4	0.000%	\$0
1.2605		Cooperativa D Seguros Multiples PR		-	0.086%	\$5,931,168
0.0000		Coral Ins Co	1.051%	39	0.000%	(\$4,322,205)
0.7747		Cotton States Mut Ins Co	0.216%	8	0.278%	\$19,300,352
0.9218		Cypress Prop & Cas Ins Co	0.701%	26	0.761%	\$52,720,086
0.0000		Economy Premier Assur Co	0.000%	0	0.000%	(\$343,200)
0.3579		Edison Ins Co	0.270%	10	0.753%	\$52,222,950
0.0000		Electric Ins Co	0.000%	0	0.051%	\$3,554,382
851.0009		Empire Ind Ins Co	0.189%	7	0.000%	\$15,374
0.6844		Encompass Floridian Ind Co	0.027%	1	0.039%	\$2,730,837
0.2949		Encompass Floridian Ins Co	0.027%	1	0.091%	\$6,338,887
0.0000		Encompass Ins Co Of Amer	0.027%	1	0.000%	\$0
0.0000		Excalibur Reins Corp	0.027%	1	0.000%	\$0
0.0000		Federal Ins Co	0.000%	0	2.080%	\$144,221,673
1.8029		Federated Natl Ins Co	1.752%	65	0.972%	\$67,385,670
0.0997		Fidelity Fire & Cas Co	0.054%	2	0.541%	\$37,478,379
0.0000		Fidelity Natl Ins Co	0.081%	3	0.000%	\$0
0.1590		Fidelity Natl Prop & Cas Ins Co	0.027%	1	0.170%	\$11,756,391
0.3492		Firemans Fund Ins Co	0.189%	7	0.540%	\$37,463,839
0.0000		Firemans Fund Ins Co Of OH	0.000%	0	0.011%	\$731,132
0.0000		First Amer Prop & Cas Ins Co	0.000%	0	0.011%	\$793,425
0.2461		First Community Ins Co	0.108%	4	0.438%	\$30,383,219
0.7893		First Floridian Auto & Home Ins Co	0.404%	15	0.512%	\$35,521,412
1.1508		First Home Ins Co	0.539%	20	0.469%	\$32,483,083
0.3584		First Liberty Ins Corp	0.216%	8	0.602%	\$41,719,057
0.0000		First Natl Ins Co Of Amer	0.000%	0	0.001%	\$62,614
0.5695		First Protective Ins Co	0.674%	25	1.183%	\$82,042,950
0.4234		Florida Family Ins Co	0.404%		0.955%	\$66,212,414
0.4282		Florida Farm Bur Gen Ins Co	0.216%	8	0.504%	\$34,921,836
0.3146		Florida Farm Bureau Cas Ins Co	0.297%	11	0.943%	\$65,359,102
0.8631		Florida Peninsula Ins Co	2.157%	80	2.499%	\$173,244,486
0.0000		Florida Preferred Prop Ins Co	1.510%	56	0.000%	\$0
0.0000		Florida Select Ins Co	0.216%	8	0.000%	\$0
0.4654		Foremost Ins Co Grand Rapids MI	0.350%	13	0.753%	\$52,203,185
0.5761		Foremost Prop & Cas Ins Co	0.270%	10	0.468%	\$32,442,024
0.0000		Foremost Signature Ins Co	0.000%	0	0.027%	\$1,848,487
0.0000		Geico Gen Ins Co	0.027%	1	0.000%	\$0
0.8530		Geovera Specialty Ins Co	0.647%	24	0.759%	\$52,588,782
0.0000		Granada Ins Co	0.027%	1	0.000%	\$0
0.0000		Great Amer Ins Co	0.027%	1	0.000%	\$0
0.0000	20303	Great Northern Ins Co	0.000%	0	0.040%	\$2,765,948

Policy Type: Homeowner

Premiums Year: 2009 Total Premiums for Index: \$6,932,273,774

States selected for Index: FL Complaint Set used: Confirmed Complaints

Complaint Index	Cocode	Company Name	Complaint Share	Complaints	Market Share	Premiums
1.2083	12237	Gulfstream Prop & Cas Ins Co	0.836%	31	0.692%	\$47,952,686
0.0000		Hanover Ins Co	0.000%	0	0.000%	(\$40)
0.0000	21806	Harbor Specialty Ins Co	0.135%	5	0.000%	\$0
0.0000	22357	Hartford Accident & Ind Co	0.000%	0	0.000%	(\$3,250)
19.4042	29424	Hartford Cas Ins Co	0.108%	4	0.006%	\$385,286
0.0000		Hartford Fire In Co	0.324%	12	0.000%	(\$213,448)
1.8002		Hartford Ins Co Of The Midwest	1.752%	65	0.973%	\$67,485,020
0.0000		Hartford Ins Co Of The Southeast	0.108%	4	0.000%	(\$214,089)
0.0000		Hartford Underwriters Ins Co	0.000%	0	0.003%	\$210,110
0.0000		Hermitage Ins Co	0.027%	1	0.000%	\$0
0.1461	12306	Hillcrest Ins Co	0.054%	2	0.369%	\$25,592,027
0.4437	12944	Homeowners Choice Prop & Cas Ins Co	0.593%	22	1.337%	\$92,683,022
4.5359	11156	Homesite Ins Co of FL	0.162%	6	0.036%	\$2,472,360
1.1945		Homewise Ins Co	0.593%	22	0.497%	\$34,422,650
0.3227	12582	Homewise Preferred Ins Co	0.701%	26	2.172%	\$150,587,501
26.7316		Horace Mann Ins Co	0.324%	12	0.012%	\$839,025
0.7761	29068	IDS Prop Cas Ins Co	0.054%	2	0.069%	\$4,816,642
0.0000	27960	Illinois Union Ins Co	0.000%	0	0.002%	\$129,320
0.0000		Imperial Fire & Cas Ins Co	0.027%	1	0.000%	\$0
0.0000		Indemnity Ins Co Of North Amer	0.027%	1	0.000%	\$0
0.0000	14354	Jewelers Mut Ins Co	0.027%	1	0.000%	\$0
0.0000	35637	Landmark Ins Co	0.027%	1	0.000%	\$0
0.3398	19437	Lexington Ins Co	0.162%	6	0.476%	\$33,001,884
0.0000	10955	Liberty Amer Ins Co	0.189%	7	0.000%	(\$40,107)
0.0000	32760	Liberty Amer Select Ins Co	0.000%	0	0.000%	(\$108,819)
0.5796	23035	Liberty Mut Fire Ins Co	1.186%	44	2.047%	\$141,886,561
0.0000	23043	Liberty Mut Ins Co	1.294%	48	0.000%	\$0
0.0000	13141	Magnolia Ins Co	0.027%	1	0.000%	\$0
0.0000	28932	Markel Amer Ins Co	0.000%	0	0.001%	\$48,525
0.0000	33650	Mendota Ins Co	0.027%	1	0.000%	\$0
0.0000	31968	Merastar Ins Co	0.000%	0	0.008%	\$533,806
0.0000	11202	Mercury Ins Co of FL	0.108%	4	0.000%	\$0
0.0000	24821	Meritplan Ins Co	0.108%	4	0.000%	\$0
0.2604	40169	Metropolitan Cas Ins Co	0.054%	2	0.207%	\$14,353,031
0.0000	25321	Metropolitan Drt Prop & Cas Ins Co	0.027%	1	0.000%	\$0
0.0000	34339	Metropolitan Grp Prop & Cas Ins Co	0.027%	1	0.000%	\$0
0.0000		Metropolitan Prop & Cas Ins Co	0.027%	1	0.000%	(\$814,699)
0.4381	12957	Modern USA Ins Co	0.162%	6	0.369%	\$25,595,523
0.0000		National Cas Co	0.027%	1	0.000%	\$0
0.0000		National Liab & Fire Ins Co	0.270%	10	0.000%	\$0
0.0000	19445	National Union Fire Ins Co Of Pitts	0.054%	2	0.000%	\$0
0.0000	23760	Nationwide Gen Ins Co	0.027%	1	0.000%	\$0
0.0000	25453	Nationwide Ins Co Of Amer	0.027%	1	0.000%	\$0
1.2817	10948	Nationwide Ins Co Of FL	2.373%	88	1.851%	\$128,325,482
0.0000		Nationwide Mut Fire Ins Co	0.027%	1	0.000%	\$0
0.0000	23787	Nationwide Mut Ins Co	0.054%	2	0.000%	\$0
3.2025		New Hampshire Ins Co	0.216%	8	0.067%	\$4,668,891
0.0000	25038	North Amer Capacity Ins Co	0.027%	1	0.000%	\$0
0.0000	39462	North Pointe Cas Ins Co	0.108%	4	0.000%	\$0
0.0000		North Pointe Ins Co	0.108%	4	0.000%	\$0
1.2462	12568	Northern Capital Ins Co	1.860%	69	1.493%	\$103,481,993

Policy Type: Homeowner

Premiums Year: 2009 Total Premiums for Index: \$6,932,273,774

States selected for Index: FL Complaint Set used: Confirmed Complaints

Complaint Index	Cocode	Company Name	Complaint Share	Complaints	Market Share	Premiums
0.0000	13023	Northern Capital Select Ins Co	0.701%	26	0.000%	\$0
0.0000	40231	Old Dominion Ins Co	0.000%	0	0.020%	\$1,420,284
0.6278	12954	Olympus Ins Co	0.647%	24	1.031%	\$71,455,516
0.5897	38644	Omega Ins Co	0.324%	12	0.549%	\$38,031,253
0.0000	32700	Owners Ins Co	0.000%	0	0.012%	\$844,177
0.0000	20346	Pacific Ind Co	0.000%	0	0.034%	\$2,354,690
0.0000	32859	Penn Amer Ins Co	0.027%	1	0.000%	\$0
0.0000		Pennsylvania Manufacturers Assoc Ins	0.027%	1	0.000%	\$0
3.4970		Peoples Trust Ins Co	1.833%	68	0.524%	\$36,344,282
0.0000	13687	Prepared Ins Co	0.000%	0	0.000%	\$19,369
0.0000		Privilege Underwriters Recp Exch	0.000%	0	0.350%	\$24,243,980
0.0000	34690	Property & Cas Ins Co Of Hartford	0.000%	0	0.000%	\$3,492
0.0000	11853	Ranchers & Farmers Ins Co	0.000%	0	0.000%	\$2,074
0.0000		Republic Western Ins Co	0.054%	2	0.000%	\$0
0.0000		Rockhill Ins Co	0.000%	0	0.004%	\$281,205
0.5708		Royal Palm Ins Co	1.267%	47	2.220%	\$153,912,280
1.1379		Safe Harbor Ins Co	0.216%	8	0.190%	\$13,140,882
0.0000	24740	Safeco Ins Co Of Amer	0.108%	4	0.000%	\$0
0.0000		Safeco Surplus Lines Ins Co	0.027%	1	0.000%	\$0
0.4549	17248	Safeway Prop Ins Co	0.189%	7	0.415%	\$28,762,201
0.0000		Sawgrass Mutual Ins Co	0.000%	0	0.049%	\$3,389,681
1.3044	41297	Scottsdale Ins Co	0.108%	4	0.083%	\$5,731,722
0.5580	10117	Security First Ins Co	0.755%	28	1.353%	\$93,783,488
0.0000	11000	Sentinel Ins Co Ltd	0.000%	0	0.000%	(\$101)
43.4297	24988	Sentry Ins A Mut Co	0.027%	1	0.001%	\$43,036
86.6795	36560	Service Ins Co	0.081%	3	0.001%	\$64,688
0.0000	10661	Southern Family Ins Co	0.054%	2	0.000%	\$0
0.8298	10136	Southern Fidelity Ins Co Inc	0.863%	32	1.040%	\$72,077,208
1.5968		Southern Oak Ins Co	1.213%	45	0.760%	\$52,673,541
0.0000		Southern Owners Ins Co	0.000%	0	0.125%	\$8,643,474
0.4363		St Johns Ins Co Inc	1.699%	63	3.893%	\$269,871,393
0.0000		Star & Shield Ins Exch	0.000%	0	0.003%	\$226,268
0.0000	11502	State Auto FL Ins Co	0.081%	3	0.000%	\$0
0.5639	10739	State Farm FL Ins Co	7.226%	268	12.814%	\$888,326,215
0.0000		State Farm Fire & Cas Co	0.189%	7	0.000%	\$0
0.0000	25151	State Farm Gen Ins Co	0.027%	1	0.000%	\$0
0.0000		State Farm Mut Auto Ins Co	0.108%	4	0.000%	\$0
0.0000		State Natl Ins Co Inc	0.027%	1	0.000%	\$0
1.0433		Sunshine State Ins Co	1.375%	51	1.318%	\$91,364,079
0.1770		Teachers Ins Co	0.054%	2	0.305%	\$21,114,325
0.0000		Tokio Marine & Nichido Fire Ins Co	0.000%	0	0.000%	\$6,621
1.4877		Tower Hill Preferred Ins Co	1.510%	56	1.015%	\$70,352,763
0.5578		Tower Hill Prime Ins Co	0.728%	27	1.305%	\$90,473,909
0.5980		Tower Hill Select Ins Co	0.593%	22	0.992%	\$68,766,816
0.0000		Travelers Cas Ins Co Of Amer	0.054%	2	0.000%	\$0
0.0000		Travelers Home & Marine Ins Co	0.054%	2	0.000%	\$0
0.0000		Travelers Ind Co Of Amer	0.000%	0	0.030%	\$2,065,553
2433.6500		Twin City Fire Ins Co Co	0.027%	1	0.000%	\$768
0.5374		USAA Cas Ins Co	0.998%	37	1.856%	\$128,690,223
1.1333		USAA Gen Ind Co	0.027%	1	0.024%	\$1,649,163
0.0000	12152	USIC of FL Inc	0.027%	1	0.000%	(\$8,818)

Policy Type: Homeowner

Premiums Year: 2009 Total Premiums for Index: \$6,932,273,774

States selected for Index: FL Complaint Set used: Confirmed Complaints

Complaint Index	Cocode	Company Name	Complaint Share	Complaints	Market Share	Premiums
0.0000	11142	United Cas Ins Co Of Amer	0.270%	10	0.000%	\$0
1.0535	13021	United Fire & Cas Co	0.027%	1	0.026%	\$1,774,076
2.1059	10969	United Prop & Cas Ins Co	4.098%	152	1.946%	\$134,906,455
0.0689	25941	United Serv Automobile Assn	0.216%	8	3.130%	\$216,976,043
0.9826	11986	Universal Ins Co of NA	1.591%	59	1.619%	\$112,221,995
1.0313	10861	Universal Prop & Cas Ins	7.549%	280	7.320%	\$507,449,768
0.0000	10954	Vanguard Fire & Cas Co	0.404%	15	0.000%	\$0
0.0000	20397	Vigilant Ins Co	0.000%	0	0.015%	\$1,043,974
0.9922	40428	Voyager Ind Ins Co	0.081%	3	0.082%	\$5,650,954
0.0000	35971	Voyager Prop & Cas Ins Co	0.027%	1	0.000%	\$0
0.0000	25011	Wesco Ins Co	0.027%	1	0.000%	\$0
0.0000	13250	Workmens Auto Ins Co	0.000%	0	0.000%	\$369
0.0000	16535	Zurich Amer Ins Co	0.027%	1	0.000%	\$0

Policy Type: Commercial Property

Premiums Year: 2009 Total Premiums for Index: \$2,502,095,221

States selected for Index: FL Complaint Set used: Confirmed Complaints

Complaint Index		Company Name	Complaint Share	Complaints	Market Share	Premiums
0.0000		21st Century Centennial Ins Co	0.000%		0.015%	\$383,314
0.0000		21st Century Premier Ins Co	0.000%	0	0.000%	\$2,903
0.0000		ACA Home Ins Corp	0.000%	0	0.000%	\$5,260
0.0000		AIX Specialty Ins Co	0.000%	0	0.043%	\$1,081,861
0.0000		ASI Assur Corp	0.000%	0	0.016%	\$403,081
0.0000		ASI Lloyds	0.000%	0	0.000%	\$2,050
0.0000	13142	ASI Preferred Ins Corp	0.000%	0	0.007%	\$165,593
0.0000		AXA Art Ins Corp	0.000%	0	0.084%	\$2,109,210
0.0000	33022	AXA Ins Co	0.000%	0	0.026%	\$661,288
0.0000	20370	AXIS Reins Co	0.000%	0	0.215%	\$5,374,577
20.2648	26620	AXIS Surplus Ins Co	0.980%	1	0.048%	\$1,210,491
0.0000	22667	Ace Amer Ins Co	0.000%	0	2.584%	\$64,646,819
0.0000	20702	Ace Fire Underwriters Ins Co	0.000%	0	0.014%	\$359,473
0.0000	26417	Ace Ins Co Of The Midwest	0.000%	0	0.005%	\$123,507
0.0000		Ace Prop & Cas Ins Co	0.000%	0	0.007%	\$163,287
0.0000	10324	Addison Ins Co	0.000%	0	0.018%	\$443,389
0.0000	24856	Admiral Ins Co	0.000%	0	0.000%	\$11,982
67.1772	39381	Adriatic Ins Co	0.980%	1	0.015%	\$365,159
0.0000	36153	Aetna Ins Co of CT	0.000%	0	0.003%	\$85,692
0.0000	10014	Affiliated Fm Ins Co	0.000%	0	0.220%	\$5,507,154
0.0000	35300	Allianz Global Risks US Ins Co	0.000%	0	0.162%	\$4,062,630
0.0000	42579	Allied Prop & Cas Ins Co	0.000%	0	0.018%	\$453,775
0.0000	19232	Allstate Ins Co	0.000%	0	0.032%	\$793,223
0.0000	17230	Allstate Prop & Cas Ins Co	0.000%	0	0.267%	\$6,680,806
2.2002	19720	American Alt Ins Corp	0.980%	1	0.446%	\$11,149,382
0.0000	21849	American Automobile Ins Co	0.000%	0	0.196%	\$4,908,855
0.0000	10111	American Bankers Ins Co Of FL	0.000%	0	0.432%	\$10,815,816
0.0000	12601	American Capital Assur Corp	0.000%	0	2.056%	\$51,448,000
1.5374	20427	American Cas Co Of Reading PA	0.980%	1	0.638%	\$15,955,817
0.1506	12968	American Coastal Ins Co	0.980%	1	6.511%	\$162,907,122
0.0000	19690	American Economy Ins Co	0.000%	0	0.630%	\$15,755,401
0.0000	35351	American Empire Surplus Lines Ins Co	0.000%	0	0.037%	\$926,205
0.0000	23450	American Family Home Ins Co	0.000%	0	0.015%	\$367,175
0.0000	24066	American Fire & Cas Co	0.000%	0	0.035%	\$872,267
0.0000	26247	American Guar & Liab Ins	0.000%	0	0.163%	\$4,080,558
0.0000	19380	American Home Assur Co	0.000%	0	0.829%	\$20,745,739
0.0000		American Ins Co	0.000%	0	0.315%	\$7,887,219
0.0000		American Modern Home Ins Co	0.000%	0	0.011%	\$263,367
0.0000	12314	American Modern Ins Co of FL	0.980%	1		\$0
0.0000	28401	American Natl Prop & Cas Co	0.000%	0	0.032%	\$789,432
0.0000	12190	American Pet Ins Co	0.000%	0	0.003%	\$85,015
0.0000		American Reliable Ins Co	0.000%	0	0.095%	\$2,377,452
0.0000		American Road Ins Co	0.000%	0	0.007%	\$177,055
0.0000	39969	American Safety Cas Ins Co	0.000%	0	0.000%	\$6,629
0.0000	25433	American Safety Ind Co	0.000%	0	0.021%	\$527,287
0.0000		American Safety Ins Co	0.000%	0	0.033%	\$831,271
0.0000		American Security Ins Co	0.000%	0	0.000%	\$7,292
0.0000	41998	American Southern Home Ins Co	0.000%	0	0.068%	\$1,689,326
0.0000	10235	American Southern Ins Co	0.000%	0	0.033%	\$820,116
0.0000	19704	American States Ins Co	0.000%	0	0.573%	\$14,330,760
0.0000	10872	American Strategic Ins Corp	0.000%	0	0.842%	\$21,061,095

Policy Type: Commercial Property

Premiums Year: 2009 Total Premiums for Index: \$2,502,095,221

States selected for Index: FL Complaint Set used: Confirmed Complaints

Complaint Index	Cocode	Company Name	Complaint Share	Complaints	Market Share	Premiums
0.0000	12359	American Traditions Ins Co	0.000%	0	0.002%	\$52,164
0.0000	35912	American Western Home Ins Co	0.000%	0	0.073%	\$1,829,542
0.0000	40142	American Zurich Ins Co	0.000%	0	0.171%	\$4,281,113
0.0000	19488	Amerisure Ins Co	0.000%	0	0.046%	\$1,146,546
0.0000	23396	Amerisure Mut Ins Co	0.000%	0	0.327%	\$8,176,314
0.0000	27928	Amex Assur Co	0.000%	0	0.419%	\$10,493,881
0.0000	19976	Amica Mut Ins Co	0.000%	0	0.051%	\$1,286,913
0.0000	10316	Appalachian Ins Co	0.000%	0	0.154%	\$3,864,769
0.0000	11150	Arch Ins Co	0.000%	0	0.141%	\$3,519,342
15.3204	21199	Arch Speciaity Ins Co	0.980%	1	0.064%	\$1,601,156
0.0000	19860	Argonaut Great Central Ins Co	0.000%	0	0.017%	\$413,589
0.0000	19801	Argonaut Ins Co	0.000%	0	0.066%	\$1,644,237
0.0000	19828	Argonaut Midwest Ins Co	0.000%	0	0.000%	\$829
0.0000	13038	Ark Royal Ins Co	0.000%	0	0.001%	\$36,521
0.0000	41459	Armed Forces Ins Exch	0.000%	0	0.032%	\$798,943
40.5322	10717	Aspen Specialty Ins Co	0.980%	1	0.024%	\$605,206
0.0000		Associated Ind Corp	0.000%	0	0.260%	\$6,506,750
0.0000	35629	Association Cas Ins Co	0.000%	0	0.000%	\$2,866
0.0000		Assurance Co Of Amer	0.000%	0	1.579%	\$39,518,197
154.2847	42846	Atlantic Cas Ins Co	0.980%	1	0.006%	\$158,994
0.0000		Atlantic Mut Ins Co	0.000%	0	0.006%	\$162,291
0.0000		Atlantic Specialty Ins Co	0.000%	0	0.010%	\$238,584
0.0000	12813	Auto Club Ins Co of FL	0.000%	0	0.003%	\$64,734
0.0000		Auto Owners Ins Co	0.000%	0	0.123%	\$3,085,948
0.0000	19062	Automobile Ins Co Of Hartford CT	0.000%	0	0.004%	\$91,829
0.0000		Axis Ins Co	0.000%	0	0.044%	\$1,107,664
0.0000	38245	BCS Ins Co	0.000%	0	0.094%	\$2,341,083
22.5239	24813	Balboa Ins Co	0.980%	1	0.044%	\$1,089,080
273.2684	33162	Bankers Ins Co	1.961%	2	0.007%	\$179,533
0.0000	20095	Bituminous Cas Corp	0.000%	0	0.031%	\$766,108
0.0000		Bituminous Fire & Marine Ins Co	0.000%	0	0.008%	\$191,406
0.0000		Brotherhood Mut Ins Co	0.000%	0	0.006%	\$146,786
0.0000	23620	Burlington Ins Co	0.000%	0	0.011%	\$269,168
0.0000		Camden Fire Ins Assoc	0.000%	0	0.024%	\$590,436
0.0000	10464	Canal Ins Co	0.000%	0	0.031%	\$768,419
0.0000	32930	Capacity Ins Co	0.000%	0	0.144%	\$3,594,008
0.0000		Capitol Ind Corp	0.000%	0	0.000%	\$2,849
0.0000	10328	Capitol Specialty Ins Corp	0.000%	0	0.002%	\$38,610
0.0000	10510	Carolina Cas Ins Co	0.000%	0	0.016%	\$393,858
0.0000		Castle Key Ind Co	0.000%	0	0.027%	\$666,652
0.0000	30511	Castle Key Ins Co	0.000%	0	0.449%	\$11,223,839
0.0000	40134	Castlepoint Natl Ins Co	0.000%	0	0.013%	\$317,957
0.0000		Caterpillar Ins Co	0.000%	0		\$354,363
0.0000		Catlin Ins Co	0.000%	0	0.117%	\$2,915,687
0.0000		Catlin Specialty Ins Co	0.000%	0	0.028%	\$707,423
0.0000		Centennial Ins Co	0.000%	0	0.004%	\$107,162
0.0000		Central States Ind Co Of Omaha	0.000%	0	0.005%	\$123,711
7.8501		Century Surety Co	1.961%	2	0.250%	\$6,249,665
1.6646		Charter Oak Fire Ins Co	0.980%	1	0.589%	\$14,736,607
0.0000		Chartis Prop Cas Co	0.000%	0		\$7,290,524
0.0000		Chartis Specialty Ins Co	0.000%	0		\$1,000

Policy Type: Commercial Property

Premiums Year: 2009 Total Premiums for Index: \$2,502,095,221

States selected for Index: FL Complaint Set used: Confirmed Complaints

Complaint Index	Cocode	Company Name	Complaint Share	Complaints	Market Share	Premiums
0.0000	10499	Chrysler Ins Co	0.000%	0	0.000%	\$11,245
0.7269		Chubb Custom Ins Co	0.980%	1	1.349%	\$33,747,760
0.0000	10052	Chubb Natl Ins Co	0.000%	0	0.005%	\$124,775
0.0000	18767	Church Mut Ins Co	0.000%	0	0.336%	\$8,409,931
0.0000		Cincinnati Ins Co	0.000%	0	0.379%	\$9,494,015
0.0000		Citizens Prop Ins Corp	12.745%	13	0.000%	\$0
0.0000	34347	Colonial Amer Cas & Surety Co	0.000%	0	0.001%	\$14,739
5.9300	39993	Colony Ins Co	1.961%	2	0.331%	\$8,273,341
6.3661	31127	Columbia Cas Co	0.980%	1	0.154%	\$3,853,280
0.0000	19410	Commerce & Industry Ins Co	0.000%	0	0.014%	\$339,762
0.0000	12566	Commercial Ins Alliance Recip Ins C	0.000%	0	0.038%	\$952,321
0.0000	10220	Commonwealth Ins Co Of Amer	0.000%	0	0.003%	\$73,499
0.0000	12157	Companion Prop & Cas Ins Co	0.000%	0	0.154%	\$3,845,543
0.0000	13124	Companion Specialty Ins Co	0.000%	0	0.125%	\$3,132,554
0.0000	20443	Continental Cas Co	0.000%	0	3.175%	\$79,452,170
0.0000	35289	Continental Ins Co	0.000%	0	1.449%	\$36,245,738
0.0000	20966	Cotton States Mut Ins Co	0.000%	0	0.010%	\$245,868
0.0000	31348	Crum & Forster Ind Co	0.000%	0	0.000%	\$5,076
0.0000	10847	Cumis Ins Society Inc	0.000%	0	0.185%	\$4,638,759
0.0000		Cypress Prop & Cas Ins Co	0.000%	0	0.000%	\$11,477
0.0000	35483	Daily Underwriters Of Amer	0.000%	0	0.014%	\$342,605
0.0000		Delos Ins Co	0.000%	0	0.007%	\$171,113
0.0000	42587	Depositors Ins Co	0.000%	0	0.087%	\$2,177,203
0.0000	42048	Diamond State Ins Co	0.000%	0	0.068%	\$1,711,580
0.0000	36463	Discover Prop & Cas Ins Co	0.000%	0	0.002%	\$56,746
0.0000	21261	Electric Ins Co	0.000%	0	0.005%	\$127,697
0.0000	25186	Emc Prop & Cas Ins Co	0.000%	0	0.000%	\$625
0.0000	21326	Empire Fire & Marine Ins Co	0.000%	0	0.051%	\$1,268,685
0.0000	21334	Empire Ind Ins Co	0.000%	0	3.365%	\$84,207,403
0.0000	20648	Employers Fire Ins Co	0.000%	0	0.090%	\$2,248,728
0.0000	21458	Employers Ins of Wausau	0.000%	0	0.056%	\$1,406,767
0.0000	21415	Employers Mut Cas Co	0.000%	0	0.002%	\$49,963
0.0000	11996	Encompass Floridian Ind Co	0.000%	0	0.009%	\$221,586
0.0000	11993	Encompass Floridian Ins Co	0.000%	0	0.021%	\$517,565
0.0000	41718	Endurance Amer Specialty Ins Co	0.000%	0	0.001%	\$15,870
0.0000		Essentia Ins Co	0.000%	0	0.014%	\$339,798
5.1041		Essex Ins Co	1.961%	2	0.384%	\$9,612,091
0.0000		Evanston Ins Co	0.000%	0	0.057%	\$1,432,588
0.0000		Everest Ind Ins Co	0.980%	1	0.000%	\$0
0.0000		Everest Natl Ins Co	0.000%	0	0.056%	\$1,403,255
0.0000		Executive Risk Speciality Ins Co	0.000%	0	0.000%	\$8,443
0.0000	12842	FCCI Advantage Ins Co	0.000%	0	0.051%	\$1,287,631
0.0000	33472	FCCI Commercial Ins Co	0.000%	0	0.354%	\$8,851,643
0.0000	10178	FCCI Ins Co	0.000%	0	0.130%	\$3,251,466
0.0000	21482	Factory Mut Ins Co	0.000%	0	0.801%	\$20,035,474
0.0000	13838	Farmland Mut Ins Co	0.000%	0	0.003%	\$70,686
0.0000	20281	Federal Ins Co	0.000%	0	2.914%	\$72,918,096
0.0000	13935	Federated Mut Ins Co	0.000%	0	0.231%	\$5,785,730
0.0000		Federated Rural Electric Ins Exch	0.000%	0	0.006%	\$161,916
0.0000	20204	Federated Serv Ins Co	0.000%	0	0.001%	\$23,194
0.0000	20304	reacrated Servins Co	0.00070			

Policy Type: Commercial Property

Premiums Year: 2009 Total Premiums for Index: \$2,502,095,221

States selected for Index: FL Complaint Set used: Confirmed Complaints

0.0000	Cocode Company Name	Complaint Share		Market Share	
	16578 Fidelity Natl Prop & Cas Ins Co	0.000%	0	0.001%	Premiums \$12,949
U.61911	21873 Firemans Fund Ins Co	1.961%	2	2.394%	\$59,898,654
	39640 Firemans Fund Ins Co Of OH	0.000%	0	0.001%	\$29,167
	37710 First Amer Prop & Cas Ins Co	0.000%	0	0.000%	\$1,859
	29980 First Colonial Ins Co	0.000%	0	0.002%	\$42,613
	10347 First Commercial Ins Co	1.961%	2	0.000%	\$0
	13990 First Community Ins Co	0.000%	0	0.723%	\$18,094,862
	10647 First Floridian Auto & Home Ins Co	0.000%	0	0.021%	\$518,143
	10149 First Home Ins Co	0.000%	0	0.008%	\$191,882
	33588 First Liberty Ins Corp	0.000%	0	0.022%	\$555,998
	10657 First Mercury Ins Co	2.941%	3	0.000%	\$8,399
	24724 First Natl Ins Co Of Amer	0.000%	0	0.188%	\$4,697,008
	34916 First Specialty Ins Corp	0.000%	0	0.001%	\$22,949
	21817 Florida Farm Bur Gen Ins Co	0.000%	0	0.326%	\$8,158,636
	10132 Florida Peninsula Ins Co	0.980%	1	0.001%	\$15,043
	11185 Foremost Ins Co Grand Rapids MI	0.000%	0	0.004%	\$107,183
	10833 Gemini Ins Co	0.000%	0	0.011%	\$263,545
	24414 General Cas Co Of WI	0.000%	0	0.002%	\$40,140
	24732 General Ins Co Of Amer	0.000%	0	0.124%	\$3,094,930
	37362 General Star Ind Co	0.980%	1	0.002%	\$45,779
	11231 Generali Us Branch	0.000%	0	0.025%	\$618,232
	11258 Georgia Cas & Surety Co	0.000%	0	0.000%	\$1,764
	43265 Gramercy Ins Co	0.000%	0	0.019%	\$465,816
	16870 Granada Ins Co	1.961%	2	0.195%	\$4,883,806
	23809 Granite State Ins Co	0.000%	0	0.100%	\$2,497,588
	25984 Graphic Arts Mut Ins Co	0.000%	0	0.000%	\$3,510
	26832 Great Amer Alliance Ins Co	0.000%	0	0.005%	\$129,216
	26344 Great Amer Assur Co	0.000%	0	0.251%	\$6,271,862
	37532 Great Amer E&S Ins Co	0.000%	0	0.000%	\$12,407
5.6605	16691 Great Amer Ins Co	0.980%	1	0.173%	\$4,333,619
	22136 Great Amer Ins Co of NY	0.000%	0	1.266%	\$31,678,146
0.0000	33723 Great Amer Spirit Ins Co	0.000%	0	0.001%	\$13,977
0.0000	25224 Great Divide Ins Co	0.000%	0	0.026%	\$639,846
0.0000	20303 Great Northern Ins Co	0.000%	0	0.194%	\$4,863,432
0.0000	11371 Great West Cas Co	0.000%	0	0.016%	\$406,971
0.0000	22322 Greenwich Ins Co	0.000%	0	0.001%	\$13,687
0.0000	42331 Guideone Amer Ins Co	0.000%	0	0.009%	\$228,262
0.0000	42803 Guideone Elite Ins Co	0.000%	0	0.613%	\$15,331,065
0.0000	15032 Guideone Mut Ins Co	0.000%	0	0.179%	\$4,470,311
0.0000	14559 Guideone Specialty Mut Ins Co	0.000%	0	0.068%	\$1,692,779
	12237 Gulfstream Prop & Cas Ins Co	0.000%	0	0.001%	\$34,350
0.0000	36064 Hanover Amer Ins Co	0.000%	0	0.072%	\$1,803,006
	22292 Hanover Ins Co	0.000%	0	0.597%	\$14,928,341
0.0000	26433 Harco Natl Ins Co	0.000%	0	0.003%	\$73,510
0.0000	13382 Harleysville Atlantic Ins Co	0.000%	0	0.004%	\$94,652
0.0000	14168 Harleysville Mut Ins Co	0.000%	0	0.025%	\$627,049
0.0000	22357 Hartford Accident & Ind Co	0.000%	0	0.018%	\$450,782
0.0000	29424 Hartford Cas Ins Co	0.000%	0	0.719%	\$17,990,577
1.2116	19682 Hartford Fire In Co	0.980%	1	0.809%	\$20,247,061
0.0000	37478 Hartford Ins Co Of The Midwest	0.000%	0	0.073%	\$1,819,718
0.0000	38261 Hartford Ins Co Of The Southeast	0.000%	0	0.309%	\$7,721,925

Policy Type: Commercial Property

Premiums Year: 2009 Total Premiums for Index: \$2,502,095,221

States selected for Index: FL Complaint Set used: Confirmed Complaints

Complaint Index		, 3	Complaint Share	Complaints	Market Share	Premiums
0.0000	11452	Hartford Steam Boil Inspec & Ins Co	0.000%	0	0.108%	\$2,690,200
0.0000	29890	Hartford Steam Boil Inspec Ins Co CT	0.000%	0	0.000%	\$953
0.0000	30104	Hartford Underwriters Ins Co	0.000%	0	0.043%	\$1,078,788
0.0000		Heritage Cas Ins Co	0.000%	0	0.003%	\$69,001
17.2137	18376	Hermitage Ins Co	0.980%	1	0.057%	\$1,425,050
0.0000	12306	Hillcrest Ins Co	0.000%	0	0.004%	\$98,692
0.0000	10200	Hiscox Ins Co Inc	0.000%	0	0.006%	\$161,536
0.0000	34452	Homeland Ins Co of NY	0.000%	0	0.002%	\$55,000
0.0000	22578	Horace Mann Ins Co	0.000%	0	0.000%	\$910
0.0000	10069	Housing Authority Prop A Mut Co	0.000%	0	0.000%	\$34
0.0000	42374	Houston Cas Co	0.000%	0	0.032%	\$798,179
0.0000	25054	Hudson Ins Co	0.000%	0	0.003%	\$76,336
0.0000	37079	Hudson Specialty Ins Co	0.000%	0	0.103%	\$2,570,481
0.0000	23817	Illinois Natl Ins Co	0.000%	0	0.038%	\$943,788
0.0000	27960	Illinois Union Ins Co	0.000%	0	0.281%	\$7,024,990
0.0000	43575	Indemnity Ins Co Of North Amer	0.000%	0	0.303%	\$7,586,863
0.0000		Indian Harbor Ins Co	0.000%	0	0.010%	\$241,949
0.0000	14265	Indiana Lumbermens Mut Ins Co	0.000%	0	0.002%	\$60,166
24.1607	19429	Insurance Co Of The State Of PA	0.980%	1	0.041%	\$1,015,298
0.0000		Insurance Co Of The West	0.000%	0	0.001%	\$30,013
0.0000	22713	Insurance Co of N Amer	0.000%	0	0.157%	\$3,920,466
0.0000		Interstate Fire & Cas Co	0.000%	0		\$7,650
0.0000		Ironshore Ind Inc	0.000%	0	0.001%	\$12,954
0.0000		Ironshore Specialty Ins Co	0.980%	1	0.000%	\$0
0.0000		James River Ins Co	0.000%	0		\$21,026
0.0000		Jewelers Mut Ins Co	0.000%	0	0.444%	\$11,108,322
0.0000		LM Ins Corp	0.000%	0	0.025%	\$620,581
67.8172		Lancer Ins Co	0.980%	1	0.014%	\$361,713
0.0000		Landmark Amer Ins Co	0.000%	0	0.379%	\$9,484,156
3.0291		Lexington Ins Co	2.941%	3	0.971%	\$24,294,628
0.0000		Liberty Ins Corp	0.000%	0	0.001%	\$20,048
0.0000		Liberty Ins Underwriters Inc	0.000%	0		\$279,040
0.0000		Liberty Mut Fire Ins Co	0.000%	0		\$4,273,444
0.0000		Liberty Mut Ins Co	0.000%	0	3.182%	\$79,608,958
0.0000		Liberty Surplus Ins Corp	0.000%	0		\$23,369
0.0000		Lincoln Gen Ins Co	0.000%	0	0.001%	\$22,299
0.0000		Lumbermens Underwriting Alliance	0.000%	0	0.003%	\$80,919
0.0000		Lyndon Prop Ins Co	0.000%	0		\$98,903
0.0000		Lyndon Southern Ins Co	0.000%	0		\$5,148,158
0.0000		MSA Ins Co	0.000%	0		\$9,204,923
0.0000		MT Hawley Ins Co	0.000%	0		\$195,637
0.0000		Machinery Ins Inc Assessable Mut Co	0.000%	0		\$908
0.0000		Maiden Specialty Ins Co	0.000%	0		\$73,487
2.2154		Mapfre Ins Co of Fl	0.980%	1	0.443%	\$11,072,546
2.2843		Markel Amer Ins Co	0.980%	1	0.429%	\$10,738,552
0.0000		Markel Ins Co	0.000%	0		\$2,669,841
0.0000		Maryland Cas Co	0.000%	0		\$32,251,637
0.0000		Massachusetts Bay Ins Co	0.000%	0		\$3,902,843
0.0000		Max Amer Ins Co	0.000%	0		\$3,208,943
0.0000		Max Specialty Ins Co	0.000%	0		\$1,385,161
0.0000		Maxum Ind Co	0.000%	0		
0.0000	20/43	IVIANUITI IIIU CU	0.000%	U	0.020%	\$512,335

Policy Type: Commercial Property

Premiums Year: 2009 Total Premiums for Index: \$2,502,095,221

States selected for Index: FL Complaint Set used: Confirmed Complaints

Complaint Index	Cocode	Company Name	Complaint Share	Complaints	Market Share	Premiums
0.0000		Merastar Ins Co	0.000%	0	0.000%	\$5,457
0.0000		Metropolitan Cas Ins Co	0.000%	0	0.011%	\$266,305
0.0000		Metropolitan Prop & Cas Ins Co	0.000%	0	0.011%	\$276,608
49.3215		Mid Continent Cas Co	0.980%	1	0.020%	\$497,356
0.0000		Middlesex Ins Co	0.000%	0	0.007%	\$184,681
0.0000		Mitsui Sumitomo Ins Co of Amer	0.000%	0	0.046%	\$1,162,589
0.0000		Mitsui Sumitomo Ins USA Inc	0.000%	0	0.006%	\$142,064
0.0000	12957	Modern USA Ins Co	0.000%	0	0.001%	\$23,052
0.0000		Montpelier US Ins Co	0.000%	0	0.002%	\$52,973
98.7196	26522	Mount Vernon Fire Ins Co	0.980%	1	0.010%	\$248,485
0.0000	23663	National Amer Ins Co	0.000%	0	0.000%	\$250
0.0000	11991	National Cas Co	0.000%	0	0.112%	\$2,793,597
27.4157	15679	National Fire & Ind Exch	0.980%	1	0.036%	\$894,757
0.0000	20079	National Fire & Marine Ins Co	0.000%	0	0.175%	\$4,370,867
0.0000	20478	National Fire Ins Co Of Hartford	0.000%	0	0.094%	\$2,341,228
7.0161	12216	National Grp Ins Co	1.961%	2	0.279%	\$6,992,626
0.0000	42137	National Ind Co Of The South	0.000%	0	0.013%	\$325,243
0.0000	32620	National Interstate Ins Co	0.000%	0	0.026%	\$657,038
29.8021	20052	National Liab & Fire Ins Co	10.784%	11	0.362%	\$9,054,178
0.0000	12114	National Security Fire & Cas Co	0.000%	0	0.004%	\$105,551
0.0000	22608	National Specialty Ins Co	0.000%	0	0.019%	\$475,300
0.0000	21881	National Surety Corp	0.000%	0	0.311%	\$7,780,887
0.0000	20141	National Trust Ins Co	0.000%	0	0.023%	\$568,361
0.0000	19445	National Union Fire Ins Co Of Pitts	0.000%	0	0.944%	\$23,621,515
0.0000	28223	Nationwide Agribusiness Ins Co	0.000%	0	0.031%	\$769,357
0.0000	25453	Nationwide Ins Co Of Amer	0.000%	0	0.015%	\$384,306
0.0000	10948	Nationwide Ins Co Of FL	0.000%	0	0.098%	\$2,448,990
0.0000	23779	Nationwide Mut Fire Ins Co	0.000%	0	0.421%	\$10,522,530
0.0000	23787	Nationwide Mut Ins Co	0.000%	0	0.459%	\$11,476,062
0.0000	37877	Nationwide Prop & Cas Ins Co	0.000%	0	0.082%	\$2,063,145
0.0000	17370	Nautilus Ins Co	0.000%	0	0.009%	\$220,517
2.6042		Navigators Ins Co	0.980%	1	0.376%	\$9,419,570
0.0000	36056	Navigators Specialty Ins Co	0.000%	0	0.089%	\$2,227,197
0.0000		New Hampshire Ins Co	0.000%	0	0.618%	\$15,459,229
0.0000	16608	New York Marine & Gen Ins Co	0.000%	0	0.146%	\$3,665,349
0.0000		Nipponkoa Ins Co Ltd US Br	0.000%	0	0.000%	\$8,934
0.0000		North Amer Capacity Ins Co	0.000%	0	0.004%	\$104,171
0.0000		North Amer Specialty Ins Co	0.000%	0	0.040%	\$992,171
0.0000		North Pointe Cas Ins Co	0.000%	0	0.008%	\$197,496
0.0000		North Pointe Ins Co	0.000%	0	0.074%	\$1,852,498
0.0000		North River Ins Co	0.000%	0	0.018%	\$454,221
0.0000		Northern Assur Co Of Amer	0.000%	0	0.598%	\$14,960,715
0.0000		Northern Capital Ins Co	0.000%	0	0.043%	\$1,072,922
0.0000		Northern Ins Co Of NY	0.000%	0	0.313%	\$7,824,725
0.0000		Northfield Ins Co	0.000%	0	0.001%	\$26,681
0.0000		Northland Ins Co	0.000%	0	0.101%	\$2,538,272
2.7534		Nova Cas Co	0.980%	1	0.356%	\$8,908,994
11.7797		Occidental Fire & Cas Co Of NC	0.980%	1	0.083%	\$2,082,423
0.0000		Ohio Cas Ins Co	0.000%	0	0.133%	\$3,333,211
0.0000		Ohio Ind Co	0.000%	0	0.002%	\$45,068
0.0000	40231	Old Dominion Ins Co	0.000%	0	1.530%	\$38,276,436

Policy Type: Commercial Property

Premiums Year: 2009 Total Premiums for Index: \$2,502,095,221

States selected for Index: FL Complaint Set used: Confirmed Complaints

Complaint Index	Cocode	Company Name	Complaint Share	Complaints	Market Share	Premiums
0.0000	24147	Old Republic Ins Co	0.000%	0	1.228%	\$30,734,260
0.0000		Olympus Ins Co	0.000%	0	0.004%	\$87,994
0.0000	38644	Omega Ins Co	0.000%	0	0.007%	\$183,296
0.0000	12961	Omega US Ins Inc	0.000%	0	0.097%	\$2,436,237
0.0000	20621	OneBeacon Amer Ins Co	0.000%	0	0.055%	\$1,377,683
0.0000	21970	OneBeacon Ins Co	0.000%	0	0.015%	\$372,546
0.0000	32700	Owners Ins Co	0.000%	0	0.066%	\$1,655,756
0.0000	22748	Pacific Employers Ins Co	0.000%	0	0.000%	\$1,535
0.0000	20346	Pacific Ind Co	0.000%	0	0.203%	\$5,091,309
0.0000	10046	Pacific Ins Co Ltd	0.000%	0	0.051%	\$1,275,838
0.0000	37850	Pacific Specialty Ins Co	0.000%	0	0.004%	\$92,194
0.0000	23442	Patriot Gen Ins Co	0.000%	0	0.008%	\$200,604
11.8053	32859	Penn Amer Ins Co	1.961%	2	0.166%	\$4,155,820
0.0000	14974	Pennsylvania Lumbermens Mut Ins	0.000%	0	0.009%	\$226,409
0.0000	12262	Pennsylvania Manufacturers Assoc Ins	0.000%	0	0.114%	\$2,853,586
0.0000	14990	Pennsylvania Natl Mut Cas Ins Co	0.000%	0	0.000%	\$573
0.0000	18058	Philadelphia Ind Ins Co	0.000%	0	0.745%	\$18,639,925
0.0000	23850	Philadelphia Ins Co	0.000%	0	0.025%	\$621,390
1.5167	25623	Phoenix Ins Co	0.980%	1	0.646%	\$16,173,282
0.0000	18619	Platte River Ins Co	0.000%	0	0.006%	\$138,339
0.0000	37257	Praetorian Ins Co	0.000%	0	0.203%	\$5,091,235
0.0000	12588	Prime Ins Co	0.000%	0	0.002%	\$52,727
0.0000	10786	Princeton Excess & Surplus Lines Ins	0.000%	0	1.311%	\$32,800,260
0.0000	12873	Privilege Underwriters Recp Exch	0.000%	0	0.071%	\$1,770,403
0.0000	24252	Progressive Amer Ins Co	0.000%	0	0.620%	\$15,524,398
0.0000	10193	Progressive Express Ins Co	0.000%	0	1.332%	\$33,334,753
0.0000	10192	Progressive Select Ins Co	0.000%	0	0.485%	\$12,126,530
0.0000		Property & Cas Ins Co Of Hartford	0.000%	0	0.003%	\$74,310
2.4041	39217	QBE Ins Corp	1.961%	2	0.816%	\$20,407,289
0.0000		QBE Specialty Ins Co	0.000%	0	4.017%	\$100,505,709
0.0000		RLI Ins Co	0.000%	0	0.194%	\$4,861,470
0.0000		RSUI Ind Co	0.000%	0	0.006%	\$144,403
0.0000		Regent Ins Co	0.000%	0	0.007%	\$183,827
0.0000		Riverport Ins Co	0.000%	0	0.000%	\$10,804
14.2277		Rockhill Ins Co	0.980%	1	0.069%	\$1,724,131
0.0000		Rockwood Cas Ins Co	0.000%	0	0.015%	\$370,909
0.0000		Royal Palm Ins Co	0.000%	0	0.036%	\$905,095
0.0000		Safeco Ins Co Of Amer	0.000%		0.127%	\$3,175,743
0.0000		Sagamore Ins Co	0.000%	0	0.444%	\$11,111,290
0.0000		Savers Prop & Cas Ins Co	0.000%	0	0.006%	\$158,166
0.0000		Scottsdale Ind Co	0.000%	0	0.000%	\$7,440
0.8107		Scottsdale Ins Co	0.980%	1	1.209%	\$30,257,976
0.0000		Seaworthy Ins Co	0.000%	0	0.016%	\$392,438
0.0000		Securian Cas Co	0.000%	0	0.167%	\$4,172,225
0.0000		Selective Ins Co Of The Southeast	0.000%	0	0.001%	\$23,721
27.4420		Seneca Ins Co Inc	0.980%	1	0.036%	\$893,899
0.0000		Seneca Specialty Ins Co	0.000%	0	0.037%	\$915,591
0.0000		Sentinel Ins Co Ltd	0.000%	0	0.009%	\$237,497
0.0000		Sentry Ins A Mut Co	0.000%	0	0.003%	\$70,871
0.0000		Sentry Select Ins Co	0.000%	0	0.092%	\$2,297,045
0.0000	36560	Service Ins Co	0.000%	0	0.146%	\$3,640,558

Policy Type: Commercial Property

Premiums Year: 2009 Total Premiums for Index: \$2,502,095,221

States selected for Index: FL Complaint Set used: Confirmed Complaints

Complaint Index	Cocode	Company Name	Complaint Share	Complaints	Market Share	Premiums
0.0000	37672	Seven Seas Ins Co Inc	0.000%	0	0.682%	\$17,069,046
0.0000	20974	Shield Ins Co	0.000%	0	0.001%	\$13,074
0.0000	11126	Sompo Japan Ins Co of Amer	0.000%	0	0.053%	\$1,333,719
0.0000	10190	Southern Owners Ins Co	0.000%	0	0.344%	\$8,599,468
0.0000	20613	Sparta Ins Co	0.000%	0	0.012%	\$296,615
0.0000	11844	St Johns Ins Co Inc	0.000%	0	0.015%	\$380,877
0.0000	24767	St Paul Fire & Marine Ins Co	0.000%	0	1.012%	\$25,310,390
0.0000	24775	St Paul Guardian Ins Co	0.000%	0	0.002%	\$47,985
0.0000		St Paul Mercury Ins Co	0.000%	0	0.001%	\$28,926
0.0000		St Paul Protective Ins Co	0.000%	0	0.000%	\$4,141
0.0000		St Paul Surplus Lines Ins Co	0.000%	0	0.001%	\$12,552
0.0000	19070	Standard Fire Ins Co	0.000%	0	0.127%	\$3,172,896
0.0000	18023	Star Ins Co	0.000%	0	0.021%	\$520,547
0.0000	40045	Starnet Ins Co	0.000%	0	0.059%	\$1,481,083
0.0000	38318	Starr Ind & Liab Co	0.000%	0	0.181%	\$4,540,242
0.0000	11502	State Auto FL Ins Co	0.000%	0	0.037%	\$921,032
0.0000	25127	State Auto Prop & Cas Ins Co	0.000%	0	0.000%	\$2,148
0.0000	25135	State Automobile Mut Ins Co	0.000%	0	0.000%	\$11,058
1.1945	10739	State Farm FL Ins Co	4.902%	5	4.104%	\$102,681,751
0.0000	12831	State Natl Ins Co Inc	0.000%	0	0.161%	\$4,030,138
0.0000	26387	Steadfast Ins Co	0.000%	0	1.504%	\$37,632,558
0.0000	10952	Stonebridge Cas Ins Co	0.000%	0	0.230%	\$5,758,426
22.4605		Stonington Ins Co	0.980%	1	0.044%	\$1,092,154
6.0214	10860	Sunshine State Ins Co	0.980%	1	0.163%	\$4,073,871
0.0000	12866	T H E Ins Co	0.000%	0	0.026%	\$638,783
0.0000	22683	Teachers Ins Co	0.000%	0	0.007%	\$164,717
0.0000	12904	Tokio Marine & Nichido Fire Ins Co	0.000%	0	0.155%	\$3,872,679
917.2623	44776	Torus Specialty Ins Co	0.980%	1	0.001%	\$26,743
0.0000	29050	Tower Hill Preferred Ins Co	0.000%	0	0.013%	\$336,869
0.0000	11027	Tower Hill Prime Ins Co	0.000%	0	0.019%	\$479,066
0.0000	12011	Tower Hill Select Ins Co	0.000%	0	0.017%	\$422,876
3.8757	44300	Tower Ins Co Of NY	0.980%	1	0.253%	\$6,329,266
0.0000	28886	Transguard Ins Co Of Amer Inc	0.000%	0	0.008%	\$199,579
0.0000	20494	Transportation Ins Co	0.000%	0	0.109%	\$2,733,307
0.0000	29696	Travelers Excess & Surplus Lines Co	0.000%	0	0.110%	\$2,750,477
0.0000	27998	Travelers Home & Marine Ins Co	0.000%	0	0.001%	\$21,546
6.7923	25658	Travelers Ind Co	0.980%	1	0.144%	\$3,611,478
0.0000	25666	Travelers Ind Co Of Amer	0.000%	0	0.124%	\$3,100,861
0.0000		Travelers Ind Co Of CT	0.000%	0		\$5,828,998
0.7361		Travelers Prop Cas Co Of Amer	0.980%	1	1.332%	\$33,326,744
0.0000		Tudor Ins Co	0.000%	0	0.002%	\$38,459
0.0000		Twin City Fire Ins Co Co	0.000%	0	0.056%	\$1,407,825
0.0000		USAA Cas Ins Co	0.000%	0	0.244%	\$6,096,264
0.0000	18600	USAA Gen Ind Co	0.000%	0	0.003%	\$79,588
0.0000		Ullico Cas Co	0.000%	0	0.017%	\$422,580
77.3264		United Fire & Cas Co	0.980%	1	0.013%	\$317,231
0.0000		United Fire & Ind Co	0.000%	0	0.000%	\$303
46.8276	13064	United Natl Ins Co	0.980%	1	0.021%	\$523,844
0.0000		United Prop & Cas Ins Co	0.000%	0	0.054%	\$1,362,237
0.0000		United Security Ins Co	0.000%	0	0.000%	\$390
0.0000	25941	United Serv Automobile Assn	0.000%	0	0.459%	\$11,488,631

Policy Type: Commercial Property

Premiums Year: 2009 Total Premiums for Index: \$2,502,095,221

States selected for Index: FL Complaint Set used: Confirmed Complaints

Complaint Index	Cocode	Company Name	Complaint Share	Complaints	Market Share	Premiums
0.0000	12537	United Specialty Ins Co	0.000%	0	0.055%	\$1,382,365
0.0000	21113	United States Fire Ins Co	0.000%	0	0.145%	\$3,625,628
2.2772	11986	Universal Ins Co of NA	0.980%	1	0.431%	\$10,772,306
0.0000	10861	Universal Prop & Cas Ins	0.000%	0	0.002%	\$56,057
0.0000		Universal Specialty Ins Co	0.000%	0	0.149%	\$3,725,593
0.0000	41181	Universal Underwriters Ins Co	0.000%	0	0.003%	\$76,786
0.0000	17159	Usf Ins Co	0.000%	0	0.000%	\$11,416
0.0000	25976	Utica Mut Ins Co	0.000%	0	0.001%	\$14,711
0.0000		Valiant Ins Co	0.000%	0	0.009%	\$220,403
0.0000		Valley Forge Ins Co	0.000%	0	0.086%	\$2,157,893
0.0000	21172	Vanliner Ins Co	0.000%	0	0.006%	\$161,113
0.0000	10815	Verlan Fire Ins Co MD	0.000%	0	0.000%	\$694
0.0000	20397	Vigilant Ins Co	0.000%	0	0.110%	\$2,748,768
0.0000	40827	Virginia Surety Co Inc	0.000%	0	0.009%	\$218,750
0.0000	40428	Voyager Ind Ins Co	0.000%	0	0.361%	\$9,037,954
0.0000	26069	Wausau Business Ins Co	0.000%	0	0.015%	\$364,823
0.0000	26042	Wausau Underwriters Ins Co	0.000%	0	0.031%	\$774,463
0.0000	25011	Wesco Ins Co	0.000%	0	0.005%	\$129,591
0.0000	44393	West Amer Ins Co	0.000%	0	0.066%	\$1,658,787
292.8717	21121	Westchester Fire Ins Co	0.980%	1	0.003%	\$83,758
0.0000	10172	Westchester Surplus Lines Ins Co	0.000%	0	0.250%	\$6,245,613
11.5109	37150	Western Heritage Ins Co	0.980%	1	0.085%	\$2,131,047
0.0000		Western World Ins Co	0.000%	0	0.023%	\$565,298
0.0000	24112	Westfield Ins Co	0.000%	0	0.642%	\$16,070,746
17.7429	39845	Westport Ins Corp	0.980%	1	0.055%	\$1,382,543
0.0000		Wilshire Ins Co	0.000%	0	0.026%	\$652,577
0.0000	24554	XL Ins Amer Inc	0.000%	0	0.033%	\$836,630
0.0000		XL Select	0.000%	0	0.000%	\$3,900
0.0000	37885	XL Specialty Ins Co	0.000%	0	0.172%	\$4,291,346
0.0000		Zale Ind Co	0.000%	0	0.007%	\$168,602
0.0000	16535	Zurich Amer Ins Co	0.000%	0	2.390%	\$59,796,281
5.2960	27855	Zurich Amer Ins Co Of IL	0.980%	1	0.185%	\$4,631,843

Policy Type: Private Passenger

Premiums Year: 2009 Total Premiums for Index: \$11,937,261,620

States selected for Index: FL Complaint Set used: Confirmed Complaints Report Date: 10/07/2010

Complaint Index		' '	Complaint Share	Complaints	Market Share	Premiums
0.7480	34789	21st Century Centennial Ins Co	0.227%	6	0.303%	\$36,187,580
0.6047		21st Century Ind Ins Co	0.038%	1	0.063%	\$7,461,052
19.1125		21st Century Ins Co	1.247%	33	0.065%	\$7,789,540
0.0000	32220	21st Century N Amer Ins Co	0.000%	0		\$22,716,408
0.0000	36587	21st Century Natl Ins Co	0.000%	0	0.039%	\$4,649,368
1.8174	22225	21st Century Preferred Ins Co	0.227%	6	0.125%	\$14,894,493
0.0000	20796	21st Century Premier Ins Co	0.000%	0	0.036%	\$4,257,619
2.5800	23833	21st Century Security Ins Co	0.756%	20	0.293%	\$34,972,899
0.0000		AIU Ins Co	0.000%	0	0.003%	\$405,816
0.0000	26620	AXIS Surplus Ins Co	0.038%	1	0.000%	\$0
0.0000	37958	Acceptance Ins Co	0.113%	3	0.000%	\$0
38.5824	11711	Access Ins Co	0.038%	1	0.001%	\$116,930
1170.5900	22667	Ace Amer Ins Co	0.113%	3	0.000%	\$11,562
0.0000	26417	Ace Ins Co Of The Midwest	0.000%	0	0.002%	\$297,668
0.0000	10324	Addison Ins Co	0.000%	0	0.000%	(\$11)
0.0000	39381	Adriatic Ins Co	0.113%	3	0.000%	\$0
0.0000	21431	AequiCap Prop & Cas Ins Co	0.227%	6	0.000%	\$0
0.0000	24619	Aequicap Ins Co	0.491%	13	0.000%	\$0
14.5614	42609	Affirmative Ins Co	0.605%	16	0.042%	\$4,957,139
2.3256	35173	Agency Ins Co Of MD Inc	0.113%	3	0.049%	\$5,819,603
0.0000	35300	Allianz Global Risks US Ins Co	0.038%	1	0.000%	\$0
0.3242	42579	Allied Prop & Cas Ins Co	0.340%	9	1.049%	\$125,237,720
1.0112	41840	Allmerica Fin Benefit Ins Co	0.265%	7	0.262%	\$31,229,907
0.4570	29688	Allstate Fire & Cas Ins Co	1.020%	27	2.233%	\$266,548,734
0.7485	19240	Allstate Ind Co	1.058%	28	1.414%	\$168,773,365
0.6987	19232	Allstate Ins Co	3.477%	92	4.976%	\$594,008,835
0.6925	17230	Allstate Prop & Cas Ins Co	3.855%	102	5.567%	\$664,543,817
2.2600	38156	Alpha Prop & Cas Ins Co	0.265%	7	0.117%	\$13,973,470
0.0000	21849	American Automobile Ins Co	0.000%	0	0.146%	\$17,433,605
0.0000	10111	American Bankers Ins Co Of FL	0.000%	0	0.017%	\$2,068,820
0.0000	20427	American Cas Co Of Reading PA	0.038%	1	0.000%	(\$192)
0.0000	23450	American Family Home Ins Co	0.000%	0	0.010%	\$1,232,508
0.0000	43699	American Federation Ins Co	0.000%	0	0.008%	\$946,766
2.6501	19380	American Home Assur Co	0.076%	2	0.029%	\$3,404,741
0.0000	17957	American Independent Ins Co	0.113%	3	0.000%	(\$4,232)
0.0000	23469	American Modern Home Ins Co	0.000%	0	0.000%	\$11,145
0.0000	39942	American Natl Gen Ins Co	0.000%	0	0.002%	\$269,347
0.0000		American Natl Prop & Cas Co	0.000%	0	0.037%	\$4,443,252
0.0000	19615	American Reliable Ins Co	0.000%	0	0.052%	\$6,244,469
0.0000	42978	American Security Ins Co	0.000%	0	0.053%	\$6,348,066
0.0000	42897	American Serv Ins Co Inc	0.000%	0	0.002%	\$258,967
0.9571	41998	American Southern Home Ins Co	0.038%	1	0.039%	\$4,713,800
0.0000	10790	American Vehicle Ins Co	0.000%	0	0.002%	\$288,121
0.0000	12504	Ameriprise Ins Co	0.113%	3	0.000%	\$0
0.0000	19488	Amerisure Ins Co	0.113%	3	0.000%	(\$10)
0.0000		Amerisure Mut Ins Co	0.000%	0	0.000%	(\$17)
0.4430	19976	Amica Mut Ins Co	0.265%	7	0.597%	\$71,282,201
4.2731		Apollo Cas Co of FL	0.302%	8	0.071%	\$8,446,145
0.0000		Arch Speciaity Ins Co	0.038%	1	0.000%	\$0
0.0000	19801	Argonaut Ins Co	0.000%	0	0.000%	(\$109)
0.4160	10194	Artisan & Truckers Cas Co	0.076%	2	0.182%	\$21,690,766
6.4681		AssuranceAmerica Ins Co	1.890%	50	0.292%	\$34,874,577
0.0000	19895	Atlantic Mut Ins Co	0.000%	0	0.006%	\$725,252

Policy Type: Private Passenger

Premiums Year: 2009 Total Premiums for Index: \$11,937,261,620

States selected for Index: FL Complaint Set used: Confirmed Complaints Report Date: 10/07/2010

Complaint Index	Cocode	Company Name	Complaint Share	Complaints	Market Share	Premiums
0.0000	12813	Auto Club Ins Co of FL	0.000%	0	0.144%	\$17,133,891
0.3460	41041	Auto Club S Ins Co	0.113%	3	0.328%	\$39,119,473
1.0621	18988	Auto Owners Ins Co	0.189%	5	0.178%	\$21,237,742
0.0000	98167	BCBS Of FL	0.038%	1	0.000%	\$0
0.0000	24813	Balboa Ins Co	0.038%	1	0.000%	\$0
0.0000	33162	Bankers Ins Co	0.000%	0	0.000%	(\$24)
0.0000	20095	Bituminous Cas Corp	0.000%	0	0.000%	(\$1)
40.3952	19658	Bristol W Ins Co	1.776%	47	0.044%	\$5,249,080
0.0000	20117	California Cas Ind Exch	0.076%	2	0.000%	(\$6,233)
1.7052	20125	California Cas Ins Co	0.227%	6	0.133%	\$15,874,513
0.0000	10464	Canal Ins Co	0.038%	1	0.000%	\$0
0.0000	10510	Carolina Cas Ins Co	0.113%	3	0.000%	\$0
0.0000	10835	Castle Key Ind Co	0.076%	2	0.000%	\$0
0.0000	30511	Castle Key Ins Co	0.227%	6	0.000%	\$0
0.0000	19909	Centennial Ins Co	0.000%	0	0.007%	\$802,637
0.0000	36951	Century Surety Co	0.076%	2	0.000%	\$0
1.1207	40258	Chartis Cas Co	0.038%	1	0.034%	\$4,025,535
8.0522	19402	Chartis Prop Cas Co	0.265%	7	0.033%	\$3,921,927
0.0000	10677	Cincinnati Ins Co	0.000%	0	0.087%	\$10,431,833
0.0000	10064	Citizens Prop Ins Corp	0.038%	1	0.000%	\$0
0.1193	19410	Commerce & Industry Ins Co	0.038%	1	0.317%	\$37,829,828
0.0000		Companion Prop & Cas Ins Co	0.000%	0	0.001%	\$130,917
0.0000		Continental Cas Co	0.038%	1	0.000%	\$0
0.0000	35289	Continental Ins Co	0.000%	0	0.000%	(\$1,255)
1.2503	18163	Cooperativa D Seguros Multiples PR	0.076%	2	0.060%	\$7,216,754
2.3285	10783	Cornerstone Natl Ins Co	0.076%	2	0.032%	\$3,874,910
0.8304	20966	Cotton States Mut Ins Co	0.151%	4	0.182%	\$21,731,229
0.0000	10847	Cumis Ins Society Inc	0.000%	0	0.000%	(\$19)
1.5473	21164	Dairyland Ins Co	0.265%	7	0.171%	\$20,410,021
0.9560		Deerbrook Ins Co	0.038%	1	0.040%	\$4,719,037
0.0848	42587	Depositors Ins Co	0.113%	3	1.338%	\$159,678,816
4.3807	42781	Direct Gen Ins Co	6.085%	161	1.389%	\$165,804,039
0.0000		Discover Prop & Cas Ins Co	0.038%	1	0.000%	\$0
0.0000		Economy Fire & Cas Co	0.000%	0	0.000%	(\$138)
0.0000		Economy Premier Assur Co	0.000%	0	0.021%	\$2,471,311
0.9774		Electric Ins Co	0.076%	2	0.077%	\$9,231,478
0.0000		Empire Fire & Marine Ins Co	0.076%	2	0.000%	\$0
0.0000		Employers Fire Ins Co	0.000%	0	0.000%	(\$1,086)
0.0000		Employers Ins of Wausau	0.000%		0.000%	(\$6)
0.7468		Encompass Floridian Ind Co	0.038%	1	0.051%	\$6,040,955
0.0000		Encompass Floridian Ins Co	0.000%	0	0.105%	\$12,522,234
0.9905		Encompass Ind Co	0.151%	4	0.153%	\$18,218,668
0.0000		Encompass Ins Co Of Amer	0.038%	1	0.000%	\$0
3.2500		Equity Ins Co	0.189%	5	0.058%	\$6,940,750
0.0000		Erie Ins Exch	0.038%	1	0.000%	\$0
0.0000		Essentia Ins Co	0.000%	0	0.075%	\$8,971,058
0.0000		Essex Ins Co	0.038%	1	0.000%	\$0
1.0116		Esurance Ins Co	0.907%	24	0.897%	\$107,038,255
0.0000		Esurance Prop & Cas Ins Co	0.151%	4	0.000%	\$0
0.6109		Explorer Ins Co	0.076%	2	0.124%	\$14,771,052
0.0000		Federal Ins Co	0.000%	0	0.158%	\$18,811,121
0.0000		Federal Motor Carriers RRG Inc	0.076%	2	0.000%	\$0
0.0000	13935	Federated Mut Ins Co	0.038%	1	0.000%	\$0

Policy Type: Private Passenger

Premiums Year: 2009 Total Premiums for Index: \$11,937,261,620

States selected for Index: FL Complaint Set used: Confirmed Complaints Report Date: 10/07/2010

Complaint Index		' '	Complaint Share	Complaints	Market Share	Premiums
0.0000		Federated Natl Ins Co	0.000%	0	0.002%	\$273,851
0.0000		Fidelity & Deposit Co Of MD	0.000%	0	0.000%	(\$28)
3.8149		Fidelity Natl Ins Co	0.038%	1	0.010%	\$1,182,573
0.0000	21873	Firemans Fund Ins Co	0.000%	0	0.000%	(\$637)
3.6671	10336	First Acceptance Ins Co Inc	0.642%	17	0.175%	\$20,914,202
0.0000	29980	First Colonial Ins Co	0.000%	0	0.001%	\$60,716
0.0000	10347	First Commercial Ins Co	0.454%	12	0.000%	\$0
0.0000		First Commercial Transportation & Pr	0.076%	2	0.000%	\$0
0.2629		First Floridian Auto & Home Ins Co	0.189%	5	0.719%	\$85,787,548
0.1214	33588	First Liberty Ins Corp	0.038%	1	0.311%	\$37,156,879
0.0000	24724	First Natl Ins Co Of Amer	0.000%	0	0.000%	(\$1,231)
0.1830	21817	Florida Farm Bur Gen Ins Co	0.151%	4	0.826%	\$98,628,813
0.9294		Florida Farm Bureau Cas Ins Co	0.113%	3	0.122%	\$14,563,128
0.7847	11185	Foremost Ins Co Grand Rapids MI	0.038%	1	0.048%	\$5,749,540
4.9221	11800	Foremost Prop & Cas Ins Co	0.038%	1	0.008%	\$916,562
0.0000	34266	Frontier Ins Co	0.038%	1	0.000%	\$0
3.8042	11044	GMAC Ins Co Online Inc	0.302%	8	0.079%	\$9,487,191
0.6989	21253	Garrison Prop & Cas Ins Co	0.151%	4	0.216%	\$25,821,863
0.0000	28339	Gateway Ins Co	0.038%	1	0.000%	\$0
5.9447	41491	Geico Cas Co	2.948%	78	0.496%	\$59,193,931
0.5679	35882	Geico Gen Ins Co	4.535%	120	7.987%	\$953,373,451
0.6369	22055	Geico Ind Co	2.721%	72	4.272%	\$510,003,110
0.0000	24414	General Cas Co Of WI	0.000%	0	0.000%	(\$9)
0.2095	22063	Government Employees Ins Co	0.605%	16	2.886%	\$344,488,570
0.0000	16870	Granada Ins Co	0.113%	3	0.000%	\$0
0.0000	23809	Granite State Ins Co	0.076%	2	0.000%	\$0
0.0000	26344	Great Amer Assur Co	0.000%	0	0.012%	\$1,373,667
0.0000	16691	Great Amer Ins Co	0.113%	3	0.000%	(\$42,351)
0.0000	22136	Great Amer Ins Co of NY	0.038%	1	0.000%	(\$5,806)
0.0000	31135	Great Amer Security Ins Co	0.038%	1	0.000%	\$0
0.0000	20303	Great Northern Ins Co	0.000%	0	0.010%	\$1,172,189
0.0000	11371	Great West Cas Co	0.038%	1	0.000%	\$0
0.0000	22322	Greenwich Ins Co	0.038%	1	0.000%	\$0
34.7928	42331	Guideone Amer Ins Co	0.038%	1	0.001%	\$129,666
0.0000	42803	Guideone Elite Ins Co	0.000%	0	0.000%	\$57,568
0.0000	15032	Guideone Mut Ins Co	0.000%	0	0.000%	\$16,822
5.1209	34037	Hallmark Ins Co	0.113%	3	0.022%	\$2,642,965
0.0000		Hanover Amer Ins Co	0.000%	_	0.026%	\$3,044,807
21.2559	22292	Hanover Ins Co	0.227%	6	0.011%	\$1,273,465
0.0000	14168	Harleysville Mut Ins Co	0.038%	1	0.000%	\$0
2.3112	22357	Hartford Accident & Ind Co	0.076%	2	0.033%	\$3,904,022
836.8805	29424	Hartford Cas Ins Co	0.340%	9	0.000%	\$48,517
184.5923	19682	Hartford Fire In Co	0.038%	1	0.000%	\$24,440
1.0912	37478	Hartford Ins Co Of The Midwest	0.642%	17	0.589%	\$70,282,414
36.4546	38261	Hartford Ins Co Of The Southeast	0.076%	2	0.002%	\$247,510
0.6887	30104	Hartford Underwriters Ins Co	0.416%	11	0.604%	\$72,056,644
1.2841	22578	Horace Mann Ins Co	0.189%	5	0.147%	\$17,566,384
0.0000	25054	Hudson Ins Co	0.000%	0	0.000%	\$8,000
0.6335		IDS Prop Cas Ins Co	0.189%	5	0.298%	\$35,606,495
4.3231	23817	Illinois Natl Ins Co	0.076%	2	0.017%	\$2,087,146
0.0000		Infinity Assur Ins Co	0.000%	0	0.023%	\$2,746,635
1.3803		Infinity Auto Ins Co	0.831%	22	0.602%	\$71,907,828
0.0000		Infinity Cas Ins Co	0.000%	0	0.013%	\$1,495,082

Policy Type: Private Passenger

Premiums Year: 2009 Total Premiums for Index: \$11,937,261,620

States selected for Index: FL Complaint Set used: Confirmed Complaints Report Date: 10/07/2010

Complaint Index	Cocode	Database: Company Name	Complaint Share	Complaints	Market Share	Premiums
1.9306		Infinity Ind Ins Co	0.378%	10	0.196%	\$23,367,980
47.1563		Infinity Ins Co	0.680%	18	0.014%	\$1,722,059
0.0000		Infinity Premier Ins Co	0.000%	0	0.001%	\$78,224
0.0000		Infinity Select Ins Co	0.000%	0	0.034%	\$4,036,243
0.0000		Infinity Specialty Ins Co	0.000%	0	0.007%	\$849,937
0.0000		Infinity Standard Ins Co	0.000%	0	0.000%	(\$2,330)
10.3932		Insura Prop & Cas Ins Co	0.076%	2	0.007%	\$868,156
1.9325		Insurance Co Of The State Of PA	0.151%	4	0.078%	\$9,338,073
1.3842		Integon Gen Ins Corp	0.076%	2	0.055%	\$6,518,467
0.3296		Integon Ind Corp	0.113%	3	0.344%	\$41,059,122
18.5967		Integon Natl Ins Co	0.076%	2	0.004%	\$485,186
2.0766		Kingsway Amigo Ins Co	0.907%	24	0.437%	\$52,140,995
0.0000		LM Prop & Cas Ins Co	0.000%	0	0.000%	\$3,189
0.0000		Lancer Ins Co	0.038%	1	0.000%	\$0
0.0000		Landmark Ins Co	0.038%	1	0.000%	\$0
0.0000		Lexington Ins Co	0.038%	1	0.000%	\$0
0.2591		Liberty Ins Corp	0.038%	1	0.146%	\$17,412,121
0.5542		Liberty Mut Fire Ins Co	0.454%	12	0.818%	\$97,686,504
1.0685		Liberty Mut Ins Co	1.134%	30	1.061%	\$126,671,524
0.0000		Liberty Mut Mid Atlantic Ins Co	0.038%	1	0.000%	\$120,071,324
0.0000		Lincoln Gen Ins Co	0.265%	7	0.000%	\$0 \$0
0.0000		Lyndon Prop Ins Co	0.000%	0	0.000%	(\$16,981)
0.0000		Lyndon Southern Ins Co	0.000%	0	0.047%	\$5,661,090
3.6070		MGA Ins Co Inc	2.948%	78	0.817%	\$97,557,791
0.0000		Maiden Reins Co	0.038%	1	0.000%	\$0
2.1710		Mapfre Ins Co of FI	0.038%	2	0.035%	\$4,156,115
0.0000		Markel Amer Ins Co	0.000%	0	0.007%	\$804,741
0.0000		Maryland Cas Co	0.038%	1	0.000%	(\$216)
1.9855		Massachusetts Bay Ins Co	0.038%	1	0.000%	\$2,272,243
2.7560		Mendota Ins Co	0.491%	13	0.013%	\$21,280,231
2.1878		Merastar Ins Co	0.076%	2	0.035%	\$4,124,260
0.0000		Mercury Cas Co	0.076%	2	0.000%	\$4,124,200
0.7597		Mercury Ins Co of FL	0.907%	24	1.194%	\$142,525,444
0.5908		Metropolitan Cas Ins Co	0.642%	17	1.087%	\$129,815,064
1.7684		Metropolitan Gen Ins Co	0.189%	5	0.107%	\$12,755,654
0.0000		Metropolitan Grp Prop & Cas Ins Co	0.000%	0	0.107%	\$65,958
6.0637		Metropolitan Prop & Cas Ins Co	0.189%	5	0.001%	\$3,720,037
0.0000		Montgomery Mut Ins Co	0.189%	1	0.000%	\$3,720,037 \$0
0.0000		Montpelier US Ins Co	0.038%	4	0.0000/	\$0 \$0
0.0000		Motors Ins Corp	0.038%	0	0.000%	(\$61)
0.0000		National Cas Co	0.000%	2	0.000%	(301) \$0
0.0000		National Gen Assur Co	0.000%	0	0.000%	\$23,947,552
0.0000		National Gen Ins Co	0.000%	0	0.201%	\$23,947,532
0.0000		National Ind Co Of The South	0.000%	3	0.002%	\$204,983 \$0
0.6911		National Interstate Ins Co	0.113%	1		\$6,528,373
0.0000		National Liab & Fire Ins Co	0.302%	8	0.055% 0.000%	\$ 0,528,373 \$0
0.0000		National Clab & Fire ins Co National Specialty Ins Co	0.302%	1	0.000%	\$0 \$0
0.0000		National Surety Corp	0.038%	0	0.000%	(\$1,619)
				4		
1.7841		National Union Fire Ins Co Of Pitts	0.151%	1	0.085%	\$10,114,525
5.1085		Nationwide Assur Co	0.038%		0.007%	\$883,129
13.1884		Nationwide Gen Ins Co	0.340%	9	0.026%	\$3,078,688
0.0000		Nationwide Ins Co Of Amer	0.265%	7	0.000%	(\$40)
9.6448	23/79	Nationwide Mut Fire Ins Co	0.491%	13	0.051%	\$6,080,884

Policy Type: Private Passenger

Premiums Year: 2009 Total Premiums for Index: \$11,937,261,620

States selected for Index: FL Complaint Set used: Confirmed Complaints Report Date: 10/07/2010

Complaint Index	Cocode	Company Name	Complaint Share	Complaints	Market Share	Premiums
16.3309	23787	Nationwide Mut Ins Co	0.454%	12	0.028%	\$3,315,015
316.3090	37877	Nationwide Prop & Cas Ins Co	0.302%	8	0.001%	\$114,102
0.0000	23841	New Hampshire Ins Co	0.000%	0	0.000%	(\$946,498)
0.0000	36455	Northbrook Ind Co	0.000%	0	0.028%	\$3,398,339
0.0000	12568	Northern Capital Ins Co	0.000%	0	0.022%	\$2,633,410
0.0000		Northland Cas Co	0.038%	1	0.000%	\$0
0.0000	24015	Northland Ins Co	0.113%	3	0.000%	\$0
0.0000	42552	Nova Cas Co	0.038%	1	0.000%	\$0
0.6021		Occidental Fire & Cas Co Of NC	0.076%	2	0.126%	\$14,985,743
7.5644	12360	Ocean Harbor Cas Ins Co	3.628%	96	0.480%	\$57,254,725
7.6194		Old Dominion Ins Co	0.038%	1	0.005%	\$592,098
2.5690		Omni Ind Co	0.265%	7	0.103%	\$12,292,906
52.0732		Omni Ins Co	0.076%	2	0.001%	\$173,273
0.0000		OneBeacon Amer Ins Co	0.000%	0	0.000%	(\$150)
0.0000	21970	OneBeacon Ins Co	0.000%	0	0.000%	\$499
0.0000	42650	OneBeacon Midwest Ins Co	0.000%	0	0.000%	(\$186)
0.2904	32700	Owners Ins Co	0.076%	2	0.260%	\$31,067,433
0.5225		Pacific Ind Co	0.076%	2	0.145%	\$17,270,225
0.0000	37850	Pacific Specialty Ins Co	0.000%	0	0.000%	\$38,063
4.5651	25755	Peachtree Cas Ins Co	0.378%	10	0.083%	\$9,882,439
2.2625	18139	Peak Prop & Cas Ins Corp	0.605%	16	0.267%	\$31,903,525
0.0000	24198	Peerless Ins Co	0.000%	0	0.000%	(\$839)
0.0000	21962	Pennsylvania Gen Ins Co	0.000%	0	0.000%	\$4,496
3.2167	37648	Permanent Gen Assur Corp	0.454%	12	0.141%	\$16,830,297
2.7896	18058	Philadelphia Ind Ins Co	0.076%	2	0.027%	\$3,234,438
0.0000	23850	Philadelphia Ins Co	0.038%	1	0.000%	\$0
400.0210	37257	Praetorian Ins Co	0.038%	1	0.000%	\$11,278
0.0000	12873	Privilege Underwriters Recp Exch	0.000%	0	0.036%	\$4,257,497
0.4141		Progressive Amer Ins Co	2.381%	63	5.749%	\$686,313,690
0.0000	17350	Progressive Bayside Ins Co	0.038%	1	0.000%	\$0
0.0000	24260	Progressive Cas Ins Co	0.529%	14	0.000%	\$0
0.0000	16322	Progressive Direct Ins Co	0.189%	5	0.000%	\$0
0.8075		Progressive Express Ins Co	0.869%	23	1.076%	\$128,501,843
0.2996	10192	Progressive Select Ins Co	1.361%	36	4.541%	\$542,104,031
0.0000		Progressive Southeastern Ins Co	0.000%	0	0.000%	(\$180)
0.0000		Progressive Specialty Ins Co	0.038%	1	0.000%	\$0
1.2484		Property & Cas Ins Co Of Hartford	0.983%	26	0.787%	\$93,957,507
4.2325		Redland Ins Co	0.756%	20	0.179%	\$21,317,929
4.8406		Response Ins Co	0.227%		0.047%	\$5,591,960
1.9236		Response Worldwide Direct Auto Ins C	0.302%	8	0.157%	\$18,762,594
1.4981		Response Worldwide Ins Co	0.038%	1	0.025%	\$3,011,381
0.6319		Responsive Auto Ins Co	0.076%	2	0.120%	\$14,279,948
3954.8800		Safeco Ins Co Of Amer	0.416%	11	0.000%	\$12,548
0.6753		Safeco Ins Co Of IL	0.642%	17	0.951%	\$113,570,050
0.0000	24759	Safeco Natl Ins Co	0.038%	1	0.000%	\$0
0.0000		Scottsdale Ins Co	0.076%	2	0.000%	\$0
0.7541		Security Natl Ins Co	0.907%	24	1.203%	\$143,572,568
4.8907		Seminole Cas Ins Co	2.343%	62	0.479%	\$57,191,791
0.3805		Sentinel Ins Co Ltd	0.113%	3	0.298%	\$35,571,649
0.0000		Sentry Cas Co	0.113%	3	0.000%	\$0
11.1503		Sentry Ins A Mut Co	0.076%	2	0.007%	\$809,202
0.0000		Shield Ins Co	0.000%	0	0.011%	\$1,362,343
0.0000	19178	Southern Guar Ins Co	0.000%	0	0.000%	(\$415)

Policy Type: Private Passenger

Premiums Year: 2009 Total Premiums for Index: \$11,937,261,620

States selected for Index: FL Complaint Set used: Confirmed Complaints Report Date: 10/07/2010

Complaint Index	Cocode	Company Name	Complaint Share	Complaints	Market Share	Premiums
0.2459	10190	Southern Owners Ins Co	0.189%	5	0.768%	\$91,730,736
0.0000	20613	Sparta Ins Co	0.113%	3	0.000%	\$0
0.0000	13621	Star & Shield Ins Exch	0.000%	0	0.005%	\$585,851
2.4305	32387	Star Cas Ins Co	0.302%	8	0.124%	\$14,849,273
0.0000	11502	State Auto FL Ins Co	0.076%	2	0.000%	\$0
0.0000	19530	State Auto Natl Ins Co	0.000%	0	0.000%	(\$29)
0.0000	10739	State Farm FL Ins Co	0.076%	2	0.000%	\$0
0.7367	25143	State Farm Fire & Cas Co	0.983%	26	1.334%	\$159,220,230
0.0000	25151	State Farm Gen Ins Co	0.907%	24	0.000%	\$0
0.4147	25178	State Farm Mut Auto Ins Co	8.201%	217	19.774%	\$2,360,528,063
0.0000	12831	State Natl Ins Co Inc	0.000%	0	0.000%	\$92
0.8164	22683	Teachers Ins Co	0.076%	2	0.093%	\$11,052,745
1.3289	13242	Titan Ind Co	0.038%	1	0.028%	\$3,394,883
0.0000	36269	Titan Ins Co	0.038%	1	0.000%	\$0
0.0000	12904	Tokio Marine & Nichido Fire Ins Co	0.000%	0	0.000%	\$44,347
0.0000	31194	Travelers Cas & Surety Co Of Amer	0.038%	1	0.000%	\$0
0.0000	19046	Travelers Cas Ins Co Of Amer	0.189%	5	0.000%	\$0
1.1373	36137	Travelers Commercial Ins Co	0.227%	6	0.199%	\$23,801,272
0.5813	27998	Travelers Home & Marine Ins Co	0.605%	16	1.040%	\$124,171,602
0.0000	25658	Travelers Ind Co	0.113%	3	0.000%	(\$285)
0.8951	25666	Travelers Ind Co Of Amer	0.076%	2	0.084%	\$10,080,111
66.1303	25674	Travelers Prop Cas Co Of Amer	0.189%	5	0.003%	\$341,102
0.0000	36161	Travelers Prop Cas Ins Co	0.227%	6	0.000%	\$0
0.5502	29459	Twin City Fire Ins Co Co	0.076%	2	0.137%	\$16,400,060
1.0255	25968	USAA Cas Ins Co	2.041%	54	1.990%	\$237,556,160
0.5488	18600	USAA Gen Ind Co	0.151%	4	0.275%	\$32,882,873
0.0000	37893	Ullico Cas Co	0.076%	2	0.000%	\$0
4.2372	35319	United Automobile Ins Co	3.893%	103	0.919%	\$109,665,880
0.0000	11770	United Financial Cas Co	0.038%	1	0.000%	\$0
0.0000	13021	United Fire & Cas Co	0.000%	0	0.003%	\$403,744
0.1894	25941	United Serv Automobile Assn	0.529%	14	2.794%	\$333,551,794
0.0000	25895	United States Liab Ins Co	0.038%	1	0.000%	\$0
0.0000	16063	Unitrin Auto & Home Ins Co	0.000%	0	0.000%	(\$10)
1.7879	10915	Unitrin Direct Prop & Cas Co	0.416%	11	0.233%	\$27,757,320
0.0000		Universal Ins Co of NA	0.000%	0	0.000%	\$1,722
0.0000		Utica Mut Ins Co	0.000%	0	0.000%	(\$7)
17.0950	42889	Victoria Fire & Cas Co	0.378%	10	0.022%	\$2,639,039
3.1099		Victoria Select Ins Co	0.567%	15	0.182%	\$21,759,973
0.0000		Vigilant Ins Co	0.000%	0		\$5,047,183
11.5262	26085	Warner Ins Co	0.038%	1	0.003%	\$391,408
0.0000		Western Gen Ins Co	0.000%	0	0.001%	\$134,780
0.0000		Western Heritage Ins Co	0.038%	1	0.000%	\$0
0.0000		Westfield Ins Co	0.076%	2	0.000%	\$0
6.0146	12541	Windhaven Ins Co	0.605%	16	0.101%	\$12,001,370
2.2116	13250	Workmens Auto Ins Co	0.227%	6	0.103%	\$12,239,484
0.0000	31267	York Ins Co of ME	0.000%	0	0.000%	\$2,657
313.3160	16535	Zurich Amer Ins Co	0.038%	1	0.000%	\$14,399

Complaints Year: 2009 Total Complaints for Index: 43 Policy Type: Credit (Number of Policies)

Premiums Year: 2009 Total Policies for Index: 847,056

States selected for Index: FL Complaint Set used: Confirmed Complaints Report Date: 10/07/2010 Database: DSSSPLP

	10111					Number of Policies
0.2466	10111	American Bankers Ins Co Of FL	4.651%	2	0.000%	0
0.3466	60275	American Bankers Life Assur Co Of FL	9.302%	4	26.837%	227,327
2.0748	68373	American Gen Assur Co	4.651%	2	2.242%	18,989
3.4111		American Heritage Life Ins Co	4.651%	2	1.364%	11,550
0.6664		American Hlth & Life Ins Co	2.326%	1	3.490%	29,560
0.0000		American Modern Life Ins Co	0.000%	0	0.007%	62
0.0000	60739	American Natl Ins Co	0.000%	0	0.396%	3,355
0.0000		American United Life Ins Co	0.000%	0	0.040%	335
		BCBS Of FL	2.326%	1	0.000%	0
0.0000		Balboa Life Ins Co	0.000%	0	0.915%	7,749
		Bankers Life Ins Co	0.000%	0	0.011%	96
		Cardif Life Ins Co	0.000%	0	0.134%	1,136
1.7451		Central States H & L Co Of Omaha	4.651%	2	2.665%	22,577
0.0000		Central States Ind Co Of Omaha	4.651%	2	0.000%	0
0.0000		Centurion Life Ins Co	0.000%	0	0.008%	71
5.3940		Cherokee Natl Life Ins Co	2.326%	1	0.431%	3,652
1.1356		Cuna Mut Ins Society	27.907%	12	24.575%	208,167
0.0000		General Fidelity Life Ins Co	0.000%	0	0.107%	906
0.0000		Great Atlantic Life	2.326%	1	0.000%	0
0.0000		Guarantee Trust Life Ins Co	0.000%	0	0.364%	3,081
1.7027		Household Life Ins Co	4.651%	2	2.732%	23,138
0.0000		Investors Heritage Life Ins Co	0.000%	0	0.079%	668
4.8996		JMIC Life Ins Co	4.651%	2	0.949%	8,041
		Life Ins Co Of N Amer	2.326%	1	0.000%	0
0.2362		Life Of The South Ins Co	2.326%	1	9.847%	83,407
0.0000		Madison Natl Life Ins Co Inc	0.000%	0	0.104%	882
0.0000		Magna Ins Co	0.000%	0	0.264%	2,238
0.0000		Merit Life Ins Co	0.000%	0	2.350%	19,904
0.0000		Metropolitan Life Ins Co	0.000%	0	0.007%	58
0.0000		Mid West Natl Life Ins Co Of TN	0.000%	0	0.008%	70
0.1848		Minnesota Life Ins Co	2.326%	1	12.584%	106,590
0.0000		Monumental Life Ins Co	0.000%	0	0.067%	567
0.0000		National Union Fire Ins Co Of Pitts	2.326%	1	0.000%	0
0.0000		OM Fin Life Ins Co	2.326%	1 0	0.000%	0
0.0000		Old Republic Life Ins Co Old United Life Ins Co	0.000% 0.000%	0	0.042% 0.032%	354 269
0.0000		Oxford Life Ins Co	0.000%	0	0.032%	209
		Protective Life Ins Co	0.000%	0	0.000%	2,298
0.0000		Provident Life & Accident Ins Co	0.000%	0	0.271%	2,230
0.0000		Resource Life Ins Co	0.000%	0	0.865%	7,324
0.0000		Securian Life Ins Co	0.000%	0	0.013%	107
2.3772		Stonebridge Life Ins Co	4.651%	2	1.957%	16,573
1.0207		Transamerica Life Ins Co	2.326%	1	2.278%	19,299
0.0000		Triton Ins Co	2.326%	1	0.000%	19,299
0.0000		Union Fidelity Life Ins Co	0.000%	0	0.000%	1
0.0000		United States Life Ins Co In NYC	0.000%	0	0.030%	255
0.0000		Universal Underwriters Life Ins Co	0.000%	0	0.489%	4,139
0.0000		XL Life Ins & Ann Co	0.000%	0	0.483%	4,139
0.0000		Zale Life Ins Co	0.000%	0	1.437%	12,168

Policy Type: Credit (Premium Amount)

Premiums Year: 2009 Total Premiums for Index: \$176,795,319

States selected for Index: FL Complaint Set used: Confirmed Complaints Report Date: 10/07/2010

cport batc.	10/0//20
Database:	DSSSPLP

Complaint Index	Cocode	Company Name		Complaint Share	Complaints	Market Share	Premiums
0.0000	22667	Ace Amer Ins Co		0.000%	0	0.471%	\$832,871
1.0630	10111	American Bankers Ins Co Of FL		4.651%	2	4.375%	\$7,735,636
3.7715	60275	American Bankers Life Assur Co Of FL		9.302%	4	2.466%	\$4,360,576
15.8193	68373	American Gen Assur Co		4.651%	2	0.294%	\$519,810
3.4558	60534	American Heritage Life Ins Co		4.651%	2	1.346%	\$2,379,487
1.4097	60518	American Hlth & Life Ins Co		2.326%	1	1.650%	\$2,916,653
0.0000	65811	American Modern Life Ins Co		0.000%	0	0.003%	\$5,163
0.0000	60739	American Natl Ins Co		0.000%	0	0.027%	\$48,062
0.0000	28401	American Natl Prop & Cas Co		0.000%	0	1.238%	\$2,188,225
0.0000	19615	American Reliable Ins Co		0.000%	0	0.122%	\$214,988
0.0000	60836	American Republic Ins Co		0.000%	0	0.200%	\$352,955
0.0000		American Security Ins Co		0.000%	0	0.836%	\$1,478,127
0.0000		American United Life Ins Co		0.000%	0	0.001%	\$914
0.0000	11150	Arch Ins Co		0.000%	0	1.228%	\$2,171,212
0.0000	25422	Atradius Trade Credit Ins Co		0.000%	0	0.200%	\$354,413
0.0000		BCBS Of FL		2.326%	1	0.000%	\$0
0.0000		Balboa Ins Co		0.000%	0	1.427%	\$2,522,893
0.0000		Balboa Life Ins Co		0.000%	0	0.059%	\$104,648
0.0000		Bankers Life Ins Co		0.000%	0	0.000%	(\$1,370)
0.0000		Bankers Standard Ins Co		0.000%	0	1.491%	\$2,635,963
0.0000		Cardif Life Ins Co		0.000%	0	0.024%	\$43,252
0.0000		Centennial Cas Co		0.000%	0	0.275%	\$486,061
3.7446		Central States H & L Co Of Omaha		4.651%	2	1.242%	\$2,195,969
0.0000		Central States Ind Co Of Omaha		4.651%	2	0.000%	\$0
0.0000		Centurion Life Ins Co		0.000%	0	0.011%	\$19,432
11.8390		Cherokee Natl Life Ins Co		2.326%	1	0.196%	\$347,286
0.0000		Continental Cas Co		0.000%	0	2.323%	\$4,107,516
0.0000		Cumis Ins Society Inc		0.000%	0	0.442%	\$780,565
3.5505		Cuna Mut Ins Society		27.907%	12	7.860%	\$13,896,055
0.0000		Employers Fire Ins Co		0.000%	0	1.262%	\$2,230,541
0.0000		Euler Hermes Amer Credit Ind Co		0.000%	0	6.527%	\$11,539,554
0.0000		First Colonial Ins Co		0.000%	0	0.453%	\$801,128
0.0000		General Fidelity Life Ins Co		0.000%	0	0.000%	(\$6,687)
0.0000		Great Amer Ins Co		0.000%	0	0.487%	\$860,848
0.0000		Great Atlantic Life		2.326%	1	0.000%	\$0
0.0000		Guarantee Trust Life Ins Co		0.000%	0	0.148%	\$260,874
2.3951		Household Life Ins Co		4.651%	2	1.942%	\$3,433,260
0.0000		Houston Cas Co		0.000%	0	0.053%	\$93,146
0.0000		Insurance Co of N Amer		0.000%	0	0.000%	(\$4)
0.0000		Investors Heritage Life Ins Co		0.000%	0	0.000%	(\$6,954)
0.0000		JMIC Life Ins Co		4.651%	2	0.000%	(\$3,107,328)
0.0000		Life Ins Co Of N Amer		2.326%		0.000%	\$0
0.0000		Life Of The South Ins Co		2.326%	1	0.000%	(\$9,734,582)
0.0000		Lyndon Prop Ins Co		0.000%	0	0.000%	(\$2,550)
0.0000		Madison Natl Life Ins Co Inc		0.000%	0	0.117%	\$206,530
0.0000		Magna Ins Co		0.000%	0	0.029%	\$51,081
0.0000		Merit Life Ins Co		0.000%		0.755%	\$1,334,811
0.0000		Metropolitan Life Ins Co		0.000%	0	0.000%	\$571
0.0000		Mid West Natl Life Ins Co Of TN		0.000%	0	0.000%	(\$10)
0.8780		Minnesota Life Ins Co		2.326%	1	2.649%	\$4,682,696
0.0000		Monumental Life Ins Co		0.000%		0.045%	\$79,252
0.0000		National Union Fire Ins Co Of Pitts		2.326%		0.000%	\$0
0.0000		North Amer Specialty Ins Co		0.000%	0	0.301%	\$532,385
0.0000		OM Fin Life Ins Co		2.326%	1	0.000%	\$0
0.0000		Old Republic Ins Co		0.000%		1.780%	\$3,146,996
0.0000		Old Republic Life Ins Co	+	0.000%		0.000%	(\$7,594)
0.0000	0,201	Old Republic Life III3 CO		0.000/0		0.00076	(47,554)

Policy Type: Credit (Premium Amount)

Premiums Year: 2009 Total Premiums for Index: \$176,795,319

States selected for Index: FL Complaint Set used: Confirmed Complaints Report Date: 10/07/2010

Complaint Index	Cocode	Company Name	Complaint Share	Complaints	Market Share	Premiums
0.0000	37060	Old United Cas Co	0.000%	0	0.116%	\$204,497
0.0000	76007	Old United Life Ins Co	0.000%	0	0.011%	\$19,507
0.0000	18139	Peak Prop & Cas Ins Corp	0.000%	0	0.000%	(\$15,038)
0.0000	68136	Protective Life Ins Co	0.000%	0	0.085%	\$150,571
0.0000	68195	Provident Life & Accident Ins Co	0.000%	0	0.000%	\$5
0.0000	39217	QBE Ins Corp	0.000%	0	0.738%	\$1,305,000
0.0000	11515	QBE Specialty Ins Co	0.000%	0	57.412%	\$101,500,912
0.0000	61506	Resource Life Ins Co	0.000%	0	0.000%	(\$328,427)
0.0000	41297	Scottsdale Ins Co	0.000%	0	0.003%	\$5,928
0.0000	93742	Securian Life Ins Co	0.000%	0	0.004%	\$7,492
0.0000	42986	Standard Guar Ins Co	0.000%	0	0.050%	\$88,615
0.0000	12831	State Natl Ins Co Inc	0.000%	0	0.112%	\$198,722
0.0000	26387	Steadfast Ins Co	0.000%	0	0.135%	\$239,450
0.0000	10952	Stonebridge Cas Ins Co	0.000%	0	0.383%	\$676,510
33.2883	65021	Stonebridge Life Ins Co	4.651%	2	0.140%	\$247,025
0.0000	37621	Toyota Motor Ins Co	0.000%	0	0.095%	\$167,731
4.8559	86231	Transamerica Life Ins Co	2.326%	1	0.479%	\$846,705
0.0000	41211	Triton Ins Co	2.326%	1	0.000%	\$0
0.0000	29599	US Specialty Ins Co	0.000%	0	0.050%	\$87,750
0.0000	62596	Union Fidelity Life Ins Co	0.000%	0	0.000%	(\$116)
0.0000	16667	United Guar Residential Ins Co of NC	0.000%	0	0.445%	\$786,598
0.0000	70106	United States Life Ins Co In NYC	0.000%	0	0.003%	\$5,288
0.0000	70173	Universal Underwriters Life Ins Co	0.000%	0	0.000%	(\$105,189)
0.0000	40827	Virginia Surety Co Inc	0.000%	0	0.058%	\$102,042
0.0000	25011	Wesco Ins Co	0.000%	0	0.806%	\$1,424,503
0.0000	88080	XL Life Ins & Ann Co	0.000%	0	0.000%	(\$480)
0.0000	30325	Zale Ind Co	0.000%	0	0.006%	\$9,822
0.0000	71323	Zale Life Ins Co	0.000%	0	0.048%	\$84,570

Policy Type: Fidelity and Surety

Premiums Year: 2009 Total Premiums for Index: \$371,536,531

States selected for Index: FL Complaint Set used: Confirmed Complaints

Complaint Index	Cocode	Company Name	Complaint Share	Complaints	Markot Sharo	Premiums
25.2043		Accredited Surety & Cas Co Inc	11.111%		0.441%	\$1,637,887
0.0000		Ace Amer Ins Co Acstar Ins Co	0.000% 0.000%	0	0.001% 0.088%	\$2,340 \$328,241
0.0000		Aegis Security Ins Co Aequicap Ins Co	0.000%	0	0.118%	\$436,815
0.0000			0.000%	0	0.001%	\$3,933
0.0000		Allegheny Cas Co	0.000%	0	1.835%	\$6,816,149
0.0000		Allied Prop & Cas Ins Co	0.000%		0.022%	\$80,049
0.0000		Allstate Ins Co	0.000% 0.000%	0	0.005% 0.000%	\$18,607
0.0000		American Alt Ins Corp American Bankers Ins Co Of FL	0.000%	0	0.000%	\$1,143 \$1,095,423
0.0000		American Cas Co Of Reading PA	0.000%	0	0.293%	\$1,093,423
0.0000		American Contractors Ind Co	0.000%	0	0.009%	\$1,245,484
0.0000		American Contractors ind Co American Economy Ins Co	0.000%	0	0.335%	\$1,245,484
0.0000		American Fire & Cas Co	0.000%	0	0.001%	\$4,326
0.0000		American Fire & Cas Co American Guar & Liab Ins	0.000%	0	0.001%	\$4,326
0.0000		American Home Assur Co	0.000%	0	0.181%	\$672,432
0.0000		American Ins Co	0.000%	0	0.000%	\$353
0.0000		American Manufacturers Mut Ins Co	0.000%	0	0.001%	\$4,152
0.0000		American Motorists Ins Co	0.000%	0	0.004%	\$15,104
0.0000		American Safety Cas Ins Co	0.000%	0	0.064%	\$238,170
0.0000		American Southern Ins Co	0.000%	0	0.106%	\$393,368
0.0000		American States Ins Co	0.000%	0	0.074%	\$274,334
0.0000		American Surety Co	0.000%	0	0.227%	\$844,421
0.0000		American Zurich Ins Co	0.000%	0	0.009%	\$34,436
0.0000		Amerisure Mut Ins Co	0.000%	0	0.018%	\$67,078
0.0000		Arch Ins Co	0.000%	0	1.640%	\$6,091,634
0.0000		Arch Speciaity Ins Co	0.000%	0	0.004%	\$13,020
0.0000		Argonaut Ins Co	0.000%		0.024%	\$90,944
0.0000		Atlantic Bonding Co	0.000%	0	0.002%	\$6,173
0.0000		Atlantic Specialty Ins Co	0.000%	0	0.000%	\$358
12.0632		Auto Owners Ins Co	5.556%	1	0.461%	\$1,711,059
0.0000		Axis Ins Co	0.000%	0	0.005%	\$17,167
5.8982		Bankers Ins Co	5.556%	1	0.942%	\$3,499,561
0.0000		Berkley Regional Ins Co	0.000%	0	1.046%	\$3,886,508
0.0000		Bond Safeguard Ins Co	0.000%	0	0.683%	\$2,539,232
		Campmed Cas & Ind Co Inc MD	0.000%	0	0.016%	\$60,250
0.0000		Capitol Ind Corp	0.000%	0	0.070%	\$258,741
0.0000		Capitol Specialty Ins Corp	0.000%		0.001%	\$2,803
0.0000		Carolina Cas Ins Co	0.000%	0	0.037%	\$137,917
0.0000		Century Surety Co Charter Oak Fire Ins Co	0.000%	0	0.003%	\$9,670 \$15,467
0.0000			0.000%	0	0.004%	\$15,467
0.0000		Cherokee Ins Co	0.000%	0	0.000%	\$100
0.0000		Chrysler Ins Co	0.000%		0.001%	\$3,040
		Chubb Custom Ins Co Cincinnati Cas Co	0.000%	0	0.001%	\$5,543 \$7,718
0.0000		Cincinnati Cas Co Cincinnati Ins Co	0.000%	0	0.002%	\$7,718
0.0000			0.000%	0	0.489%	\$1,818,320
0.0000		Colonial Amer Cas & Surety Co	0.000%	0	0.014%	\$53,364
0.0000		Colonial Surety Co	0.000%		0.082%	\$305,343
0.0000		Columbia Cas Co	0.000%		0.008%	\$27,869
0.0000		Commercial Ins Alliance Recip Ins C	0.000%	0	0.077%	\$284,500
0.0000	12157	Companion Prop & Cas Ins Co	0.000%	0	0.246%	\$914,861

Policy Type: Fidelity and Surety

Premiums Year: 2009 Total Premiums for Index: \$371,536,531

States selected for Index: FL Complaint Set used: Confirmed Complaints

Complaint Index	Cocode	Company Name	Complaint Share	Complaints	Market Share	Premiums
0.0000	20443	Continental Cas Co	0.000%	0	0.503%	\$1,869,810
0.0000	39551	Continental Heritage Ins Co	0.000%	0	0.159%	\$592,257
0.0000	35289	Continental Ins Co	0.000%	0	0.618%	\$2,295,914
0.0000		Contractors Bonding & Ins Co	0.000%	0	0.513%	\$1,905,289
0.0000	26492	Courtesy Ins Co	0.000%	0	0.004%	\$14,059
0.0000	10847	Cumis Ins Society Inc	0.000%	0	0.797%	\$2,960,852
0.0000	12718	Developers Surety & Ind Co	0.000%	0	1.704%	\$6,330,617
0.0000	36463	Discover Prop & Cas Ins Co	0.000%	0	0.000%	\$522
0.0000		Employers Ins of Wausau	0.000%	0	0.001%	\$5,175
0.0000	21415	Employers Mut Cas Co	0.000%	0	0.024%	\$89,935
13.3350	12750	Evergreen Natl Ind Co	5.556%	1	0.417%	\$1,547,873
0.0000	35181	Executive Risk Ind Inc	0.000%	0	0.130%	\$483,430
0.0000	12842	FCCI Advantage Ins Co	0.000%	0	0.000%	\$1,104
0.0000	33472	FCCI Commercial Ins Co	0.000%	0	0.045%	\$168,715
0.0000	10178	FCCI Ins Co	0.000%	0	0.013%	\$48,699
0.0000	24384	Fairmont Specialty Ins Co	0.000%	0	0.000%	\$188
0.0000	41483	Farmington Cas Co	0.000%	0	0.003%	\$11,521
0.0000	13838	Farmland Mut Ins Co	0.000%	0	0.000%	\$650
0.0000		Federal Ins Co	0.000%	0	5.526%	\$20,530,275
0.0000	13935	Federated Mut Ins Co	0.000%	0	0.076%	\$280,781
0.0000		Federated Rural Electric Ins Exch	0.000%	0	0.005%	\$20,410
0.0000	28304	Federated Serv Ins Co	0.000%	0	0.000%	\$468
0.5493	39306	Fidelity & Deposit Co Of MD	5.556%	1	10.115%	\$37,579,458
0.0000	35386	Fidelity & Guar Ins Co	0.000%	0	0.000%	\$416
0.0000	16578	Fidelity Natl Prop & Cas Ins Co	0.000%	0	0.053%	\$198,610
0.0000		Financial Cas & Surety Inc	0.000%	0	0.114%	\$423,756
0.0000	21873	Firemans Fund Ins Co	0.000%	0	0.000%	\$1,168
0.0000	13990	First Community Ins Co	0.000%	0	0.007%	\$25,699
0.0000	24724	First Natl Ins Co Of Amer	0.000%	0	0.277%	\$1,028,502
0.0000	28519	First Sealord Surety Inc	0.000%	0	1.214%	\$4,511,709
0.0000	34916	First Specialty Ins Corp	0.000%	0	0.004%	\$14,788
0.0000		Florida Farm Bur Gen Ins Co	0.000%	0	0.000%	\$880
0.0000	24414	General Cas Co Of WI	0.000%	0	0.001%	\$3,138
0.0000	24732	General Ins Co Of Amer	0.000%	0	0.013%	\$46,454
0.0000	36307	Gray Ins Co	0.000%	0	0.267%	\$990,893
0.0000		Great Amer Alliance Ins Co	0.000%	0	0.001%	\$2,885
0.0000		Great Amer Assur Co	0.000%	0	0.001%	\$5,447
0.0000	16691	Great Amer Ins Co	0.000%	0	2.767%	\$10,278,640
0.0000		Great Amer Ins Co of NY	0.000%	0	0.004%	\$15,918
0.0000		Great Northern Ins Co	0.000%	0	0.007%	\$26,967
0.0000	11371	Great West Cas Co	0.000%	0	0.000%	\$125
0.0000	22322	Greenwich Ins Co	0.000%	0	0.005%	\$18,439
0.0000	36650	Guarantee Co Of N Amer USA	0.000%	0	0.701%	\$2,604,909
0.0000	22292	Hanover Ins Co	0.000%	0	1.924%	\$7,150,039
0.0000		Harco Natl Ins Co	0.000%	0	0.000%	\$468
0.0000	22357	Hartford Accident & Ind Co	0.000%	0	0.157%	\$582,999
0.0000		Hartford Cas Ins Co	0.000%	0	0.405%	\$1,506,413
0.0000		Hartford Fire In Co	0.000%	0	2.992%	\$11,117,382
0.0000		Hartford Ins Co Of The Southeast	0.000%	0	0.004%	\$14,343
0.0000		Houston Cas Co	0.000%	0	0.025%	\$93,000
0.0000	25054	Hudson Ins Co	0.000%	0	0.008%	\$28,246

Policy Type: Fidelity and Surety

Premiums Year: 2009 Total Premiums for Index: \$371,536,531

States selected for Index: FL Complaint Set used: Confirmed Complaints Report Date: 10/07/2010

Complaint Index	Cocode	Company Name	Complaint Share	Complaints	Market Share	Premiums
0.0000	11268	ICI Mut Ins Co RRG	0.000%	0	0.002%	\$8,444
0.0000	27960	Illinois Union Ins Co	0.000%	0	0.003%	\$11,948
0.0000	43575	Indemnity Ins Co Of North Amer	0.000%	0	0.001%	\$3,816
0.0000	14265	Indiana Lumbermens Mut Ins Co	0.000%	0	0.001%	\$4,943
0.0000	19429	Insurance Co Of The State Of PA	0.000%	0	2.161%	\$8,030,127
0.0000	27847	Insurance Co Of The West	0.000%	0	0.060%	\$221,266
0.0000	22713	Insurance Co of N Amer	0.000%	0	0.001%	\$4,400
2.9121	11592	International Fidelity Ins Co	5.556%	1	1.908%	\$7,087,989
0.0000	33600	LM Ins Corp	0.000%	0	0.012%	\$45,269
0.0000		Laurier Ind Co	0.000%	0	0.033%	\$121,220
0.0000	19437	Lexington Ins Co	0.000%	0	0.000%	\$1,065
0.0000	37940	Lexington Natl Ins Corp	0.000%	0	0.516%	\$1,916,335
0.0000	13307	Lexon Ins Co	0.000%	0	0.803%	\$2,984,776
0.0000	23035	Liberty Mut Fire Ins Co	0.000%	0	0.002%	\$5,680
0.9573	23043	Liberty Mut Ins Co	5.556%	1	5.803%	\$21,560,788
0.0000	33855	Lincoln Gen Ins Co	0.000%	0	0.257%	\$953,120
0.0000	22977	Lumbermens Mut Cas Co	0.000%	0	0.001%	\$5,215
0.0000	23108	Lumbermens Underwriting Alliance	0.000%	0	0.001%	\$5,010
0.0000		Lyndon Prop Ins Co	0.000%	0	0.000%	\$890
0.0000	10051	Lyndon Southern Ins Co	0.000%	0	0.026%	\$95,675
0.0000	37974	MT Hawley Ins Co	0.000%	0	0.002%	\$8,233
0.0000		Machinery Ins Inc Assessable Mut Co	0.000%	0	0.056%	\$209,249
0.0000	22306	Massachusetts Bay Ins Co	0.000%	0	0.002%	\$8,668
0.0000		Merchants Bonding Co a Mut	0.000%	0	0.915%	\$3,399,182
0.0000		Middlesex Ins Co	0.000%	0	0.005%	\$18,477
0.0000		Midwest Employers Cas Co	0.000%	0	0.000%	\$1,500
0.0000		Motors Ins Corp	0.000%	0	0.014%	\$53,088
0.0000		NGM Ins Co	0.000%	0	0.527%	\$1,957,130
0.0000		National Amer Ins Co of CA	0.000%	0	0.011%	\$42,651
0.0000	20478	National Fire Ins Co Of Hartford	0.000%	0	0.013%	\$47,746
0.0000		National Ind Co	0.000%	0	0.000%	\$500
0.0000	32620	National Interstate Ins Co	0.000%	0	0.001%	\$5,425
0.0000		National Specialty Ins Co	0.000%	0	0.002%	\$7,199
0.0000		National Surety Corp	0.000%	0	0.000%	\$270
0.0000		National Trust Ins Co	0.000%	0	0.007%	\$27,258
0.0000		National Union Fire Ins Co Of Pitts	0.000%	0	2.112%	\$7,845,128
0.0000		Nationwide Mut Fire Ins Co	0.000%	0	0.007%	\$25,747
0.0000	23787	Nationwide Mut Ins Co	0.000%	0	0.003%	\$9,840
0.0000		Nationwide Prop & Cas Ins Co	0.000%	0	0.000%	\$618
0.0000		Navigators Ins Co	0.000%	0	0.062%	\$230,646
0.0000		North Amer Specialty Ins Co	0.000%	0	0.556%	\$2,067,522
0.0000		North River Ins Co	0.000%	0	0.120%	\$446,464
28.3624		Nova Cas Co	11.111%		0.392%	\$1,455,513
0.0000		Ohio Cas Ins Co	0.000%	0	0.713%	\$2,650,744
0.0000		Ohio Farmers Ins Co	0.000%	0	0.105%	\$390,769
0.0000		Ohio Ind Co	0.000%	0	0.097%	\$358,832
0.0000		Old Dominion Ins Co	0.000%	0	0.312%	\$1,160,224
0.0000		Old Republic Gen Ins Corp	0.000%	0	0.041%	\$151,354
0.0000		Old Republic Ins Co	0.000%	0	0.066%	\$245,996
0.0000		Old Republic Surety Co	0.000%	0	1.025%	\$3,808,349
0.0000		Old United Cas Co	0.000%	0	0.000%	\$1,335
			2.22070		3.22270	7 = , = 30

Policy Type: Fidelity and Surety

Premiums Year: 2009 Total Premiums for Index: \$371,536,531

States selected for Index: FL Complaint Set used: Confirmed Complaints Report Date: 10/07/2010

Complaint Index	Cocode	Company Name	Complaint Share	Complaints	Market Share	Premiums
0.0000			•			\$37
0.0000		OneBeacon Ins Co Owners Ins Co	0.000% 0.000%	0	0.000% 0.006%	\$20,862
0.0000		Pacific Employers Ins Co	0.000%	0	0.003%	\$20,802
0.0000		Pacific Ind Co	0.000%	0	0.003%	\$264,700
0.0000		Patriot Gen Ins Co	0.000%	0	0.006%	\$204,700
0.0000		Peerless Ins Co	0.000%	0	0.000%	\$26,856
0.0000		Peninsular Surety Co	0.000%	0	0.007%	\$1,163,942
0.0000		Penn Millers Ins Co	0.000%	0	0.000%	\$1,103,942
0.0000		Pennsylvania Gen Ins Co	0.000%	0	0.000%	\$750
0.0000		Pennsylvania Lumbermens Mut Ins	0.000%	0	0.005%	\$18,558
0.0000		Pennsylvania Natl Mut Cas Ins Co	0.000%	0	0.003%	\$12,052
0.0000		Philadelphia Ind Ins Co	0.000%	0	0.053%	\$197,515
0.0000		Phoenix Ins Co	0.000%	0	0.006%	\$22,967
0.0000		Platte River Ins Co	0.000%	0	0.000%	\$2,672,563
0.0000		Plaza Ins Co	0.000%	0	0.719%	\$98,352
0.0000		Progressive Cas Ins Co	0.000%	0	0.026%	\$235,425
		Protective Ins Co	0.000%	0	0.003%	\$235,425
0.0000 50.2660		RLI Ind Co	5.556%	1	0.001%	\$410,634
4.0577		RLI Ina Co RLI Ins Co	5.556%	1	1.369%	
0.0000		Redland Ins Co	0.000%	0	0.000%	\$5,086,799 \$2
0.0000		Regent Ins Co	0.000%	0	0.000%	\$1,202
0.0000		Riverport Ins Co	0.000%	0	0.001%	\$4,264
0.0000		Roche Surety & Cas Co Inc Safeco Ins Co Of Amer	0.000%	0 0	0.304%	\$1,129,758
					4.687%	\$17,412,292
0.0000		Safety Natl Cas Corp	0.000%	0	0.081%	\$301,885
0.0000		Seaboard Surety Co	5.556%	1	0.000%	\$0 \$1,431
0.0000		Selective Ins Co Of The Southeast	0.000%	0	0.000%	\$1,431
0.0000		Seneca Ins Co Inc	0.000%	0 0	0.015%	\$55,983
0.0000		Sentry Ins A Mut Co	0.000%		0.002%	\$6,939
0.0000		Sentry Select Ins Co	0.000%	0	0.056%	\$208,583
0.0000		Service Ins Co	0.000%	0	0.012%	\$42,888
0.0000		Southern Owners Ins Co	0.000%	0	0.060%	\$223,530
0.0000		St Paul Fire & Marine Ins Co	0.000%	0 0	0.290%	\$1,078,655 \$271,600
0.0000		St Paul Guardian Ins Co	0.000%		0.073%	
0.0000		St Paul Mercury Ins Co Star Ins Co	0.000%	0	0.226%	\$839,193
0.0000			0.000%	0	0.016%	\$60,674
0.0000		State Auto FL Ins Co	0.000%	0	0.004%	\$15,830
0.0000		State Automobile Mut Inc Co	0.000%	0	0.000%	\$27
0.0000		State Automobile Mut Ins Co	0.000%	0	0.007%	\$26,862
0.0000		State Farm Fire & Cas Co	0.000%	0	0.276%	\$1,027,072
0.0000		State Farm Gen Ins Co	0.000%	0	0.000%	\$580
0.0000		Stonington Ins Co	0.000%	0	0.000%	\$989
0.0000 0.0000		Sur Surety Ins Co	0.000% 0.000%	0	0.001%	\$4,986
		Suretec Ins Co		0	0.771% 0.001%	\$2,863,212
0.0000		T H E Ins Co	0.000%	0		\$3,020
0.0000		The Bar Plan Mut Ins Co	0.000%	0	0.039%	\$144,817
0.0000		Tokio Marine & Nichido Fire Ins Co	0.000%	0	0.000%	\$761
0.0000		Transguard Ins Co Of Amer Inc	0.000%	0	0.001%	\$3,989
0.0000		Travelers Cas & Surety Co	0.000%	0	0.617%	\$2,292,161
0.3239		Travelers Cas & Surety Co Of Amer	5.556%	1	17.151%	\$63,723,147
0.0000	29696	Travelers Excess & Surplus Lines Co	0.000%	0	0.001%	\$2,716

Policy Type: Fidelity and Surety

Premiums Year: 2009 Total Premiums for Index: \$371,536,531

States selected for Index: FL Complaint Set used: Confirmed Complaints

Complaint Index	Cocode	Company Name	Complaint Share	Complaints	Market Share	Premiums
0.0000	25658	Travelers Ind Co	0.000%	0	0.005%	\$17,833
0.0000	25666	Travelers Ind Co Of Amer	0.000%	0	0.001%	\$2,438
0.0000	25682	Travelers Ind Co Of CT	0.000%	0	0.001%	\$5,427
0.0000	25674	Travelers Prop Cas Co Of Amer	0.000%	0	0.004%	\$13,134
0.0000		Twin City Fire Ins Co Co	0.000%	0	0.098%	\$364,805
0.0000	29599	US Specialty Ins Co	0.000%	0	0.265%	\$985,624
0.0000	37893	Ullico Cas Co	0.000%	0	0.098%	\$364,880
0.0000	36226	United Cas & Surety Ins Co	0.000%	0	0.012%	\$44,776
0.0000	13021	United Fire & Cas Co	0.000%	0	0.417%	\$1,549,111
0.0000	12537	United Specialty Ins Co	0.000%	0	0.000%	\$1,747
0.0000	25887	United States Fidelity & Guar Co	0.000%	0	0.014%	\$53,443
0.0000	21113	United States Fire Ins Co	0.000%	0	0.431%	\$1,601,820
0.0000	10656	United States Surety Co	0.000%	0	0.039%	\$146,695
0.0000	32867	Universal Fire & Cas Ins Co	0.000%	0	0.043%	\$158,962
0.0000	13200	Universal Surety Of Amer	0.000%	0	0.211%	\$783,334
0.0000	41181	Universal Underwriters Ins Co	0.000%	0	0.163%	\$607,117
0.0000		Utica Mut Ins Co	0.000%	0	0.075%	\$280,030
0.0000		Valley Forge Ins Co	0.000%	0	0.001%	\$5,243
0.0000	20397	Vigilant Ins Co	0.000%	0	0.204%	\$758,039
11.2150		Washington Intl Ins Co	11.111%	2	0.991%	\$3,680,954
0.0000	44393	West Amer Ins Co	0.000%	0	0.063%	\$233,262
0.0000	21121	Westchester Fire Ins Co	0.000%	0	1.773%	\$6,587,454
0.0000		Westchester Surplus Lines Ins Co	0.000%	0	0.005%	\$16,963
1.8906		Western Surety Co	11.111%	2	5.877%	\$21,835,810
0.0000	24112	Westfield Ins Co	0.000%	0	1.179%	\$4,380,187
0.0000		Westfield Natl Ins Co	0.000%	0	0.000%	\$1,815
0.0000	39845	Westport Ins Corp	0.000%	0	0.003%	\$11,985
0.0000	37885	XL Specialty Ins Co	0.000%	0	0.025%	\$91,739
0.0000	16535	Zurich Amer Ins Co	0.000%	0	0.453%	\$1,681,724
0.0000	27855	Zurich Amer Ins Co Of IL	0.000%	0	0.011%	\$41,070

Policy Type: Title

Premiums Year: 2009 Total Premiums for Index: \$3,518,207,180

States selected for Index: FL Complaint Set used: Confirmed Complaints

Complaint Index	Cocode	Company Name	Complaint Share	Complaints	Market Share	Premiums
0.0000	12309	Alliant Natl Title Ins Co Inc	0.000%	0	0.191%	\$1,344,537
0.5525	50687	Attorneys Title Ins Fund	7.317%	3	13.244%	\$93,179,157
0.9212	50229	Chicago Title Ins Co	9.756%	4	10.590%	\$74,512,524
0.0000	50026	Commerce Title Ins Co	0.000%	0	0.305%	\$2,142,794
1.3768	50083	Commonwealth Land Title Ins Co	7.317%	3	5.315%	\$37,392,813
0.0000	51632	EnTitle Ins Co	0.000%	0	0.018%	\$129,185
2.1244	51586	Fidelity Natl Title Ins Co	19.512%	8	9.185%	\$64,622,557
0.7337	50814	First Amer Title Ins Co	17.073%	7	23.269%	\$163,714,939
0.0000	50369	Investors Title Ins Co	0.000%	0	0.007%	\$46,195
0.0000	12953	KEL Title Ins Grp	0.000%	0	0.487%	\$3,428,708
0.7887	50024	Lawyers Title Ins Corp	2.439%	1	3.093%	\$21,758,649
0.0000	50695	National Title Ins Co	0.000%	0	0.102%	\$720,868
0.0000	51020	National Title Ins Of NY Inc	0.000%	0	0.102%	\$714,401

Policy Type: Group Accident and Health

Premiums Year: 2009 Total Premiums for Index: \$3,518,207,180

States selected for Index: FL Complaint Set used: Confirmed Complaints

Complaint Index	Cocode	Company Name	Complaint Share	Complaints	Market Share	Premiums
0.0000	34789	21st Century Centennial Ins Co	0.000%	0	0.00%	\$618
0.0000	20796	21st Century Premier Ins Co	0.000%	0	0.00%	\$40,577
0.0000	77879	5 Star Life Ins Co	0.000%	0	0.00%	\$211
0.0000	71854	AAA Life Ins Co	0.000%	0	0.06%	\$9,003,089
0.0000	95093	AMERIGROUP FL INC	0.423%	5	0.00%	\$0
0.0000	22667	Ace Amer Ins Co	0.000%	0	0.06%	\$9,329,904
0.0000	33898	Aegis Security Ins Co	0.000%	0	0.00%	\$1,152
0.4857	95088	Aetna Hlth Inc FL Corp	5.668%	67	11.67%	\$1,839,133,775
0.0000	72052	Aetna Hlth Ins Co	3.892%	46	0.00%	\$0
0.0000	36153	Aetna Ins Co of CT	0.254%	3	0.00%	\$0
0.9061	60054	Aetna Life Ins Co	2.453%	29	2.71%	\$426,664,782
146.1202	90611	Allianz Life Ins Co Of N Amer	0.085%	1	0.00%	\$91,234
0.0000		Allianz Life Ins Co Of NY	0.000%	0	0.00%	\$12,220
0.0000	19232	Allstate Ins Co	0.085%	1	0.00%	\$0
0.0000	60186	Allstate Life Ins Co	0.000%	0	0.03%	\$4,851,859
0.0000		AmFirst Ins Co	0.000%	0	0.00%	\$13,401
0.0000		American Alt Ins Corp	0.000%	0	0.00%	\$128,622
0.0000		American Bankers Ins Co Of FL	0.000%	0	0.00%	\$192,152
0.0000		American Bankers Life Assur Co Of FL	0.000%	0	0.00%	\$640,402
0.0000		American Family Life Assur Co of Col	0.000%	0	0.00%	\$243,894
0.0000		American Fidelity Assur Co	0.000%	0	0.06%	\$9,846,217
0.0000		American Gen Assur Co	0.000%	0	0.03%	\$4,974,950
0.0000		American Gen Life Ins Co	0.000%	0	0.00%	\$293,874
0.0000		American Gen Life Ins Co of DE	0.000%	0	0.04%	\$5,924,331
2.8136		American Heritage Life Ins Co	0.169%	2	0.06%	\$9,476,343
0.0000		American Hlth & Life Ins Co	0.000%	0	0.00%	\$62,522
0.0000		American Home Assur Co	0.000%	0	0.00%	\$40,768
0.0000		American Income Life Ins Co	0.000%	0	0.00%	\$293,667
0.0000		American Intl Life Assur Co of NY	0.000%	0	0.00%	\$34,084
7.8071		American Medical & Life Ins Co	0.508%	6	0.07%	\$10,245,384
0.5637		American Medical Security Life Ins C	0.085%	1	0.15%	\$23,647,884
0.0000		American Natl Ins Co	0.000%	0	0.00%	\$123,609
0.0000		American Natl Life Ins Co Of TX	0.000%	0	0.00%	\$614,939
0.0000		American Pioneer Life Ins Co	0.000%	0	0.10%	\$15,382,892
0.0000		American Progressive L&H Ins Of NY	0.000%	0	0.00%	\$114,395
0.0000		American Public Life Ins Co	0.000%	0	0.00%	\$245,739
0.0000		American Republic Ins Co	0.000%	0	0.02%	\$2,314,714
0.0000		American United Life Ins Co	0.000%	0	0.03%	\$4,187,525
2.7015		Ameritas Life Ins Corp	0.338%	4	0.13%	\$19,738,843
0.0000		Amex Assur Co	0.000%	0	0.07%	\$11,407,667
0.0000		Assurity Life Ins Co	0.000%	0	0.01%	\$1,166,260
0.0000		Auto Club Life Ins Co	0.000%	0	0.00%	\$14,022
0.7166		AvMed Inc	3.299%	39	4.60%	\$725,493,660
0.0000		Avalon Hithcare Inc	0.000%	0	0.02%	\$2,335,459
0.0000		Avmed Heatlh Ins Co	0.423%	5	0.00%	\$0
1.6091		BCBS Of FL	30.372%	359	18.88%	\$2,974,298,314
0.0000		BCS Ins Co	0.000%	0	0.05%	\$7,569,337
66.2545		BCS Life Ins Co	0.085%	1	0.00%	\$201,211
0.0000		Balboa Life Ins Co	0.000%	0	0.00%	\$121,364
0.0000		Baltimore Life Ins Co	0.000%	0	0.00%	\$4,722
0.0000		Bankers Fidelity Life Ins Co	0.000%	0	0.00%	\$1,607
1.0176		Bankers Life & Cas Co	0.085%	1	0.08%	\$13,100,291
1.0170	01203	parmers the & cas co	0.00370		0.0070	713,100,231

Policy Type: Group Accident and Health

Premiums Year: 2009 Total Premiums for Index: \$3,518,207,180

States selected for Index: FL Complaint Set used: Confirmed Complaints

Complaint Index (Cocode	Company Name	Complaint Share	Complaints	Market Share	Premiums
		Best Life & HIth Ins Co	0.000%	0	0.00%	\$425,765
		Boston Mut Life Ins Co	0.000%	0	0.01%	\$1,421,393
		Brokers Natl Life Assur Co	0.000%	0	0.01%	\$1,605,082
		Capital HIth Plan Inc	0.169%	2	2.69%	\$423,211,320
0.0000		Capitol Ind Corp	0.000%	0	0.00%	\$18,182
-		CarePlus Hith Plans Inc	0.169%	2	0.00%	\$0
		Celtic Ins Co	0.085%	1	0.07%	\$10,791,153
		Central Reserve Life Ins Co	0.000%	0	0.00%	\$106,829
		Central States H & L Co Of Omaha	0.000%	0	0.01%	\$1,333,504
0.0000		Central States Ind Co Of Omaha	0.000%	0	0.00%	\$99,360
0.0000		Central United Life Ins Co	0.000%	0	0.00%	\$56,980
0.0000		Chesapeake Life Ins Co	0.000%	0	0.00%	\$15,158
0.0000		Cigna Dental HIth of FL Inc	0.338%	4	0.00%	\$0
0.0000		Cigna Hlth & Life Ins Co	0.000%	0	0.06%	\$9,383,960
		Cigna Hithcare of FL Inc	1.269%	15	0.16%	\$25,430,033
0.0000		Citizens Security Life Ins Co	0.000%	0	0.00%	\$40,848
0.0000		Citrus HIth Care Inc	0.254%	3	0.00%	\$0 \$0
		Colonial Life & Accident Ins Co	0.000%	0	0.01%	\$1,471,613
0.0000		Colonial Penn Life Ins Co	0.000%	0	0.00%	\$4,478
		Colorado Bankers Life Ins Co	0.000%	0	0.00%	\$23,263
0.0000		Columbian Life Ins Co	0.000%	0	0.00%	\$21,817
0.0000		Combined Ins Co Of Amer	0.000%	0	0.05%	\$8,173,336
		Commercial Travelers Mut Ins Co	0.000%	0	0.00%	\$48,712
		Companion Life Ins Co	0.000%	0	0.14%	\$21,249,901
0.0000		Compbenefits Co	0.592%	7	0.00%	\$21,243,361 \$0
		Compbenefits Ins Co	0.423%	5	0.23%	\$36,837,522
		Connecticut Gen Life Ins Co	1.861%	22	3.73%	\$587,186,845
		Conseco HIth Ins Co	0.000%	0	0.00%	\$395,980
0.0000		Conseco Ins Co	0.000%	0	0.00%	\$19,586
0.0000		Conseco Life Ins Co	0.000%	0	0.00%	\$23,997
0.0000		Continental Amer Ins Co	0.000%	0	0.02%	\$3,381,354
0.0000		Continental Cas Co	0.000%	0	0.04%	\$6,934,351
3.1385		Continental Gen Ins Co	0.085%	1	0.03%	\$4,247,626
0.0000		Continental Life Ins Co Brentwood	0.000%	0	0.00%	\$56,726
		Country Life Ins Co	0.000%	0	0.00%	\$1,600
		Coventry HIth & Life Ins Co	0.508%	6	0.19%	\$29,260,342
0.0000		Cuna Mut Ins Society	0.000%	0	0.04%	\$6,037,376
0.0000		Dallas Gen Life Ins Co	0.000%	0	0.00%	\$35,243
0.0000		Delaware Amer Life Ins Co	0.000%	0	0.00%	\$333,570
0.0000		Delos Ins Co	0.000%	0	0.01%	\$875,765
		Delta Dental Ins Co	0.508%	6	0.00%	\$0
0.0000		Federal Ins Co	0.000%	0	0.05%	\$7,311,586
		Fidelity Life Assn A Legal Reserve L	0.000%	0	0.00%	\$4,093
		Fidelity Security Life Ins Co	0.000%	0	0.12%	\$18,280,228
0.0000		First Allmerica Fin Life Ins Co	0.000%	0	0.00%	\$74,330
0.0000		First Ameritas Life Ins Corp of NY	0.000%	0	0.00%	\$117,340
0.0000		First Great W Life & Ann Ins Co	0.000%	0	0.00%	\$93,257
0.0000		First Hlth Life & Hlth Ins Co	0.000%	0	0.01%	\$1,305,271
0.0000		First Unum Life Ins Co	0.000%	0	0.00%	\$109,865
1.4235		Florida Combined Life Ins Co Inc	0.592%	7	0.42%	\$65,556,509
0.0919		Florida Hlth Care Plan Inc	0.085%	1	0.92%	\$145,141,665
		Fort Dearborn Life Ins Co	0.000%	0	0.00%	\$546,215

Policy Type: Group Accident and Health

Premiums Year: 2009 Total Premiums for Index: \$3,518,207,180

States selected for Index: FL Complaint Set used: Confirmed Complaints

Complaint Index	Cocode	Company Name	Complaint Share	Complaints	Market Share	Premiums
0.0000	10119	Freedom Hlth Inc	0.508%	6	0.00%	\$0
3.4213	62324	Freedom Life Ins Co Of Amer	0.338%	4	0.10%	\$15,585,993
0.0000	63657	Garden State Life Ins Co	0.000%	0	0.00%	\$4,004
0.0000	65536	Genworth Life & Ann Ins Co	0.000%	0	0.00%	\$5,814
0.0000	70025	Genworth Life Ins Co	0.000%	0	0.03%	\$5,188,609
0.0000	72990	Genworth Life Ins Co of NY	0.000%	0	0.00%	\$8,182
0.0000	70939	Gerber Life Ins Co	0.000%	0	0.01%	\$1,730,256
1.2582	62286	Golden Rule Ins Co	2.369%	28	1.88%	\$296,665,801
0.0000	22063	Government Employees Ins Co	0.000%	0	0.00%	\$9,622
0.0000	63967	Government Personnel Mut Life Ins Co	0.000%	0	0.00%	\$208,342
0.0000	63312	Great Amer Life Ins Co	0.000%	0	0.00%	\$18,615
0.0000	90212	Great Southern Life Ins Co	0.000%	0	0.00%	\$260,468
1.0391	68322	Great W Life & Ann Ins Co	0.254%	3	0.24%	\$38,489,655
6.8443	64211	Guarantee Trust Life Ins Co	0.169%	2	0.03%	\$3,895,531
0.9054	64246	Guardian Life Ins Co Of Amer	0.761%	9	0.84%	\$132,518,123
0.0000		HCC Life Ins Co	0.000%	0	0.04%	\$5,784,706
0.0000	93440	HM LIfe Ins Co	0.000%	0	0.09%	\$14,724,079
0.0000	19682	Hartford Fire In Co	0.000%	0	0.00%	(\$1,549)
0.0000	70815	Hartford Life & Accident Ins Co	0.000%	0	1.04%	\$164,344,268
0.0000	88072	Hartford Life Ins Co	0.000%	0	0.08%	\$12,484,935
0.0000		Health Care Serv Corp A Mut Legal Re	0.000%	0	0.38%	\$60,534,693
0.2284		Health First Hlth Plans Inc	0.169%	2	0.74%	\$116,734,137
0.0000	66141	Health Net Life Ins Co	0.000%	0	0.00%	\$64,007
0.7322		Health Options Inc	1.692%	20	2.31%	\$364,131,810
0.0000		Horace Mann Life Ins Co	0.000%	0	0.00%	\$63,085
0.0000	93777	Household Life Ins Co	0.000%	0	0.00%	\$1,183
0.0000	42374	Houston Cas Co	0.000%	0	0.00%	\$546,851
0.0000	10126	Humana AdvantageCare Plan	0.254%	3	0.00%	\$0
2.5133		Humana Hith Ins Co Of FL Inc	2.200%	26	0.88%	\$137,908,777
73.9968	73288	Humana Ins Co	0.931%	11	0.01%	\$1,981,739
0.6873	95270	Humana Medical Plan Inc	2.792%	33	4.06%	\$640,055,296
1.4997	70580	Humanadental Ins Co	0.169%	2	0.11%	\$17,778,833
0.0000	26581	Independence Amer Ins Co	0.000%	0	0.01%	\$2,045,677
0.0000	19429	Insurance Co Of The State Of PA	0.000%	0	0.00%	(\$32,778)
0.0000	85189	Investors Consolidated Ins Co	0.000%	0	0.00%	\$209
0.0000		Jefferson Pilot Financial Ins Co	0.085%	1	0.00%	\$0
2.2070		John Alden Life Ins Co	0.085%	1	0.04%	\$6,040,512
0.0000	65838	John Hancock Life Ins Co (USA)	0.000%	0	0.08%	\$12,428,927
0.0000	65110	Kanawha Ins Co	0.000%	0	0.01%	\$1,804,853
0.0000	65129	Kansas City Life Ins Co	0.000%	0	0.01%	\$970,563
0.0000	65242	Lafayette Life Ins Co	0.000%	0	0.00%	\$13,920
0.0000	65315	Liberty Life Assur Co Of Boston	0.000%	0	0.10%	\$15,313,522
0.0000	61492	Liberty Life Ins Co	0.000%	0	0.01%	\$1,284,143
0.0000	65331	Liberty Natl Life Ins Co	0.000%	0	0.00%	\$157,973
0.2348		Life Ins Co Of N Amer	0.085%	1	0.36%	\$56,778,653
0.0000	65676	Lincoln Natl Life Ins Co	0.000%	0	0.69%	\$107,889,084
0.0000		London Life Reins Co	0.000%	0	0.00%	\$557,806
0.0000	65722	Loyal Amer Life Ins Co	0.000%	0	0.00%	\$9,979
0.0000		Madison Natl Life Ins Co Inc	0.000%	0	0.01%	\$1,940,536
0.0000		Magna Ins Co	0.000%	0	0.00%	\$177
0.0000	65870	Manhattan Life Ins Co	0.000%	0	0.00%	\$225
0.0000	38970	Markel Ins Co	0.000%	0	0.00%	\$37,913

Policy Type: Group Accident and Health

Premiums Year: 2009 Total Premiums for Index: \$3,518,207,180

States selected for Index: FL Complaint Set used: Confirmed Complaints

Complaint Index	Cocode	Company Name	Complaint Share	Complaints	Market Share	Premiums
0.0000		MedAmerica Ins Co of FL	0.000%	0	0.00%	\$73,959
0.0000		Medica HIth Plans of FL Inc	0.000%	0	0.02%	\$2,303,117
0.0000		Medical Savings Ins Co	0.169%	2	0.00%	\$0
4.1421		Mega Life & Hlth Ins Co The	1.015%	12	0.25%	\$38,621,701
0.0000		Members Life Ins Co	0.000%	0	0.00%	\$143
0.0000		Metlife Ins Co of CT	0.000%	0	0.00%	\$152,818
0.4649		Metropolitan Life Ins Co	0.761%	9	1.64%	\$258,077,192
0.0000		Metropolitan Prop & Cas Ins Co	0.085%	1	0.00%	\$230,077,132 \$0
1.5162		Mid West Natl Life Ins Co Of TN	0.254%	3	0.17%	\$26,376,924
0.0000		Midland Natl Life Ins Co	0.000%	0	0.00%	\$10,164
0.0000		Minnesota Life Ins Co	0.000%	0	0.00%	\$3,715,143
0.0000		Molina Hlthcare Ins Co	0.000%	0	0.02%	\$3,713,143 \$202
0.0000		Monumental Life Ins Co	0.000%	0	0.00%	\$29,595,894
0.0000		Mony Life Ins Co	0.000%	0	0.19%	\$95,596
0.0000		Mutual Of Amer Life Ins Co	0.000%	0	0.00%	\$106,281
0.0000		Mutual Of Omaha Ins Co	0.000%	0	0.00%	\$4,077,656
0.0000		National Benefit Life Ins Co	0.000%	0	0.03%	\$43,539
0.0000		National Cas Co	0.000%	0	0.00%	\$69,099
0.0000		National Found Life Ins Co	0.000%	0	0.00%	\$37,149
0.0000		National Guardian Life Ins Co	0.000%	0	0.00%	
0.0000		National Hith Ins Co	0.000%	0	0.03%	\$5,285,559 \$418,416
		National Union Fire Ins Co Of Pitts	0.000%	3	0.00%	
0.6039 0.0000		National Office Fire Ins Co Of Pitts Nationwide Life & Ann Ins Co	0.234%	0	0.42%	\$66,228,053 \$64
		Nationwide Life & Alli Ilis Co		0		\$4,337,548
0.0000 1.0811			0.000% 2.961%	35	0.03% 2.74%	
0.0000		Neighborhood Hlth Partnership Inc New England Life Ins Co	0.000%		0.00%	\$431,571,309 \$158,766
1.5596		New York Life Ins Co	0.000%	0 2	0.00%	\$17,095,285
0.0000		North Amer Co Life & Hlth Ins	0.109%	0	0.11%	\$17,093,283
0.0000		Northwestern Mut Life Ins Co	0.000%	0	0.06%	\$9,479,581
0.0000		Old Republic Life Ins Co	0.000%	0	0.00%	\$446,295
0.0000		OneBeacon Amer Ins Co	0.000%	0	0.00%	\$3,576,399
0.0000		Optimum Hlthcare Inc	0.085%	1	0.02%	33,370,399 \$0
0.0000		Oxford Life Ins Co	0.000%	0	0.00%	\$34,925
0.0000		Pacificare Life & Hlth Ins Co	0.000%	0	0.00%	\$34,923 \$1,617,444
4.7511		Pan Amer Life Ins Co	0.169%	2	0.01%	\$5,611,864
0.0000		Paul Revere Life Ins Co	0.000%	0	0.04%	\$901,335
0.0000		Perico Life Ins Co	0.000%	0	0.01%	\$865,234
0.0000		Philadelphia Amer Life Ins Co	0.000%	0	0.01%	\$992,545
0.0000		Phoenix Life Ins Co	0.000%			\$5,880
0.0000		Physicians Mut Ins Co	0.000%	0	0.00%	\$48,285
21.0657		Preferred Medical Plan Inc	0.338%	4	0.02%	\$2,531,340
0.0000		Presidential Life Ins Co	0.000%	0	0.00%	\$102,150
0.0000		Primerica Life Ins Co	0.000%	0	0.00%	\$18,037
0.7858		Principal Life Ins Co	0.338%	4	0.00%	\$67,858,307
0.0000		Protective Life Ins Co	0.000%	0	0.43%	\$557,755
0.0000		Provident Amer Life & Hlth Ins Co	0.000%	0	0.00%	\$124,121
0.0000		Provident Life & Accident Ins Co	0.000%	0	0.00%	\$1,054,450
0.0000		Provident Life & Accident his Co	0.000%	0	0.01%	\$1,034,430 \$14,415
0.0000		Prudential Ins Co Of Amer	0.000%	0	0.00%	\$52,585,946
0.0000		Public HIth Trust of Dade Cnty	0.000%	0	0.33%	\$57,452,731
0.0000		QBE Ins Corp	0.000%	0	0.37%	\$57,452,731
0.0000		Quality HIth Plans	0.000%	1	0.00%	
0.0000	11519	Quality filli Pidiis	0.085%	1	0.00%	\$0

Policy Type: Group Accident and Health

Premiums Year: 2009 Total Premiums for Index: \$3,518,207,180

States selected for Index: FL Complaint Set used: Confirmed Complaints

Complaint Index	Cocode	Company Name	Complaint Share	Complaints	Market Share	Premiums
0.0000	70211	Reassure Amer Life Ins Co	0.000%	0	0.00%	\$12,464
0.0000	68381	Reliance Standard Life Ins Co	0.000%	0	0.23%	\$36,740,980
0.0000	67105	Reliastar Life Ins Co	0.000%	0	0.22%	\$34,549,844
0.0000		Reliastar Life Ins Co Of NY	0.000%	0	0.01%	\$1,067,631
0.0000	68462	Reserve Natl Ins Co	0.000%	0	0.00%	\$75,138
0.0000	65005	RiverSource Life Ins Co	0.000%	0	0.00%	\$670,444
0.0000	60183	S USA Life Ins Co Inc	0.000%	0	0.00%	\$10,802
0.0000	52009	SAFEGUARD HLTH PLANS INC	0.254%	3	0.00%	\$0
4.5611	79014	Safehealth Life Ins Co	0.085%	1	0.02%	\$2,922,796
0.0000		Sagicor Life Ins Co	0.000%	0	0.00%	\$1,753
0.0000		Sears Life Ins Co	0.000%	0	0.01%	\$1,517,826
0.0000		Securian Life Ins Co	0.000%	0	0.00%	\$166,212
0.0000		Security Life Ins Co Of Amer	0.000%	0	0.00%	\$476,187
0.0000	68772	Security Mut Life Ins Co Of NY	0.000%	0	0.00%	\$160,404
0.0000		Senior HIth Ins Co of PA	0.000%	0	0.00%	\$338,667
0.0000		Sentry Ins A Mut Co	0.000%	0	0.00%	\$131,176
0.0000		Sentry Life Ins Co	0.000%	0	0.00%	\$277,276
0.0000		Shelter Life Ins Co	0.000%	0	0.00%	\$43,108
0.0000		Standard Ins Co	0.000%	0	0.38%	\$59,121,092
210.2006		Standard Life & Accident Ins Co	0.085%	1	0.00%	\$63,421
0.0000		Standard Life & Cas Ins Co	0.000%	0	0.00%	\$29,146
2.1187		Standard Security Life Ins Co Of NY	0.085%	1	0.04%	\$6,292,052
0.0000		Starmount Life Ins Co	0.000%	0	0.00%	\$6,308
0.0000		Starnet Ins Co	0.000%	0	0.01%	\$1,632,114
0.0000		Starr Ind & Liab Co	0.000%	0	0.00%	\$368,859
0.0000		State Farm Mut Auto Ins Co	0.000%	0	0.11%	\$17,195,729
0.0000		Steadfast Ins Co	0.000%	0	0.00%	\$41,623
0.0000		Stonebridge Cas Ins Co	0.000%	0	0.00%	\$218
0.0000		Stonebridge Life Ins Co	0.000%	0	0.11%	\$16,968,603
0.0000		Sun Life & Hlth Ins Co	0.000%	0	0.10%	\$16,302,392
0.0000		Symetra Life Ins Co	0.000%	0	0.29%	\$44,932,426
1.6119		Time Ins Co	0.677%	8	0.42%	\$66,163,648
9.7622		Total Hith Choice Inc	0.338%	4	0.04%	\$5,462,373
0.0000		Transamerica Financial Life Ins Co	0.000%	0	0.01%	\$1,608,855
0.0000		Transamerica Life Ins Co	0.000%	0	0.10%	\$16,322,547
13.0398		Trustmark Ins Co	0.085%	1	0.01%	\$1,022,343
26.2434		Trustmark Life Ins Co	0.085%	1	0.00%	\$507,980
19.9687		US Br Great West Life Assur Co	0.169%	2	0.01%	\$1,335,203
		US Br SunLife Assur Co Of Canada	0.000%	0	0.29%	\$46,263,924
0.0000		US Business of Canada Life Assur Co	0.000%	0	0.01%	\$864,491
0.0000		US Specialty Ins Co	0.000%	0	0.02%	\$2,985,224
0.0000		USAA Life Ins Co	0.000%	0	0.00%	\$12,376
0.0000		Unicare Life & HIth Ins Co	0.000%	0	0.25%	\$38,690,082
0.0000		Unimerica Ins Co	0.000%	0	0.03%	\$4,523,947
0.0000		Union Fidelity Life Ins Co	0.000%	0	0.00%	\$583,011
0.0000	69/44	Union Labor Life Ins Co	0.000%	0	0.00%	\$231,378

Policy Type: Individual Accident and Health

Premiums Year: 2009 Total Premiums for Index: \$3,518,207,180

States selected for Index: FL Complaint Set used: Confirmed Complaints

Complaint Index	Cocode	Company Name	Complaint Share	Complaints	Market Share	Premiums
0.0000		21st Century Centennial Ins Co	0.000%	0	0.000%	\$544
0.0000		21st Century Premier Ins Co	0.000%	0	0.000%	\$3,417
0.0000		AAA Life Ins Co	0.000%	0	0.000%	\$19,187
2.2993		AF&L Ins Co	0.000%	6	0.001%	\$7,519,013
0.0676		AMERIGROUP FL INC	0.491%	2	2.422%	\$85,227,215
				0		
0.0000		AXA Equitable Life Ins Co	0.000%		0.217%	\$7,619,112
7.0399		Ability Ins Co	0.246%	3	0.035% 0.000%	\$1,227,896
0.0000		Acacia Life Ins Co	0.000%	0		\$370
0.0000		Admiral Life Ins Co of Amer	0.000%	0	0.001%	\$28,294
0.0000		Advanta Life Ins Co	0.000%	0	0.000%	\$1,354
0.0000		Aetna Hlth & Life Ins Co	0.164%	2	0.000%	\$0
0.0708		Aetna Hith Inc FL Corp	0.246%	<u>3</u>	3.472%	
0.0000		Aetna Hith Ins Co	0.737%		0.000%	\$0
1.7894		Aetna Life Ins Co	0.901%	11	0.503%	\$17,712,963
0.0000		Alfa Life Ins Corp	0.000%	0	0.000%	\$33
0.0000		Allianz Life Ins Co Of N Amer	0.000%	0	0.332%	\$11,692,716
0.0000		Allianz Life Ins Co Of NY	0.000%	0	0.002%	\$71,741
0.0000		Allstate Ins Co	0.082%	1	0.000%	\$0
27.7112		Allstate Life Ins Co	0.082%	1	0.003%	\$103,980
0.0000		Allstate Life Ins Co Of NY	0.000%	0	0.002%	\$66,918
0.0000		American Alt Ins Corp	0.000%	0	0.054%	\$1,887,338
0.0000		American Bankers Ins Co Of FL	0.000%	0	0.006%	\$196,135
0.0000		American Bankers Life Assur Co Of FL	0.000%	0	0.003%	\$105,292
0.0000		American Cas Co Of Reading PA	0.000%	0	0.000%	\$347
0.0000		American Comm Mut Ins Co	0.000%	0	0.004%	\$154,944
0.0000		American Continental Ins Co	0.000%	0	0.002%	\$60,458
0.0000		American Family Home Ins Co	0.082%	1	0.000%	\$0
0.1740		American Family Life Assur Co of Col	1.392%	17	8.000%	\$281,465,133
0.8101		American Fidelity Assur Co	0.082%	1	0.101%	\$3,556,790
0.0000		American Gen Assur Co	0.082%	1	0.000%	\$0
2.0514		American Gen Life & Acc Ins Co	0.410%	5	0.200%	\$7,023,217
2.4536		American Gen Life Ins Co	0.164%	2	0.067%	\$2,348,769
13.4650		American Gen Life Ins Co of DE	0.410%	5	0.030%	\$1,069,968
0.4226		American Heritage Life Ins Co	0.655%	8	1.550%	\$54,546,243
1201.5900		American Hlth & Life Ins Co	0.164%	2	0.000%	\$4,796
0.0000		American Home Assur Co	0.000%	0	0.001%	\$36,960
0.0000		American Home Life Ins Co	0.000%	0	0.000%	\$105
0.9021		American Income Life Ins Co	0.082%	1		\$3,194,123
0.0000		American Intl Life Assur Co of NY	0.000%	0	0.002%	\$79,346
0.0000		American Medical & Life Ins Co	0.737%	9	0.000%	\$0
4559.2000		American Medical Security Life Ins C	0.082%	1	0.000%	\$632
0.0000	67989	American Memorial Life Ins Co	0.000%	0	0.000%	\$256
9.9252	60739	American Natl Ins Co	0.082%	1	0.008%	\$290,314
6.2607	71773	American Natl Life Ins Co Of TX	0.164%	2	0.026%	\$920,473
0.4184		American Pioneer Life Ins Co	0.491%	6	1.175%	\$41,325,209
0.0000		American Progressive L&H Ins Of NY	0.000%	0	0.032%	\$1,133,936
8.3799	60801	American Public Life Ins Co	0.082%	1	0.010%	\$343,847
0.0000	67679	American Republic Corp Ins Co	0.000%	0	0.001%	\$31,316
1.8941	60836	American Republic Ins Co	0.082%	1	0.043%	\$1,521,299
0.0000	42978	American Security Ins Co	0.082%	1	0.000%	\$0
0.0000		American States Ins Co	0.000%	0	0.002%	\$57,122

Policy Type: Individual Accident and Health

Premiums Year: 2009 Total Premiums for Index: \$3,518,207,180

States selected for Index: FL Complaint Set used: Confirmed Complaints

Complaint Index	Cocode	Company Name	Complaint Share	Complaints	Market Share	Premiums
0.0000	60895	American United Life Ins Co	0.000%	0	0.005%	\$158,731
0.0000		Americas HIth Choice Med Plan Inc	0.082%	1	0.000%	\$0
0.0000		Americo Fin Life & Ann Ins Co	0.082%	1	0.000%	\$0
0.0000		Ameritas Life Ins Corp	0.000%	0	0.001%	\$20,474
0.0000		Amex Assur Co	0.000%	0	0.000%	\$2,188
0.0000	61069	Anthem Life Ins Co	0.000%	0	0.000%	\$126
0.0000	24678	Arrowood Ind Co	0.000%	0	0.000%	\$329
0.0000	11558	AssuranceAmerica Ins Co	0.000%	0	0.010%	\$335,775
2.3440	71439	Assurity Life Ins Co	0.164%	2	0.070%	\$2,458,585
0.0000	61093	Atlanta Life Ins Co	0.000%	0	0.000%	\$15,868
0.0000	84522	Auto Club Life Ins Co	0.000%	0	0.000%	\$13,084
0.0000	61190	Auto Owners Life Ins Co	0.000%	0	0.017%	\$603,589
4.7632	95263	AvMed Inc	0.164%	2	0.034%	\$1,209,872
1.0363	12316	Avalon Hithcare Inc	0.410%	5	0.395%	\$13,902,847
0.0000	61689	Aviva Life & Ann Co	0.000%	0	0.018%	\$625,256
0.0000	63932	Aviva Life & Ann Co of NY	0.000%	0	0.000%	\$8,170
0.0000	82516	Avmed Heatlh Ins Co	0.082%	1	0.000%	\$0
1.1419	98167	BCBS Of FL	29.402%	359	25.749%	\$905,907,427
42.5270	68160	Balboa Life Ins Co	0.082%	1	0.002%	\$67,755
0.0000	61212	Baltimore Life Ins Co	0.000%	0	0.002%	\$67,059
0.0000	61239	Bankers Fidelity Life Ins Co	0.000%	0	0.031%	\$1,083,913
0.0000	33162	Bankers Ins Co	0.000%	0	0.001%	\$27,506
1.5118	61263	Bankers Life & Cas Co	4.750%	58	3.142%	\$110,541,812
0.0000	81043	Bankers Life Ins Co	0.000%	0	0.008%	\$284,174
0.0000	94250	Banner Life Ins Co	0.000%	0	0.000%	\$1,437
0.0000		Beneficial Life Ins Co	0.000%	0	0.000%	\$13
0.1687	71714	Berkshire Life Ins Co of Amer	0.082%	1	0.485%	\$17,077,141
0.0000		Boston Mut Life Ins Co	0.000%	0	0.008%	\$296,307
0.0000		Brokers Natl Life Assur Co	0.000%	0	0.003%	\$90,388
0.0000		CICA Life Ins Co of Amer	0.000%	0	0.001%	\$32,304
0.0000	95112	Capital Hlth Plan Inc	0.082%	1	0.000%	\$0
0.0000		CarePlus HIth Plans Inc	0.328%	4	0.000%	\$0
1.3693		Celtic Ins Co	0.328%	4	0.239%	\$8,417,056
0.0000		Central Reserve Life Ins Co	0.000%	0	0.001%	\$40,771
0.0000		Central Security Life Ins Co	0.000%	0	0.000%	\$2,538
0.0000		Central States H & L Co Of Omaha	0.000%	0	0.118%	\$4,135,009
664.9930		Central States Ind Co Of Omaha	0.082%	1	0.000%	\$4,333
		Central United Life Ins Co	0.164%	2		
0.0000		Centre Life Ins Co	0.000%	0	0.029%	\$1,034,606
0.0000		Chesapeake Life Ins Co	0.000%	0	0.001%	\$21,726
0.0000		Christian Fidelity Life Ins Co	0.000%	0	0.004%	\$128,230
0.0000		Cigna Dental Hith of FL Inc	0.164%	2	0.000%	\$0
0.0000		Cigna Hlth & Life Ins Co	0.164%	2	0.000%	\$0
0.0000		Cigna Hithcare of FL Inc	0.164%	2	0.000%	\$0
0.0000		Cincinnati Ins Co	0.000%	0	0.000%	(\$1,117)
0.0000		Cincinnati Life Ins Co	0.000%	0	0.005%	\$176,704
0.0000		Citizens Natl Life Ins Co	0.000%	0	0.000%	\$10,203
0.0000		Citizens Security Life Ins Co	0.000%	0	0.000%	\$3,154
14.2754		Citrus HIth Care Inc	0.410%	5	0.029%	\$1,009,227
0.4983		Colonial Life & Accident Ins Co	0.983%	12	1.972%	\$69,393,328
0.0000	62065	Colonial Penn Life Ins Co	0.000%	0	0.029%	\$1,020,153

Policy Type: Individual Accident and Health

Premiums Year: 2009 Total Premiums for Index: \$3,518,207,180

States selected for Index: FL Complaint Set used: Confirmed Complaints

Complaint Index		. ,	Complaint Share	Complaints	Market Share	Premiums
0.0000	84786	Colorado Bankers Life Ins Co	0.000%	0	0.003%	\$103,818
0.0000	76023	Columbian Life Ins Co	0.000%	0	0.000%	\$1,156
0.0000		Columbian Mut Life Ins Co	0.000%	0	0.000%	\$2,947
0.0000		Columbus Life Ins Co	0.000%	0	0.001%	\$34,778
1.1121		Combined Ins Co Of Amer	0.491%	6	0.442%	\$15,546,129
0.0000		Combined Life Ins Co Of NY	0.000%	0	0.018%	\$647,554
0.0000		Commercial Travelers Mut Ins Co	0.000%	0	0.001%	\$39,980
0.0000		Commonwealth Ann & Life Ins Co	0.000%	0	0.021%	\$721,556
0.0000		Compbenefits Co	0.082%	1	0.000%	\$0
1.4372		Connecticut Gen Life Ins Co	0.819%	10	0.570%	\$20,049,523
1.1250		Conseco HIth Ins Co	0.573%	7	0.510%	\$17,928,854
37.4086		Conseco Ins Co	0.328%	4	0.009%	\$308,102
0.0000		Conseco Life Ins Co	0.000%	0	0.030%	\$1,052,775
1.3235		Constitution Life Ins Co	0.246%	3	0.186%	\$6,531,249
0.0000		Continental Amer Ins Co	0.000%	0	0.004%	\$153,106
0.0000		Continental Assur Co	0.000%	0	0.004%	\$136,846
1.0162		Continental Cas Co	0.819%	10	0.806%	\$28,356,202
0.9270		Continental Gen Ins Co	0.410%	5	0.442%	\$15,541,759
0.1831		Continental Life Ins Co Brentwood	0.082%	1	0.447%	\$15,735,978
0.0000		Country Life Ins Co	0.000%	0	0.026%	\$915,326
4.1514		Coventry HIth & Life Ins Co	0.164%	2	0.039%	\$1,388,177
1.3575		Cuna Mut Ins Society	0.164%	2	0.121%	\$4,245,329
0.0000		Dallas Gen Life Ins Co	0.000%	0	0.000%	\$5,666
0.0000		Delos Ins Co	0.000%	0	0.010%	\$339,911
0.0000		Delta Dental Ins Co	0.082%	1	0.000%	\$0
0.0000		EMC Natl Life Co	0.000%	0	0.024%	\$854,999
0.0000		Equitable Life & Cas Ins Co	0.000%	0	0.007%	\$245,790
0.0000		Erie Family Life Ins Co	0.000%	0	0.000%	\$51
0.0000		Family Heritage Life Ins Co Of Amer	0.000%	0	0.047%	\$1,656,596
0.0000		Farm Bureau Life Ins Co	0.000%	0	0.000%	\$17,484
0.0000		Farmers New World Life Ins Co	0.000%	0	0.000%	\$2,754
0.0000		Federal Ins Co	0.000%	0	0.001%	\$49,591
0.0000		Federal Life Ins Co	0.000%	0	0.001%	\$29,501
0.0000		Federated Life Ins Co	0.000%	0	0.032%	\$1,118,728
0.0000		Fidelity Life Assn A Legal Reserve L	0.000%	0	0.000%	\$265
0.0000		Fidelity Security Life Ins Co	0.000%	0	0.004%	\$129,712
0.0000		First Allmerica Fin Life Ins Co	0.000%	0	0.001%	\$26,816
0.0000		First Great W Life & Ann Ins Co	0.000%	0		\$230
0.0000		First Investors Life Ins Co First Sunamerica Life Ins Co	0.000%	0	0.000%	\$1,098
0.0000		First Sunamerica Life ins Co	0.000% 0.000%	0	0.001% 0.074%	\$18,156 \$2,589,633
0.0000		i		6	0.074%	
0.0000		Florida Combined Life Ins Co Inc Florida HIth Care Plan Inc	0.491% 0.082%	1	0.000%	\$0 \$0
0.0000		Fort Dearborn Life Ins Co	0.082%	1		\$0 \$0
0.0000		Freedom Hith Inc	0.082%	12	0.000% 0.000%	\$0 \$0
23.4016		Freedom Hith Inc	0.983%	3	0.000%	\$0 \$369,387
0.0000		General Amer Life Ins Co	0.246%	0	0.010%	\$369,387
0.0000		Genesis Ins Co	0.000%	0	0.022%	\$259,817
0.6942		Genworth Life & Ann Ins Co	0.000%	1	0.007%	\$4,151,006
0.8942		Genworth Life Ins Co	0.573%	7	2.821%	\$99,232,158
0.2033		Genworth Life Ins Co Genworth Life Ins Co of NY	0.000%	0		\$4,947,420
0.0000	72990	Denworth the his Co Of NT	0.000%	U	0.141%	,42U,42U

Policy Type: Individual Accident and Health

Premiums Year: 2009 Total Premiums for Index: \$3,518,207,180

States selected for Index: FL Complaint Set used: Confirmed Complaints

Complaint Index	Cocode	Company Name	Complaint Share	Complaints	Market Share	Premiums
0.0000	70939	Gerber Life Ins Co	0.000%	0	0.024%	\$835,596
1.2092	91472	Globe Life & Accident Ins Co	0.082%	1	0.068%	\$2,382,960
16.7335	62286	Golden Rule Ins Co	2.948%	36	0.176%	\$6,199,006
0.0000	22063	Government Employees Ins Co	0.000%	0	0.000%	\$3,923
0.0000	71218	Grange Life Ins Co	0.000%	0	0.000%	\$114
1.7070	63312	Great Amer Life Ins Co	0.164%	2	0.096%	\$3,376,058
0.0000	90212	Great Southern Life Ins Co	0.000%	0	0.000%	\$2,454
0.0000	68322	Great W Life & Ann Ins Co	0.000%	0	0.002%	\$67,311
3.8448	64211	Guarantee Trust Life Ins Co	0.491%	6	0.128%	\$4,496,608
0.0000	64238	Guaranty Income Life Ins Co	0.000%	0	0.005%	\$167,010
0.2090	64246	Guardian Life Ins Co Of Amer	0.082%	1	0.392%	\$13,788,924
0.0000	92711	HCC Life Ins Co	0.000%	0	0.249%	\$8,764,802
0.0000	64327	Harleysville Life Ins Co	0.000%	0	0.000%	\$143
0.0000		Hartford Accident & Ind Co	0.082%	1	0.000%	\$0
3409.9600	70815	Hartford Life & Accident Ins Co	0.655%	8	0.000%	\$6,760
0.0000	71153	Hartford Life & Ann Ins Co	0.000%	0	0.001%	\$44,877
170.8923	88072	Hartford Life Ins Co	0.082%	1	0.000%	\$16,861
0.0000	70670	Health Care Serv Corp A Mut Legal Re	0.000%	0	0.061%	\$2,130,323
0.0000	66141	Health Net Life Ins Co	0.082%	1	0.000%	\$0
0.5706	95089	Health Options Inc	0.573%	7	1.005%	\$35,351,060
0.0000	52631	Healthease of FL Inc	0.000%	0	0.387%	\$13,614,637
0.0000	64513	Horace Mann Life Ins Co	0.000%	0	0.004%	\$154,816
0.0000	10126	Humana AdvantageCare Plan	1.065%	13	0.000%	\$0
0.6616	69671	Humana Hith Ins Co Of FL Inc	2.785%	34	4.209%	\$148,076,760
28.6770	73288	Humana Ins Co	0.655%	8	0.023%	\$803,825
0.0000		Humana Ins Co	0.082%	1	0.000%	\$0
31.7003		Humana Medical Plan Inc	1.392%	17	0.044%	\$1,545,223
0.8141		Humanadental Ins Co	0.082%	1	0.101%	\$3,539,475
0.0000		IA Amer Life Ins Co	0.000%	0	0.000%	\$3,874
0.0000		ING USA Ann & LIfe Ins Co	0.000%	0	0.000%	\$2,119
0.0000		Idealife Ins Co	0.000%	0	0.040%	\$1,394,974
0.0000		Illinois Mut Life Ins Co	0.000%	0	0.154%	\$5,405,328
0.0000		Ing Life Ins & Ann Co	0.000%	0	0.001%	\$41,723
0.0000		Insurance Co of N Amer	0.082%	1	0.000%	\$0
0.0000		Intramerica Life Ins Co	0.000%	0	0.000%	\$617
0.0000		Investors Consolidated Ins Co	0.000%	0	0.000%	\$444
2448.1000		Investors Heritage Life Ins Co	0.082%	1	0.000%	\$1,177
		Investors Life Ins Co N Amer	0.000%	0	0.000%	
0.0000		Jackson Natl Life Ins Co	0.000%	0	0.037%	\$1,305,348
0.0000		Jefferson Natl Life Ins Co	0.000%	0	0.003%	\$108,825
5.6156		John Alden Life Ins Co	0.246%	3	0.044%	\$1,539,322
4.1498		John Hancock Life & Hlth Ins Co	0.164%	2	0.039%	\$1,388,713
0.0000		John Hancock Life Ins Co	0.328%	4	0.000%	\$0
0.0000		John Hancock Life Ins Co (USA)	0.000%	0	2.626%	\$92,394,368
0.3571		Kanawha Ins Co	0.164%	2	0.459%	\$16,138,320
0.0000		Kansas City Life Ins Co	0.000%	0	0.000%	\$14,170
0.0000		Lafayette Life Ins Co	0.000%	0	0.001%	\$40,424
656.5581		Liberty Life Assur Co Of Boston	0.246%	3	0.000%	\$13,166
0.0000		Liberty Life Ins Co	0.000%	0	0.006%	\$209,567
1448.3100		Liberty Mut Ins Co	0.164%	2	0.000%	\$3,979
0.2008	65331	Liberty Natl Life Ins Co	0.082%	1	0.408%	\$14,348,561

Policy Type: Individual Accident and Health

Premiums Year: 2009 Total Premiums for Index: \$3,518,207,180

States selected for Index: FL Complaint Set used: Confirmed Complaints

Complaint Index	Cocode	Company Name	Complaint Share	Complaints	Market Share	Premiums
0.0000	65412	Life Ins Co Of AL	0.000%	0	0.011%	\$398,603
0.0000	78140	Life Ins Co Of Boston & NY	0.000%	0	0.000%	\$51
191.9440	65498	Life Ins Co Of N Amer	0.655%	8	0.003%	\$120,094
0.0000	65528	Life Ins Co Of The Southwest	0.000%	0	0.000%	\$368
0.0000	64130	Life Investors Ins Co Of Amer	0.082%	1	0.000%	\$0
0.0000	97691	Life Of The South Ins Co	0.000%	0	0.000%	\$4,090
0.0000	77720	LifeSecure Ins Co	0.000%	0	0.007%	\$232,033
0.3691	65595	Lincoln Benefit Life Co	0.082%	1	0.222%	\$7,807,743
0.0000	65927	Lincoln Heritage Life Ins Co	0.000%	0	0.221%	\$7,783,181
0.0000	62057	Lincoln Life & Ann Co of NY	0.000%	0	0.000%	\$7,577
3.6476	65676	Lincoln Natl Life Ins Co	0.573%	7	0.157%	\$5,529,666
1.5066	65722	Loyal Amer Life Ins Co	0.082%	1	0.054%	\$1,912,557
0.0000	22977	Lumbermens Mut Cas Co	0.000%	0	0.000%	\$2,785
0.0000	66427	MTL Ins Co	0.000%	0	0.001%	\$46,461
0.0000	65781	Madison Natl Life Ins Co Inc	0.000%	0	0.000%	\$1,809
0.0000	67083	Manhattan Natl Life Ins Co	0.000%	0	0.006%	\$194,249
0.0000	38970	Markel Ins Co	0.000%	0	0.063%	\$2,230,867
0.0000	71072	Marquette Natl Life Ins Co	0.000%	0	0.000%	\$7,779
0.1271	65935	Massachusetts Mut Life Ins Co	0.082%	1	0.645%	\$22,678,753
0.0000	12967	MedAmerica Ins Co of FL	0.000%	0	0.067%	\$2,348,974
0.0000	69515	Medamerica Ins Co	0.082%	1	0.000%	\$0
1.5911	12756	Medica HIth Plans of FL Inc	0.082%	1	0.051%	\$1,810,989
0.1146	31119	Medico Ins Co	0.082%	1	0.715%	\$25,149,925
39.1355	97055	Mega Life & HIth Ins Co The	0.983%	12	0.025%	\$883,520
10.5319	65951	Merit Life Ins Co	0.082%	1	0.008%	\$273,589
0.1222	87726	Metlife Ins Co of CT	0.082%	1	0.670%	\$23,580,821
0.7380	65978	Metropolitan Life Ins Co	1.310%	16	1.776%	\$62,472,091
210.5579	66087	Mid West Natl Life Ins Co Of TN	0.246%	3	0.001%	\$41,054
0.0000	66044	Midland Natl Life Ins Co	0.000%	0	0.000%	\$1,680
0.0000	66109	Midwestern United Life Ins Co	0.000%	0	0.000%	\$3,357
0.0000	66168	Minnesota Life Ins Co	0.000%	0	0.072%	\$2,540,743
0.0000		Monarch Life Ins Co	0.000%	0	0.054%	\$1,894,593
0.0000		Monitor Life Ins Co Of NY	0.000%	0	0.000%	\$311
0.0000		Monumental Life Ins Co	0.000%	0	0.273%	\$9,591,012
0.0000		Mony Life Ins Co	0.000%	0	0.084%	\$2,946,219
0.8222		Mutual Of Omaha Ins Co	0.901%	11	1.096%	\$38,551,618
0.0000		Mutual Savings Life Ins Co	0.000%	0	0.001%	\$41,487
0.0000	61409	National Benefit Life Ins Co	0.000%	0	0.001%	
0.0000		National Cas Co	0.000%	0	0.000%	\$6,407
0.0000		National Found Life Ins Co	0.000%	0	0.011%	\$379,835
0.0000		National Guardian Life Ins Co	0.000%	0	0.001%	\$33,620
0.0000		National HIth Ins Co	0.000%	0	0.005%	\$161,082
0.0000		National Liab & Fire Ins Co	0.082%	1	0.000%	\$0
0.0000		National Life Ins Co	0.000%	0	0.000%	\$3,804
0.0000		National Life Ins Co	0.000%	0	0.066%	\$2,307,880
0.0000		National Masonic Provident Assoc	0.000%	0	0.000%	\$1,949
1.7415		National States Ins Co	0.901%	11	0.517%	\$18,200,088
0.0000		National Teachers Assoc Life Ins Co	0.000%	0	0.034%	\$1,194,692
18.7309		National Union Fire Ins Co Of Pitts	0.983%	12	0.052%	\$1,845,984
0.0000		National Western Life Ins Co	0.000%	0	0.000%	\$3,641
0.0000	92657	Nationwide Life & Ann Ins Co	0.000%	0	0.000%	\$752

Policy Type: Individual Accident and Health

Premiums Year: 2009 Total Premiums for Index: \$3,518,207,180

States selected for Index: FL Complaint Set used: Confirmed Complaints

Complaint Index	Cocode	Company Name	Complaint Share	Complaints	Market Share	Premiums
0.9148		Nationwide Life Ins Co	0.082%	1	0.090%	\$3,149,956
0.0000		Nationwide Mut Ins Co	0.082%	1	0.000%	\$0,143,530
0.0000		Neighborhood Hlth Partnership Inc	0.164%	2	0.000%	\$0
0.0000		New England Life Ins Co	0.000%	0	0.006%	\$226,659
0.0000		New Era Life Ins Co	0.000%	0	0.097%	\$3,402,463
0.0000		New York Life Ins Co	0.000%	0	0.336%	\$11,810,186
0.0000		North Amer Co Life & Hlth Ins	0.000%	0	0.000%	\$3,731
0.0000		North Amer Ins Co	0.000%	0	0.000%	\$15,620
0.0000		North Carolina Mut Life Ins Co	0.000%	0	0.000%	\$298
0.2720		Northwestern Long Term Care Ins Co	0.082%	1	0.301%	\$10,592,973
0.0584		Northwestern Mut Life Ins Co	0.082%	1	1.402%	\$49,317,175
0.0000		Northwestern Natl Ins Co Seg Accnt	0.000%	0	0.001%	\$28,548
0.0000		OM Fin Life Ins Co	0.164%	2	0.000%	\$28,548
0.0000		Occidental Life Ins Co Of NC	0.000%	0	0.002%	\$75,317
0.0000		Ohio Natl Life Assur Corp	0.000%	0	0.002%	\$930,363
0.0000		Ohio Natl Life Assur Corp	0.000%	0	0.020%	\$745,611
0.0000		Ohio State Life Ins Co	0.000%	0	0.000%	\$2,780
0.0000		Old Amer Ins Co	0.000%	0	0.000%	\$310,869
0.0000		Old Republic Ins Co	0.000%	0	0.050%	\$1,768,755
0.0000		Optimum Hithcare Inc	0.082%	1	0.000%	\$1,768,733
0.0000		Oxford Life Ins Co	0.002%	0	0.006%	\$218,460
0.0000		Ozark Natl Life Ins Co	0.000%	0		
0.0000		Pacificare Life & HIth Ins Co	0.000%	0	0.000%	\$2,187
		Pan Amer Life Ins Co	0.246%	3	0.039%	\$1,378,949
10.1726 0.4882		Paul Revere Life Ins Co	0.246%	3	0.024% 0.503%	\$849,761 \$17,707,633
0.4882		Pekin Life Ins Co	0.246%	0	0.503%	
						\$255,264
0.0000		Penn Mut Life Ins Co Penn Treaty Ntwrk Amer Ins Co	0.000% 0.655%	0 8	0.042% 0.000%	\$1,483,213
0.0000 6.0711			0.835%	3	0.000%	\$0 \$1,423,847
0.0000		Pennsylvania Life Ins Co Perico Life Ins Co	0.000%	0	0.040%	\$1,423,847
		Philadelphia Amer Life Ins Co				
0.0000 0.0000		Phoenix Life Ins Co	0.000% 0.000%	0	0.082% 0.007%	\$2,878,003 \$242,458
		Physicians Life Ins Co				
0.0000			0.000%	0	0.007%	\$252,647
0.0000		Physicians Mut Ins Co	0.000%	<u>0</u>	0.214%	\$7,540,896
0.0000		Physicians United Plan Inc Pioneer Life Ins Co	0.328%	1	0.000%	\$0 \$0
0.0000			0.082%		0.000%	
0.0000		Professed Care Partners Inc	0.000% 0.328%	0	0.000% 0.000%	\$111 \$0
0.0000		Preferred Care Partners Inc		4 7		\$0
0.3085		Preferred Medical Plan Inc	0.573%		1.859%	\$65,389,345
0.0000		Presidential Life Ins Co	0.082%	1	0.000%	\$0 \$EE 426
0.0000		Primerica Life Ins Co	0.000%	0	0.002%	\$55,426
0.4453		Principal Life Ins Co	0.246%	3	0.552%	\$19,412,685
0.5407		Professional Ins Co	0.164%	2	0.303%	\$10,658,402
0.0000		Protective Life & Annuity Ins Co	0.000%	0	0.000%	\$1,191
0.3242		Protective Life Ins Co	0.082%	1	0.253%	\$8,889,050
0.0000		Provident Amer Life & HIth Ins Co	0.000%	0	0.002%	\$61,884
0.0962		Provident Life & Accident Ins Co	0.164%	2	1.704%	\$59,933,785
0.0000		Provident Life & Cas Ins Co	0.000%	0	0.045%	\$1,578,526
0.0000		Prudential HIthcare & Lic Of Amer	0.164%	2	0.000%	\$0
2.5328		Prudential Ins Co Of Amer	0.573%	7	0.226%	\$7,963,341
6.4712	68284	Pyramid Life Ins Co	0.573%	7	0.089%	\$3,116,853

Policy Type: Individual Accident and Health

Premiums Year: 2009 Total Premiums for Index: \$3,518,207,180

States selected for Index: FL Complaint Set used: Confirmed Complaints

Complaint Index	Cocode	Company Name	Complaint Share	Complaints	Market Share	Premiums
0.0000	11519	Quality HIth Plans	0.573%	7	0.000%	\$0
0.5349		Reassure Amer Life Ins Co	0.082%	1	0.153%	\$5,387,178
0.0000		Reliable Life Ins Co	0.000%	0	0.000%	\$411
517.9606	68381	Reliance Standard Life Ins Co	0.246%	3	0.000%	\$16,689
0.0000		Reliastar Life Ins Co	0.000%	0	0.001%	\$37,644
0.0000		Reliastar Life Ins Co Of NY	0.000%	0	0.009%	\$321,139
0.0000	68462	Reserve Natl Ins Co	0.000%	0	0.029%	\$1,037,779
0.0000	65005	RiverSource Life Ins Co	0.000%	0	0.598%	\$21,026,542
0.0000	80594	Riversource Life Ins Co Of NY	0.000%	0	0.021%	\$732,894
0.0000	60183	S USA Life Ins Co Inc	0.000%	0	0.000%	\$4,601
0.0000	52009	SAFEGUARD HLTH PLANS INC	0.082%	1	0.000%	\$0
0.0000	69914	Sears Life Ins Co	0.000%	0	0.000%	\$5,496
0.0000		Security Life Ins Co Of Amer	0.000%	0	0.000%	\$5,558
0.0000	68713	Security Life Of Denver Ins Co	0.000%	0	0.001%	\$19,111
0.0000	68772	Security Mut Life Ins Co Of NY	0.000%	0	0.002%	\$75,272
0.0000	69485	Security Natl Life Ins Co	0.000%	0	0.000%	\$13,467
0.0000		Security Plan Life Ins Co	0.000%	0	0.000%	\$557
0.0000	76759	Senior Amer Life Ins Co	0.000%	0	0.025%	\$881,730
6.7391	76325	Senior HIth Ins Co of PA	3.931%	48	0.583%	\$20,523,088
0.0000	68810	Sentry Life Ins Co	0.000%	0	0.000%	\$667
0.0000	68829	Sentry Life Ins Co Of NY	0.000%	0	0.000%	\$64
0.0000	97241	Settlers Life Ins Co	0.000%	0	0.000%	\$211
0.0000	65757	Shelter Life Ins Co	0.000%	0	0.000%	\$3,230
0.0000	68896	Southern Farm Bureau Life Ins Co	0.000%	0	0.034%	\$1,204,654
0.0000	69019	Standard Ins Co	0.000%	0	0.241%	\$8,474,567
0.0000	86355	Standard Life & Accident Ins Co	0.000%	0	0.257%	\$9,050,660
0.0000	71706	Standard Life & Cas Ins Co	0.000%	0	0.000%	\$1,607
0.0000	69051	Standard Life Ins Co Of IN	0.000%	0	0.000%	\$986
2152.9900	69078	Standard Security Life Ins Co Of NY	0.491%	6	0.000%	\$8,030
0.0000	68985	Starmount Life Ins Co	0.000%	0	0.001%	\$21,609
0.0000	25135	State Automobile Mut Ins Co	0.000%	0	0.000%	\$1,012
0.0000		State Farm Life Ins Co	0.082%	1	0.000%	\$0
0.0536		State Farm Mut Auto Ins Co	0.082%	1	1.528%	\$53,769,026
0.0000	69116	State Life Ins Co	0.000%	0	0.028%	\$969,527
0.0000	69132	State Mut Ins Co	0.000%	0	0.160%	\$5,617,737
2.6313	89184	Sterling Investors Life Ins Co	0.082%	1	0.031%	\$1,095,046
0.0000	10952	Stonebridge Cas Ins Co	0.000%	0	0.000%	\$85
0.0000	65021	Stonebridge Life Ins Co	0.000%	0	0.067%	\$2,341,889
0.0000	69256	Sunamerica Life Ins Co	0.000%	0	0.000%	\$5,889
0.0000		Surety Life Ins Co	0.000%	0	0.000%	\$14,443
0.0000		Symetra Life Ins Co	0.000%	0	0.001%	\$19,860
0.0000	60142	TIAA Cref Life Ins Co	0.000%	0	0.027%	\$951,122

Policy Type: Individual Annuity

Premiums Year: 2009 Total Premiums for Index: \$14,893,941,477

States selected for Index: FL Complaint Set used: Confirmed Complaints Report Date: 10/07/2010

Complaint Index	Cocode	Company Name	Complaint Share	Complaints	Market Share	Dromiumo
		. ,		0		Premiums
0.0000		AAA Life Ins Co	0.000%		0.010%	\$1,460,858
0.0000		AGL Life Assur Co	0.000%	0	0.030%	\$4,396,212
0.0000		AXA Equitable Life & Ann Co	0.909%	2	0.000%	\$0
0.4857		AXA Equitable Life Ins Co	1.364%		2.808%	\$418,192,497
0.0000		Ability Ins Co	0.000%	0	0.000%	\$10,000
0.0000		Acacia Life Ins Co	0.000%	0	0.004%	\$557,771
0.0000		Allianz Life & Ann Co	0.455%	1 28	0.000%	\$0
2.2998		Allianz Life Ins Co Of N Amer	12.727% 0.000%	28 0	5.534%	\$824,254,032
0.0000 0.8467		Allianz Life Ins Co Of NY Allstate Life Ins Co	0.000%	1	0.011% 0.537%	\$1,670,809 \$79,957,248
0.8467		Allstate Life Ins Co Allstate Life Ins Co Of NY	0.455%	0	0.337%	\$79,957,248
		American Amicable Life Ins Co Of TX	0.000%	0	0.001%	\$9,053,130
0.0000				0		
0.0000		American Bankers Life Assur Co Of FL	0.000%		0.000%	\$7,819
0.0000		American Capitol Ins Co	0.000%	0	0.000%	\$370
0.7607		American Equity Invest Life Ins Co	2.273%	5	2.988%	\$444,964,920
0.0000		American Equity Investment Life Ins	0.000%	0	0.000%	\$32,000
0.0000		American Family Life Ins Co	0.000%	0	0.000%	\$6,596
0.0000		American Fidelity Assur Co	0.000%	0	0.003%	\$387,501
0.0000		American Fidelity Life Ins Co	0.000%	0	0.002%	\$324,793
14.3206		American Gen Life & Acc Ins Co	1.364%	3	0.095%	\$14,182,322
2.6234		American Gen Life Ins Co	1.364%	3	0.520%	\$77,418,481
72.7033		American Gen Life Ins Co of DE	0.455%	1	0.006%	\$931,178
550.4088		American Heritage Life Ins Co	0.455%	1	0.001%	\$122,999
0.0000		American Home Life Ins Co	0.000%	0	0.000%	\$12,625
0.0000		American Intl Life Assur Co of NY	0.000%	0	0.000%	\$3,083
0.0000		American Investors Life Ins Co	3.636%	8	0.000%	\$0
0.0000		American Memorial Life Ins Co	0.000%	0	0.000%	\$5,553
1.9905		American Natl Ins Co	2.273%	5	1.142%	\$170,061,317
0.0000		American Pioneer Life Ins Co	0.000%	0	0.000%	\$33,584
0.0000		American Progressive L&H Ins Of NY	0.000%	0	0.000%	\$250
0.0000		American Retirement Life Ins Co	0.000%	0	0.000%	\$250
0.0000		American United Life Ins Co	0.000%	0	0.032%	\$4,766,572
8.4945		Americo Fin Life & Ann Ins Co	0.909%	2	0.107%	\$15,939,667
0.0000		Ameritas Life Ins Corp	0.000%	0	0.110%	\$16,358,231
0.0000		Amica Life Ins Co	0.000%	0	0.058%	\$8,589,320
0.0000		Annuity Investors Life Ins Co	0.000%	0	0.155%	\$23,134,653
0.0000		Assurity Life Ins Co	0.000%	0	0.004%	\$609,076
		Aurora Natl Life Assur Co	0.455%	1	0.000%	\$0
0.0000		Auto Club Life Ins Co	0.000%	0	0.000%	\$20,000
0.0000		Auto Owners Life Ins Co	0.000%	0	0.067%	
0.9714		Aviva Life & Ann Co	4.091%	9	4.211%	
676997.3400		Aviva Life & Ann Co of NY	0.455%	1	0.000%	\$100
0.0000		Baltimore Life Ins Co	0.000%	0	0.002%	\$247,365
0.0000		Bankers Fidelity Life Ins Co	0.000%	0	0.000%	\$1,576
9.0920		Bankers Life & Cas Co	4.091%	9	0.450%	\$67,014,704
0.0000		Bankers Life Ins Co	0.000%	0	0.028%	\$4,113,980
0.0000		Banner Life Ins Co	0.000%	0	0.000%	\$1,384
0.0000		Beneficial Life Ins Co	0.000%	0	0.025%	\$3,716,678
0.0000		Brooke Life Ins Co	0.000%	0	0.000%	\$25,000
0.0000		Bupa Ins Co	0.000%	0	0.000%	\$8,510
0.0000		CICA Life Ins Co of Amer	0.000%	0	0.000%	\$5,302
0.0000		CM Life Ins Co	0.000%	0	0.334%	\$49,685,009
0.0000	61883	Central United Life Ins Co	0.000%	0	0.000%	\$9,277

Policy Type: Individual Annuity

Premiums Year: 2009 Total Premiums for Index: \$14,893,941,477

States selected for Index: FL Complaint Set used: Confirmed Complaints Report Date: 10/07/2010

Complaint Index	Cocode	Company Name	Complaint Share	Complaints	Markot Sharo	Premiums
0.0000		Centurion Life Ins Co	0.000%	0	0.014%	\$2,064,624
0.0000		Charter Natl Life Ins Co	0.000%	0	0.000%	\$35,450
0.0000		Chesapeake Life Ins Co	0.000%	0	0.000%	\$1,155
0.0000		Church Life Ins Corp	0.000%	0	0.005%	\$767,324
0.0000		Cincinnati Life Ins Co	0.000%	0	0.028%	\$4,240,879
0.0000		Colonial Life & Accident Ins Co	0.000%	0	0.028%	\$4,240,879
0.0000		Colorado Bankers Life Ins Co	0.000%	0	0.000%	\$511,617
0.0000		Columbian Mut Life Ins Co	0.000%	0	0.003%	\$43,889
0.0000		Columbus Life Ins Co	0.000%	0	0.044%	\$6,598,102
0.0000		Combined Ins Co Of Amer	0.000%	0	0.000%	\$600
21.3146		Commonwealth Ann & Life Ins Co	0.909%	2	0.043%	\$6,352,431
0.0000		Connecticut Gen Life Ins Co	0.000%	0	0.043%	\$138,882
248.8718		Conseco Ins Co	1.818%	4	0.001%	\$1,088,106
983.0504		Conseco Life Ins Co	0.455%	1	0.000%	\$68,867
0.0000		Constitution Life Ins Co	0.000%	0	0.000%	\$180
0.0000		Continental Assur Co	0.000%	0	0.000%	\$4,804
0.0000		Continental Assur Co	0.000%	0	0.000%	\$20,262
0.0000		Cotton States Life Ins Co	0.000%	0	0.000%	\$159,500
0.0000		Country Investors Life Assur Co	0.000%	0	0.001%	\$892,097
0.0000		Country livestors Life Assur Co	0.000%	0	0.000%	\$8,333
0.0000		Cuna Mut Ins Society	0.000%	0	0.243%	\$36,192,679
0.0000		EMC Natl Life Co	0.000%	0	0.243%	\$413,458
0.0000		Employees Life Co Mut	0.000%	0	0.298%	\$44,342,863
10.9544		Equitrust Life Ins Co	4.091%	9	0.238%	\$55,621,353
0.0000		Erie Family Life Ins Co	0.000%	0	0.006%	\$33,021,333
0.0000		Family Life Ins Co	0.000%	0	0.000%	\$2,400
0.0000		Farm Bureau Life Ins Co	0.000%	0	0.000%	\$153,497
0.0000		Farmers New World Life Ins Co	0.000%	0	0.001%	\$274,718
0.0000		Federal Life Ins Co	0.000%	0	0.002%	\$8,040
0.0000		Federated Life Ins Co	0.000%	0	0.003%	\$381,068
0.6122		Fidelity Investments Life Ins Co	0.455%	1	0.742%	\$110,582,449
0.0000		Fidelity Security Life Ins Co	0.000%	0	0.002%	\$333,960
0.0000		First Allmerica Fin Life Ins Co	0.000%	0	0.002%	\$12,392
0.0000		First Great W Life & Ann Ins Co	0.000%	0	0.000%	\$550
0.0000		First Investors Life Ins Co	0.000%	0	0.005%	\$754,294
0.0000		First Metlife Investors Ins Co	0.000%	0	0.010%	\$1,519,168
0.0000		First Penn Pacific Life Ins Co	0.000%	0	0.000%	\$18,030
0.0000		First Sunamerica Life Ins Co	0.000%	0	0.000%	\$11,304,169
0.0000		Forethought Life Ins Co	0.000%	0	0.431%	\$64,144,077
8.1258		Fort Dearborn Life Ins Co	1.818%	4	0.431%	\$33,325,949
0.0000		Funeral Directors Life Ins Co	0.000%	0	0.224%	\$628,209
0.0000		General Amer Life Ins Co	0.000%	0	0.002%	\$267,638
2.3971		Genworth Life & Ann Ins Co	1.818%	4	0.759%	\$112,971,683
0.0000		Genworth Life Ins Co	0.000%	0	0.328%	\$48,818,714
0.0000		Genworth Life Ins Co of NY	0.000%	0	0.002%	\$342,515
0.0000		Golden Rule Ins Co	0.000%	0	0.002%	\$63,499
0.0000		Government Personnel Mut Life Ins Co	0.000%	0	0.001%	\$86,493
1.8703		Great Amer Life Ins Co	0.909%	2	0.486%	\$72,395,679
0.0000		Great Southern Life Ins Co	0.000%	0	0.000%	\$29,235
0.0000		Great W Life & Ann Ins Co	0.000%	0	0.037%	\$5,525,317
0.0000		Great Western Ins Co	0.000%	0	0.001%	\$84,206
0.0000		Guarantee Trust Life Ins Co	0.000%	0	0.001%	\$29,039
	0-4211	Guarantee Trust Ene 1115 CO	0.000%	0	5.00076	723,033

Policy Type: Individual Annuity

Premiums Year: 2009 Total Premiums for Index: \$14,893,941,477

States selected for Index: FL Complaint Set used: Confirmed Complaints Report Date: 10/07/2010

Complaint Inday	Cocode	Company Name		Complaints	Markat Chara	Dromiumo
Complaint Index		1 3	Complaint Share	0		Premiums
0.0000		Guardian Ins & Ann Co Inc Guardian Life Ins Co Of Amer	0.000%	0	0.584%	\$86,989,032
0.0000		Harleysville Life Ins Co	0.000% 0.000%	0	0.015% 0.001%	\$2,238,113 \$133,466
0.0000		Hartford Life & Accident Ins Co	0.455%	1	0.001%	\$155,466 \$0
25.1241		Hartford Life & Accident his Co	1.364%	3	0.054%	\$8,083,849
5.0335		Hartford Life & Alli IIIs Co		1	0.034%	
0.0000		Heartland Natl Life Ins Co	0.455% 0.000%	0	0.090%	\$13,449,919 \$934
0.0000		Heritage Union Life Ins Co	0.000%	0	0.000%	\$9,000
0.0000		Homesteaders Life Co	0.000%	0	0.000%	\$608,708
0.0000		Horace Mann Life Ins Co	0.000%	0	0.004%	\$12,198,902
0.0000		Humanadental Ins Co	0.000%	0	0.002%	\$12,198,902
1.3734		ING USA Ann & Life Ins Co	3.182%	7	2.317%	\$345,051,946
0.0000		Idealife Ins Co	0.000%	0	0.000%	\$1,391
0.0000		Illinois Mut Life Ins Co	0.000%	0	0.029%	\$4,332,009
0.0000		Independent Order Of Foresters Us Br	0.455%	1	0.000%	\$4,332,009
0.0000		Industrial Alliance Pacific Ins & Fi	0.000%	0	0.000%	\$72,366
22.8777		Ing Life Ins & Ann Co	0.455%	1	0.020%	\$2,959,199
0.0000		Integrity Life Ins Co	0.000%	0	0.368%	\$54,775,126
0.0000		Investors Heritage Life Ins Co	0.000%	0	0.000%	\$56,755
0.9988		Investors Ins Corp	0.455%	1	0.455%	\$67,784,649
0.0000		Investors Life Ins Co N Amer	0.000%	0	0.000%	\$4,431
0.3670		Jackson Natl Life Ins Co	2.273%	5	6.192%	\$922,302,765
0.0000		Jackson Natl Life Ins Co Of NY	0.000%	0	0.038%	\$5,636,929
0.0000		Jefferson Natl Life Ins Co	0.000%	0	0.045%	\$6,757,287
0.0000		John Alden Life Ins Co	0.000%	0	0.001%	\$99,265
0.0000		John Hancock Life Ins Co	0.909%	2	0.000%	\$0
0.2978		John Hancock Life Ins Co (USA)	0.909%	2	3.053%	\$454,698,920
0.0000		John Hancock Life Ins Co of NY	0.000%	0	0.010%	\$1,447,730
0.0000		Kansas City Life Ins Co	0.000%	0	0.047%	\$7,058,183
0.0000		Lafayette Life Ins Co	0.000%	0	0.108%	\$16,045,275
2.0902		Liberty Bankers Life Ins Co	0.455%	1	0.217%	\$32,389,768
0.0000		Liberty Life Assur Co Of Boston	0.000%	0	0.050%	\$7,447,148
0.0000		Liberty Life Ins Co	0.000%	0	0.476%	\$70,949,314
0.0000		Liberty Natl Life Ins Co	0.000%	0	0.034%	\$5,006,966
0.0000		Life Ins Co Of The Southwest	0.000%	0	1.140%	\$169,747,936
4940.8700		LifeSecure Ins Co	0.455%	1	0.000%	\$13,702
0.0000		Lincoln Benefit Life Co	0.000%	0	0.571%	\$85,033,786
0.0000		Lincoln Heritage Life Ins Co	0.000%	0	0.001%	\$163,646
5.9236	62057	Lincoln Life & Ann Co of NY	0.455%	1	0.077%	\$11,428,898
0.1791		Lincoln Natl Life Ins Co	0.909%	2	5.075%	\$755,881,741
0.0000	65722	Loyal Amer Life Ins Co	0.000%	0	0.002%	\$365,380
0.0000	66427	MTL Ins Co	0.000%	0	0.000%	\$56,773
0.0000	65781	Madison Natl Life Ins Co Inc	0.000%	0	0.004%	\$623,969
0.0000	67083	Manhattan Natl Life Ins Co	0.000%	0	0.000%	\$6,868
0.5697	65935	Massachusetts Mut Life Ins Co	0.455%	1	0.798%	\$118,831,175
0.0000	97055	Mega Life & HIth Ins Co The	0.000%	0	0.000%	\$52,417
0.0000	93513	MetLife Investors Ins Co	0.000%	0	0.670%	\$99,804,298
0.1555	61050	MetLife Investors USA Ins Co	0.909%	2	5.846%	\$870,641,950
0.0000	87726	Metlife Ins Co of CT	0.000%	0	0.730%	\$108,793,991
0.5767	65978	Metropolitan Life Ins Co	1.364%	3	2.365%	\$352,170,596
0.0000	97136	Metropolitan Tower Life Ins Co	0.000%	0	0.000%	\$58,700
0.0000	66087	Mid West Natl Life Ins Co Of TN	0.000%	0	0.000%	\$23,867
3.1100	66044	Midland Natl Life Ins Co	2.727%	6	0.877%	\$130,612,430

Policy Type: Individual Annuity

Premiums Year: 2009 Total Premiums for Index: \$14,893,941,477

States selected for Index: FL Complaint Set used: Confirmed Complaints Report Date: 10/07/2010

	Cocode		Complaint Shara	Complainte	Market Chare	Dromiumo
		Company Name	Complaint Share		Market Share	Premiums
		Midwestern United Life Ins Co	0.000%	0	0.000%	\$25
		Minnesota Life Ins Co	0.000%	0	0.331% 0.000%	\$49,278,860 \$635
		Molina Hithcare Ins Co	0.000%	0		
		Monumental Life Ins Co Mony Life Ins Co	0.000%	0	0.223% 0.000%	\$33,281,909
		•		0		\$49,445
		Mony Life Ins Co Of Amer	0.000%	0	0.006% 0.000%	\$961,182
		Motorists Life Ins Co Mutual Of Amer Life Ins Co	0.000%	0	0.000%	\$1,140
				0		\$99,704
		Mutual Savings Life Ins Co	0.000% 0.000%	0	0.000% 0.002%	\$420 \$329,265
		National Guardian Life Ins Co National Integrity Life Ins Co	0.000%	0	0.002%	
		National Life Ins Co	0.000%	0	0.041%	\$6,104,004 \$9,489,082
		National Security Life & Ann Co	0.000%	0	0.004%	\$9,489,082
		National Western Life Ins Co	1.364%	3	0.001%	\$123,000
				_		
		Nationwide Life & Ann Ins Co	0.909%	2 0	0.002%	\$269,228
		Nationwide Life Ins Co	0.000% 0.455%	1	0.148%	\$22,062,600
		New England Life Ins Co New Era Life Ins Co	0.455%	0	0.586%	\$87,269,409
				3	0.000%	\$600
		New York Life Ins & Ann Corp	1.364%	0	5.303%	\$789,820,029
		New York Life Ins Co	0.000% 0.000%	0	0.006% 0.674%	\$939,510 \$100,314,033
		North Amer Co Life & Hlth Ins	0.000%	0		
		Northwestern Mut Life Ins Co OM Fin Life Ins Co		11	0.582%	\$86,722,214
		Occidental Life Ins Co Of NC	5.000%	0	0.357%	\$53,103,134
		Ohio Natl Life Assur Corp	0.000% 0.455%	1	0.001% 0.000%	\$135,124 \$848
		Ohio Natl Life Assur Corp	0.455%	1	1.410%	\$209,956,553
		Ohio State Life Ins Co	0.433%	0	0.000%	\$209,930,333
		Oxford Life Ins Co	0.000%	0	0.000%	\$300,000
		Ozark Natl Life Ins Co	0.000%	0	0.002%	\$300,000
		PHL Variable Ins Co	0.000%	0	0.000%	\$8,159,277
		Pacific Life & Ann Co	0.000%	0	0.035%	\$5,346,597
		Pacific Life W Aim Co	0.455%	1	3.820%	\$568,984,776
		Pan Amer Life Ins Co	0.433%	0	0.000%	\$4,135
		Pekin Life Ins Co	0.000%	0	0.000%	\$246,518
		Penn Mut Life Ins Co	0.000%	0	0.002%	\$14,153,409
		Pennsylvania Life Ins Co	0.000%	0	0.000%	\$10,091
		Philadelphia Amer Life Ins Co	0.000%	0	0.000%	\$87,754
		Phoenix Life & Ann Co	0.455%	1	0.001%	\$67,734
		Phoenix Life & Ann Co	0.000%	0	0.0000/	\$71,293
		Pioneer Amer Ins Co	0.000%	0	0.000%	\$3,339
		Pioneer Mut Life Ins Co	0.000%	0	0.000%	\$700
		Pioneer Security Life Ins Co	0.000%	0	0.000%	\$1,935
		Presidential Life Ins Co	0.000%	0	0.102%	\$15,120,716
		Primerica Life Ins Co	0.455%	1	0.001%	\$87,752
		Principal Life Ins Co	0.455%	1	0.690%	\$102,713,359
		Professional Ins Co	0.000%	0	0.000%	\$4,661
		Protective Life & Annuity Ins Co	0.000%	0	0.002%	\$271,200
		Protective Life Ins Co	0.000%	0	0.729%	\$108,602,108
		Protective Life Ins Co of NY	0.000%	0	0.000%	\$10,913
		Pruco Life Ins Co	0.000%	0	2.192%	\$326,435,430
		Prudential Ann Life Assur Corp	3.636%	8	5.491%	\$817,876,984
		Prudential Ins Co Of Amer	0.000%	0		\$13,019,308
0.0000		Pyramid Life Ins Co	0.000%	0	0.000%	\$1,850

Policy Type: Individual Annuity

Premiums Year: 2009 Total Premiums for Index: \$14,893,941,477

States selected for Index: FL Complaint Set used: Confirmed Complaints Report Date: 10/07/2010

Port	Dato.	. 07	0,,	
Data	base:	DSS	SPL	P

Complaint Index	Cocode	Company Name	Complaint Share	Complaints	Market Chare	Dromiums
		. ,		0		Premiums
0.0000		Reassure Amer Life Ins Co	0.000%		0.001%	\$131,379
0.0000		Reliance Standard Life Ins Co	0.000%	0	0.125%	\$18,677,198
0.0000		Reliastar Life Ins Co Reliastar Life Ins Co Of NY	0.000%		0.897%	\$133,608,586
0.0000			0.000%	0	0.020%	\$2,942,889
0.0000		RiverSource Life Ins Co	0.000%	0	4.562%	\$679,532,695
0.0000		Riversource Life Ins Co Of NY	0.000%	0	0.028%	\$4,113,055
0.0000		Sagicor Life Ins Co	0.000%	0	0.053%	\$7,833,362
0.0000		Security Benefit Life Ins Co	0.000%	0	0.113%	\$16,896,202
0.0000		Security Life Ins Co Of Amer	0.000%	0	0.000%	\$1,887
0.0000		Security Mut Life Ins Co Of NY	0.000%	0	0.061%	\$9,055,200
0.0000		Security Natl Life Ins Co	0.000%	0	0.004%	\$530,809
0.0000		Sentry Life Ins Co	0.000%	0	0.000%	\$68,255
0.0000		Settlers Life Ins Co	0.000%	0	0.000%	\$5,900
0.0000		Shelter Life Ins Co	0.000%	0	0.000%	\$300
0.0000		Shenandoah Life Ins Co	1.818%	4	0.000%	\$0
0.0000		Southern Farm Bureau Life Ins Co	0.000%	0	0.093%	\$13,884,416
0.0000		Southland Natl Ins Corp	0.000%	0	0.000%	\$325
0.0000		Standard Ins Co	0.000%	0	0.167%	\$24,806,925
0.0000	86355	Standard Life & Accident Ins Co	0.000%	0	0.003%	\$374,948
88961.5400	69051	Standard Life Ins Co Of IN	0.455%	1	0.000%	\$761
0.0000	94498	State Farm Ann & Life Ins Co	0.455%	1	0.000%	\$0
0.0000	69094	State Farm Life & Accident Asr Co	0.000%	0	0.000%	\$52,423
1.5924	69108	State Farm Life Ins Co	0.455%	1	0.285%	\$42,513,820
0.0000	69116	State Life Ins Co	0.000%	0	0.065%	\$9,745,798
0.0000	69132	State Mut Ins Co	0.000%	0	0.000%	\$58,639
0.0000	89184	Sterling Investors Life Ins Co	0.000%	0	0.000%	\$2,275
0.9156	79065	Sun Life Assur Co Of Canada US	0.455%	1	0.496%	\$73,938,763
0.0000	72664	Sun Life Ins & Ann Co of NY	0.000%	0	0.004%	\$581,164
0.0000	60941	SunAmerica Ann & Life Assur Co	0.000%	0	0.277%	\$41,299,455
0.0000	69256	Sunamerica Life Ins Co	0.000%	0	0.001%	\$206,284
0.0000	69272	Sunset Life Ins Co Of Amer	0.000%	0	0.000%	\$1,969
0.0000	69310	Surety Life Ins Co	0.000%	0	0.000%	\$7,356
0.0000	68608	Symetra Life Ins Co	0.000%	0	0.900%	\$134,110,177
0.0000	60142	TIAA Cref Life Ins Co	0.000%	0	0.237%	\$35,226,865
0.0000	69345	Teachers Ins & Ann Assoc Of Amer	0.000%	0	1.403%	\$208,915,373
0.0000	69396	Texas Life Ins Co	0.000%	0	0.000%	\$120
0.0000		The Savings Bank Life Ins Co Of MA	0.000%	0	0.002%	\$273,500
0.0000		Thrivent Financial For Lutherans	0.909%	2	0.000%	\$0
0.0000	97721	Thrivent Life Ins Co	0.000%	0	0.026%	\$3,813,759
0.0000		Time Ins Co	0.000%	0	0.001%	\$138,196
0.0000		Town & Country Life Ins Co	0.000%	0	0.000%	\$138
0.0000		Trans World Assur Co	0.000%	0	0.000%	\$32,776
3.2623		Transamerica Advisors Life Ins Co	0.455%	1	0.139%	\$20,752,233
0.0000		Transamerica Advisors Life Ins Co of	0.000%	0	0.002%	\$369,000
0.0000		Transamerica Financial Life Ins Co	0.000%	0	0.060%	\$8,916,871
0.2876		Transamerica Life Ins Co	1.364%	3	4.741%	\$706,136,597
0.0000		Trinity Life Ins Co	0.000%	0	0.000%	\$1,250
0.0000		Trustmark Ins Co	0.000%	0	0.000%	\$7,565
0.0000		US Br SunLife Assur Co Of Canada	0.455%	1	0.000%	\$7,303
0.0000		US Business of Canada Life Assur Co	0.433%	0	0.000%	\$50,721
				0		\$50,721 \$750
0.0000		US Business of Crown Life Ins Co	0.000%		0.000%	
0.3914		USAA Life Ins Co. Of NIV	0.455%	1	1.161%	\$172,950,163
0.0000	60228	USAA Life Ins Co Of NY	0.000%	0	0.008%	\$1,233,485

Policy Type: Individual Annuity

Premiums Year: 2009 Total Premiums for Index: \$14,893,941,477

States selected for Index: FL Complaint Set used: Confirmed Complaints

Complaint Index	Cocode	Company Name	Complaint Share	Complaints	Market Share	Premiums
0.0000	11121	Unified Life Ins Co	0.000%	0	0.000%	\$167
0.0000	69701	Union Bankers Ins Co	0.000%	0	0.000%	\$9,632
0.0000	80837	Union Central Life Ins Co	0.000%	0	0.042%	\$6,211,326
0.0000	62596	Union Fidelity Life Ins Co	0.000%	0	0.000%	\$600
0.0000	70408	Union Security Ins Co	0.000%	0	0.009%	\$1,370,180
0.0000	92916	United Amer Ins Co	0.000%	0	0.031%	\$4,583,499
0.0000	69892	United Farm Family Life Ins Co	0.000%	0	0.000%	\$21,912
0.0000	87645	United Fidelity Life Ins Co	0.000%	0	0.000%	\$6,839
0.0000	69930	United Ins Co Of Amer	0.000%	0	0.000%	\$508
0.0000	94099	United Investors Life Ins Co	0.000%	0	0.000%	\$10,987
0.0000	69973	United Life Ins Co	0.000%	0	0.003%	\$419,670
0.0000	92703	United Natl Life Ins Co Of Amer	0.000%	0	0.000%	\$188
0.0000	69868	United Of Omaha Life Ins Co	0.000%	0	0.448%	\$66,673,789
0.0000	70106	United States Life Ins Co In NYC	0.000%	0	0.001%	\$93,792
0.0000	63479	United Teacher Assoc Ins Co	0.000%	0	0.000%	\$1
0.0000	70114	Unity Mut Life Ins Co	0.000%	0	0.001%	\$201,953
0.0000	70130	Universal Guar Life Ins Co	0.000%	0	0.000%	\$5,566
0.6838	70238	Variable Ann Life Ins Co	1.364%	3	1.994%	\$297,029,214

Complaints Year: 2009 Total Complaints for Index: 571 Policy Type: Individual Life (Number of Policies)

Premiums Year: 2009 Total Policies for Index: 6,580,659 States selected for Index: FL

Complaint Set used: Confirmed Complaints Report Date: 10/07/2010 Database: DSSSPLP

Complaint Index	Cocode	Company Name	Complaint Share	Complaints	Market Share	Number of Policies
0.0000	77879	5 STAR LIFE INS CO	0.000%	0	0.022%	1,480
1.3353	71854	AAA LIFE INS CO	0.168%	1	0.125%	8,380
0.0000	71471	ABILITY INS CO	0.000%	0	0.006%	401
0.0000	60038	ACACIA LIFE INS CO	0.000%	0	0.075%	5,033
8.1597	60054	AETNA LIFE INS CO	0.503%	3	0.062%	4,114
0.0000	60232	AGL LIFE ASSUR CO	0.000%	0	0.001%	42
9.9199	66842	AIG LIFE INS CO	0.670%	4	0.068%	4,512
0.0000		ALFA LIFE INS CORP	0.000%	0	0.001%	43
0.0000		ALL SAVERS INS CO	0.000%	0	0.000%	2
0.0000	90611	ALLIANZ LIFE INS CO OF N AMER	0.000%	0	0.919%	61,372
0.0000		ALLIANZ LIFE INS CO OF NY	0.000%	0	0.000%	5
1.2255		ALLSTATE LIFE INS CO	1.508%	9	1.230%	82,176
0.0000		ALLSTATE LIFE INS CO OF NY	0.000%	0	0.053%	3,509
0.0000		ALTA HLTH & LIFE INS CO	0.000%	0	0.001%	51
0.0000		AMERICAN AMICABLE LIFE INS CO OF TX	0.000%	0	0.068%	4,541
2.1000		AMERICAN BANKERS LIFE ASSUR CO OF FL	0.335%	2	0.160%	10,657
0.0000		AMERICAN CAPITOL INS CO	0.000%	0	0.004%	287
9.2553		AMERICAN EQUITY INVEST LIFE INS CO	0.168%	1	0.018%	1,209
1.0883		AMERICAN FAMILY LIFE ASSUR CO OF COL	0.503%	3	0.462%	30,846
0.0000	60399	AMERICAN FAMILY LIFE INS CO	0.000%	0	0.054%	3,590
1.1070		AMERICAN FIDELITY ASSUR CO	0.168%	1	0.151%	10,108
0.0000		AMERICAN FIDELITY LIFE INS CO	0.000%	0	0.124%	8,271
1.5416		AMERICAN GEN LIFE & ACC INS CO	9.715%	58	6.302%	420,985
0.5442		AMERICAN GEN LIFE INS CO	1.340%	8	2.462%	164,487
0.9875		AMERICAN HERITAGE LIFE INS CO	0.670%	4	0.679%	45,327
0.0000		AMERICAN HLTH & LIFE INS CO	0.000%	0	0.011%	766
0.0000		AMERICAN HOME LIFE INS CO	0.000%	0	0.006%	370
0.4374		AMERICAN INCOME LIFE INS CO	0.335%	2	0.766%	51,171
22.6054		AMERICAN INTL LIFE ASSUR CO OF NY	0.168%	1	0.007%	495
0.0000		AMERICAN INVESTORS LIFE INS CO	0.000%	0	0.002%	154
0.0000		AMERICAN MEMORIAL LIFE INS CO	0.000%	0	0.087%	5,825
1.4616		AMERICAN NATL INS CO	1.173%	7	0.802%	53,590
50.4040		AMERICAN NATL LIFE INS CO OF TX	0.168%	1	0.003%	222
0.0000		AMERICAN PIONEER LIFE INS CO	0.000%	0	0.066%	4,427
0.0000		AMERICAN PROGRESSIVE L&H INS OF NY	0.000%	0	0.003%	224
0.0000		AMERICAN PUBLIC LIFE INS CO	0.000%	0	0.001%	92
0.0000		AMERICAN REPUBLIC INS CO	0.000%	0	0.026%	1,708
0.0000		AMERICAN RETIREMENT LIFE INS CO	0.000%	0	0.000%	2
0.0000		AMERICAN SAVINGS LIFE INS CO	0.000%	0	0.000%	14
0.0000		AMERICAN UNITED LIFE INS CO	0.000%	0		11 5 422
2.0596		AMERICAN UNITED LIFE INS CO	0.168%	1	0.081%	5,433
1.7353		AMERICO FIN LIFE & ANN INS CO	0.670%	4	0.386%	25,793
0.0000		AMERITAS LIFE INS CORP	0.000%	0	0.076% 0.062%	5,093
0.0000		AMICA LIFE INS CO	0.000%	0		4,114
0.0000		ANTHEM LIFE INS CO	0.000%	0	0.008%	541
0.0000		ASSURITY LIFE INS CO	0.000%	0	0.066%	4,389
0.0000		ATLANTA LIFE INS CO	0.000%	0	0.045%	2,991
0.0000		ATLANTIC COAST LIFE INS CO	0.000%	0	0.000%	1 264
16.4433		AUTO CLUB LIFE INS CO	0.335%	2	0.020%	1,361
0.0000		AUTO CLUB LIFE INS CO	0.000%	0	0.011%	706
0.0000		AUTO OWNERS LIFE INS CO	0.000%	0	0.218%	14,536
0.4317		AVIVA LIFE & ANN CO	0.168%	1	0.388%	25,922
0.0000		AVIVA LIFE & ANN CO OF NY	0.000%	0	0.029%	1,942
0.0000	02880	AXA EQUITABLE LIFE & ANN CO	0.000%	0	0.024%	1,610

Complaints Year: 2009 Total Complaints for Index: 571 Policy Type: Individual Life (Number of Policies)

Premiums Year: 2009 Total Policies for Index: 6,580,659 States selected for Index: FL

Complaint Set used: Confirmed Complaints Report Date: 10/07/2010 Database: DSSSPLP

Complaint Index	Cocode	Company Name		Complaints	Market Share	Number of Policies
0.7832		AXA EQUITABLE LIFE INS CO	0.670%	4		57,151
14.0574		BALBOA LIFE INS CO	0.168%	1	0.012%	796
0.0000		BALTIMORE LIFE INS CO	0.000%	0	0.045%	3,018
0.0000		BANKERS FIDELITY LIFE INS CO	0.000%	0	0.052%	3,499
7.5866		BANKERS LIFE & CAS CO	4.188%	25	0.552%	36,873
1598.5274		BANKERS LIFE INS CO	0.168%	1	0.000%	7
1.0218		BANNER LIFE INS CO	0.670%	4	0.656%	43,804
0.0000		BCS LIFE INS CO	0.000%	0	0.000%	2
0.0000		BENEFICIAL LIFE INS CO	0.000%	0	0.007%	478
0.0000		BERKLEY LIFE & HLTH INS CO	0.000%	0	0.000%	5
0.0000		BERKSHIRE LIFE INS CO OF AMER	0.000%	0	0.006%	417
101.7245		BEST MERIDIAN INS CO	0.168%	1	0.002%	110
0.0000		BOSTON MUT LIFE INS CO	0.000%	0	0.229%	15,325
0.0000		BROKERS NATL LIFE ASSUR CO	0.000%	0	0.001%	79
0.0000		BROOKE LIFE INS CO	0.000%	0	0.000%	5
0.0000		BUPA INS CO	0.000%	0	0.000%	19
0.0000		CANADA LIFE INS CO OF AMER	0.000%	0	0.000%	6
0.0000		CELTIC INS CO	0.000%	0	0.000%	33
0.0000		CENTRAL RESERVE LIFE INS CO	0.000%	0	0.000%	21
0.0000		CENTRAL SECURITY LIFE INS CO	0.000%	0	0.004%	255
0.0000		CENTRAL STATES H & L CO OF OMAHA	0.000%	0	0.007%	498
0.0000		CENTRAL UNITED LIFE INS CO	0.000%	0	0.013%	859
0.0000		CHARTER NATL LIFE INS CO	0.000%	0	0.001%	57
0.0000		CHESAPEAKE LIFE INS CO	0.000%	0	0.065%	4,322
0.0000		CHURCH LIFE INS CORP	0.000%	0	0.003%	205
0.0000		CICA LIFE INS CO OF AMER	0.000%	0	0.005%	365
1.4307		CINCINNATI LIFE INS CO	0.168%	1	0.117%	7,821
0.0000		CITIZENS NATL LIFE INS CO	0.000%	0	0.000%	6
0.0000		CITIZENS SECURITY LIFE INS CO	0.000%	0	0.018%	1,183
0.0000		CM LIFE INS CO	0.000%	0	0.133%	8,886
0.3400		COLONIAL LIFE & ACCIDENT INS CO	0.335%	2	0.985%	65,814
0.7589		COLONIAL PENN LIFE INS CO	0.335%	2	0.441%	29,488
1.3757		COLORADO BANKERS LIFE INS CO	0.168%	1	0.122%	8,134
0.0000		COLUMBIAN LIFE INS CO	0.000%	0	0.205%	13,697
0.0000		COLUMBIAN MUT LIFE INS CO	0.000%	0	0.098%	6,517
0.0000		COLUMBUS LIFE INS CO	0.000%	0	0.094%	6,288
1.0032		COMBINED INS CO OF AMER	0.168%	1	0.167%	11,154
0.0000		COMBINED LIFE INS CO OF NY	0.000%	0	0.015%	996
0.0000		COMMONWEALTH ANN & LIFE INS CO	0.000%	0	0.071%	4,773
0.0000		COMPANION LIFE INS CO	0.000%	0		23
0.0000		COMPBENEFITS INS CO	0.000%	0	0.026%	1,715
0.0000		CONCORD HERITAGE LIFE INS CO INC	0.000%	0	0.002%	163
3.0068		CONNECTICUT GEN LIFE INS CO	0.335%	2	0.111%	7,443
0.0000		CONSECO HLTH INS CO	0.000%	0	0.001%	86
9.6352		CONSECO INS CO	1.005%	6	0.104%	6,968
6.9446		CONSECO LIFE INS CO	3.518%	21	0.507%	33,837
0.0000		CONSECO LIFE INS CO OF TX	0.000%	0	0.000%	2
0.0000		CONSTITUTION LIFE INS CO	0.000%	0	0.021%	1,402
2.1728		CONTINENTAL ASSUR CO	0.168%	1	0.077%	5,150
0.0000		CONTINENTAL ASSOCIO	0.000%	0	0.012%	828
0.0000		CONTINENTAL LIFE INS CO BRENTWOOD	0.000%	0	0.012%	1,093
1.0744		COTTON STATES LIFE INS CO	0.168%	1	0.156%	10,415
0.0000		COUNTRY INVESTORS LIFE ASSUR CO	0.000%	0	0.130%	263
0.0000		COUNTRY LIFE INS CO	0.000%	0	0.080%	5,357
0.0000	02333	COONTAL LILE INS CO	0.000%	U	0.000%	3,337

States selected for Index: FL
Complaint Set used: Confirmed Complaints

0 4107 (Cocode	Company Name	Complaint Share	Complaints	Market Share	Number of Policies
0.4187	62626	CUNA MUT INS SOCIETY	0.168%	1	0.400%	26,727
0.0000	62634	DELAWARE AMER LIFE INS CO	0.000%	0	0.002%	111
0.0000	97705	DIRECT GEN LIFE INS CO	0.000%	0	0.664%	44,383
0.0000	71919	DIRECT LIFE INS CO	0.000%	0	0.043%	2,878
0.0000	62928	EMC NATL LIFE CO	0.000%	0	0.031%	2,104
0.0000	84174	EMPLOYEES LIFE CO MUT	0.000%	0	0.003%	210
0.0000	62952	EQUITABLE LIFE & CAS INS CO	0.000%	0	0.000%	13
0.0000	62510	EQUITRUST LIFE INS CO	0.000%	0	0.007%	460
0.0000	70769	ERIE FAMILY LIFE INS CO	0.000%	0	0.024%	1,611
0.0000	77968	FAMILY HERITAGE LIFE INS CO OF AMER	0.000%	0	0.000%	16
0.0000	63053	FAMILY LIFE INS CO	0.000%	0	0.026%	1,752
0.0000	74004	FAMILY SERV LIFE INS CO	0.000%	0	0.091%	6,075
0.0000	63088	FARM BUREAU LIFE INS CO	0.000%	0	0.021%	1,404
0.0000	63177	FARMERS NEW WORLD LIFE INS CO	0.000%	0	0.091%	6,105
0.0000	63223	FEDERAL LIFE INS CO	0.000%	0	0.026%	1,767
0.0000	63258	FEDERATED LIFE INS CO	0.000%	0	0.041%	2,730
0.0000	93696	FIDELITY INVESTMENTS LIFE INS CO	0.000%	0	0.015%	1,032
0.0000	63290	FIDELITY LIFE ASSN A LEGAL RESERVE L	0.000%	0	0.086%	5,755
		FIDELITY SECURITY LIFE INS CO	0.000%	0	0.020%	1,353
		FINANCIAL ASSUR LIFE INS CO	0.000%	0	0.000%	2
6.4383	69140	FIRST ALLMERICA FIN LIFE INS CO	0.335%	2	0.052%	3,476
0.0000	60033	FIRST AMERITAS LIFE INS CORP OF NY	0.000%	0	0.000%	19
0.0000	79340	FIRST CENTRAL NATL LIFE INS CO NY	0.000%	0	0.001%	82
0.0000	79359	FIRST GREAT W LIFE & ANN INS CO	0.000%	0	0.000%	13
		FIRST HLTH LIFE & HLTH INS CO	0.000%	0	0.003%	221
0.0000	63495	FIRST INVESTORS LIFE INS CO	0.000%	0	0.043%	2,894
		FIRST LIFE AMER CORP	0.000%	0	0.000%	6
		FIRST METLIFE INVESTORS INS CO	0.000%	0	0.001%	69
		FIRST PENN PACIFIC LIFE INS CO	0.335%	2	0.238%	15,910
		FIRST SECURITY BENEFIT LIFE & ANN	0.000%	0	0.000%	3
		FIRST SUNAMERICA LIFE INS CO	0.000%	0	0.001%	83
		FIRST UNUM LIFE INS CO	0.000%	0	0.001%	91
4.7535	76031	FLORIDA COMBINED LIFE INS CO INC	0.335%	2	0.070%	4,708
		FORETHOUGHT LIFE INS CO	0.000%	0	0.037%	2,462
		FORT DEARBORN LIFE INS CO	0.000%	0	0.003%	193
0.0000	62324	FREEDOM LIFE INS CO OF AMER	0.000%	0	0.011%	726
		FUNERAL DIRECTORS LIFE INS CO	0.000%	0	0.003%	175
-		GARDEN STATE LIFE INS CO	0.168%	1	0.088%	5,899
0.0000	63665	GENERAL AMER LIFE INS CO	0.000%	0	0.245%	16,350
0.6452	65536	GENWORTH LIFE & ANN INS CO	0.838%	5	1.298%	86,715
		GENWORTH LIFE INS CO	0.503%	3	0.246%	16,451
		GENWORTH LIFE INS CO OF NY	0.000%	0	0.020%	1,309
0.0000	70939	GERBER LIFE INS CO	0.000%	0	2.133%	142,476
		GLOBE LIFE & ACCIDENT INS CO	3.518%	21	3.682%	245,991
		GOLDEN RULE INS CO	0.000%	0	0.046%	3,074
		GOVERNMENT PERSONNEL MUT LIFE INS CO	0.000%	0	0.094%	6,259
		GRANGE LIFE INS CO	0.000%	0	0.012%	815
		GREAT AMER LIFE ASSUR CO	0.000%	0	0.000%	1
-		GREAT AMER LIFE INS CO	0.000%	0	0.112%	7,485
		GREAT SOUTHERN LIFE INS CO	0.000%	0	0.127%	8,457
		GREAT W LIFE & ANN INS CO	0.168%	1	0.581%	38,803
		GREAT WESTERN INS CO	0.000%	0	0.001%	56
		GREAT WESTERN LIFE INS CO	0.000%	0	0.001%	1
0.0000		GUARANTEE TRUST LIFE INS CO	0.335%	2	0.347%	23,194

States selected for Index: FL Complaint Set used: Confirmed Complaints

Complaint Index	Cocode	Company Name	Complaint Share	Complaints	Market Share	Number of Policies
0.0000	64238	GUARANTY INCOME LIFE INS CO	0.000%	0	0.005%	340
0.0000	78778	GUARDIAN INS & ANN CO INC	0.000%	0	0.023%	1,558
0.2700	64246	GUARDIAN LIFE INS CO OF AMER	0.168%	1	0.620%	41,440
0.0000	64327	HARLEYSVILLE LIFE INS CO	0.000%	0	0.007%	500
66.7377	70815	HARTFORD LIFE & ACCIDENT INS CO	1.005%	6	0.015%	1,006
0.4500	71153	HARTFORD LIFE & ANN INS CO	0.168%	1	0.372%	24,867
0.0000	88072	HARTFORD LIFE INS CO	0.000%	0	0.525%	35,089
0.0000	92711	HCC LIFE INS CO	0.000%	0	0.000%	25
0.0000	66214	HEARTLAND NATL LIFE INS CO	0.000%	0	0.004%	288
0.0000	62421	HERITAGE UNION LIFE INS CO	0.000%	0	0.005%	359
0.0000	64505	HOMESTEADERS LIFE CO	0.000%	0	0.010%	694
0.0000	64513	HORACE MANN LIFE INS CO	0.000%	0	0.098%	6,580
4.1753	93777	HOUSEHOLD LIFE INS CO	0.168%	1	0.040%	2,680
0.0000	73288	HUMANA INS CO	0.000%	0	0.000%	15
0.0000	70580	HUMANADENTAL INS CO	0.000%	0	0.017%	1,126
0.0000	91693	IA AMER LIFE INS CO	0.000%	0	0.037%	2,498
0.0000	97764	IDEALIFE INS CO	0.000%	0	0.009%	589
0.0000	64580	ILLINOIS MUT LIFE INS CO	0.000%	0	0.063%	4,178
0.0000	64602	INDEPENDENCE LIFE & ANN CO	0.000%	0	0.001%	96
0.0000	81779	INDIVIDUAL ASSUR CO LIFE HLTH & ACC	0.000%	0	0.001%	66
0.0000	84514	INDUSTRIAL ALLIANCE PACIFIC INS & FI	0.000%	0	0.002%	132
4.2172	86509	ING LIFE INS & ANN CO	0.503%	3	0.119%	7,960
6.5265	80942	ING USA ANN & LIFE INS CO	0.335%	2	0.051%	3,429
0.0000	74780	INTEGRITY LIFE INS CO	0.000%	0	0.003%	232
0.0000	64831	INTRAMERICA LIFE INS CO	0.000%	0	0.017%	1,104
0.0000	64904	INVESTORS HERITAGE LIFE INS CO	0.000%	0	0.025%	1,658
0.0000	64939	INVESTORS INS CORP	0.000%	0	0.000%	17
0.0000	63487	INVESTORS LIFE INS CO N AMER	0.000%	0	0.038%	2,507
2.1766	65056	JACKSON NATL LIFE INS CO	2.848%	17	1.308%	87,396
0.0000	60140	JACKSON NATL LIFE INS CO OF NY	0.000%	0	0.000%	33
3.3352	64017	JEFFERSON NATL LIFE INS CO	0.168%	1	0.050%	3,355
0.0000		JOHN ALDEN LIFE INS CO	0.000%	0	0.013%	886
37.1751	93610	JOHN HANCOCK LIFE & HLTH INS CO	0.168%	1	0.005%	301
1.7010		JOHN HANCOCK LIFE INS CO	0.838%	5	0.492%	32,892
1.0154	65838	JOHN HANCOCK LIFE INS CO (USA)	0.335%	2	0.330%	22,039
0.0000		JOHN HANCOCK LIFE INS CO OF NY	0.000%	0	0.001%	81
1.3984		JOHN HANCOCK VARIABLE LIFE INS CO	0.503%	3	0.359%	24,006
1.4052		KANSAS CITY LIFE INS CO	0.168%	1	0.119%	7,963
0.0000	90557	KEMPER INVESTORS LIFE INS CO	0.000%	0	0.008%	555
3.3877		LAFAYETTE LIFE INS CO	0.168%	1	0.049%	3,303
1.0111		LIBERTY BANKERS LIFE INS CO	0.168%	1	0.166%	11,067
0.0000		LIBERTY LIFE ASSUR CO OF BOSTON	0.000%	0	0.144%	9,637
1.9902		LIBERTY LIFE INS CO	0.335%	2	0.168%	11,245
1.4091		LIBERTY NATL LIFE INS CO	3.853%	23	2.734%	182,647
0.0000		LIFE INS CO OF AL	0.000%	0	0.005%	318
0.0000		LIFE INS CO OF BOSTON & NY	0.000%	0	0.004%	274
167.0103		LIFE INS CO OF N AMER	0.168%	1	0.001%	67
1.1612		LIFE INS CO OF THE SOUTHWEST	0.168%	1	0.144%	9,636
0.0000		LIFE OF AMER INS CO	0.000%	0	0.000%	1
0.0000		LIFESECURE INS CO	0.000%	0	0.027%	1,798
0.3334		LINCOLN BENEFIT LIFE CO	0.335%	2	1.005%	67,121
3.7774		LINCOLN HERITAGE LIFE INS CO	0.670%	4	0.177%	11,849
13.9930		LINCOLN LIFE & ANN CO OF NY	0.503%	3	0.036%	2,399
1.0513	65676	LINCOLN NATL LIFE INS CO	1.173%	7	1.115%	74,509

States selected for Index: FL Complaint Set used: Confirmed Complaints

Complaint Index	Cocode	Database: DSS Company Name		Complaints	Market Share	Number of Policies
0.0000		LONGEVITY INS CO	0.000%	0	0.001%	38
1.9323		LOYAL AMER LIFE INS CO	0.168%	1	0.087%	5,791
0.0000		MADISON NATL LIFE INS CO INC	0.000%	0	0.047%	3,150
0.0000		MAGNA INS CO	0.000%	0	0.000%	14
0.0000		MANHATTAN LIFE INS CO	0.000%	0	0.019%	1,236
0.0000		MANHATTAN NATL LIFE INS CO	0.000%	0	0.032%	2,131
0.1477		MASSACHUSETTS MUT LIFE INS CO	0.168%	1	1.134%	75,753
0.0000		MEGA LIFE & HLTH INS CO THE	0.000%	0	0.029%	1,962
0.0000		MEMBERS LIFE INS CO	0.000%	0	0.002%	135
0.0000		MERIT LIFE INS CO	0.000%	0	0.086%	5,734
0.0000		MERRILL LYNCH LIFE INS CO	0.000%	0	0.055%	3,681
0.5224		METLIFE INS CO OF CT	0.168%	1	0.321%	21,422
0.0000		METLIFE INVESTORS INS CO	0.000%	0	0.004%	297
0.0000		METLIFE INVESTORS USA INS CO	0.000%	0	0.298%	19,901
0.7811		METROPOLITAN LIFE INS CO	4.020%	24	5.147%	343,826
1.0526		METROPOLITAN TOWER LIFE INS CO	0.335%	2	0.318%	21,261
2.5039		MID WEST NATL LIFE INS CO OF TN	0.168%	1	0.067%	4,469
1.8536		MIDLAND NATL LIFE INS CO	1.173%	7	0.633%	42,257
0.0000		MIDWESTERN UNITED LIFE INS CO	0.000%	0	0.013%	840
3.3670		MINNESOTA LIFE INS CO	0.503%	3	0.149%	9,970
0.0000		ML LIFE INS CO OF NY	0.000%	0	0.003%	173
0.0000		MML BAY STATE LIFE INS CO	0.000%	0	0.038%	2,516
0.0000		MOLINA HLTHCARE INS CO	0.000%	0	0.002%	106
0.0000		MONARCH LIFE INS CO	0.000%	0	0.005%	339
0.0000		MONITOR LIFE INS CO OF NY	0.000%	0	0.001%	83
1.3396		MONUMENTAL LIFE INS CO	3.518%	21	2.626%	175,411
0.0000		MONY LIFE INS CO	0.000%	0	0.368%	24,587
1.2451		MONY LIFE INS CO OF AMER	0.168%	1	0.135%	8,987
0.0000		MOTORISTS LIFE INS CO	0.000%	0	0.019%	1,294
2.6516		MTL INS CO	0.168%	1	0.063%	4,220
0.0000		MUTUAL OF AMER LIFE INS CO	0.000%	0	0.004%	271
0.0000		MUTUAL SAVINGS LIFE INS CO	0.000%	0	0.031%	2,085
0.4805		NATIONAL BENEFIT LIFE INS CO	0.168%	1	0.349%	23,288
0.0000	66540	NATIONAL FARMERS UNION LIFE INS CO	0.000%	0	0.011%	748
0.0000		NATIONAL FOUND LIFE INS CO	0.000%	0	0.001%	81
0.0000	66583	NATIONAL GUARDIAN LIFE INS CO	0.000%	0	0.182%	12,137
0.0000	75264	NATIONAL INTEGRITY LIFE INS CO	0.000%	0	0.001%	82
0.0000		NATIONAL LIFE INS CO	0.000%	0	0.183%	12,230
0.0000		NATIONAL LIFE INS CO	0.000%	0	0.004%	292
0.0000	66702	NATIONAL MASONIC PROVIDENT ASSOC	0.000%	0	0.000%	1
0.0000		NATIONAL SECURITY INS CO	0.000%	0	0.020%	1,339
3.3352		NATIONAL STATES INS CO	0.168%	1	0.050%	3,355
0.0000	87963	NATIONAL TEACHERS ASSOC LIFE INS CO	0.000%	0	0.002%	103
0.0000		NATIONAL WESTERN LIFE INS CO	0.000%	0	0.038%	2,526
0.0000		NATIONWIDE LIFE & ANN CO OF AMER	0.000%	0	0.010%	687
0.0000	92657	NATIONWIDE LIFE & ANN INS CO	0.000%	0	0.058%	3,890
0.3258		NATIONWIDE LIFE INS CO	0.168%	1	0.514%	34,343
0.0000		NATIONWIDE LIFE INS CO OF AMER	0.000%	0	0.167%	11,123
0.0000		NEW ENGLAND LIFE INS CO	0.000%	0	0.181%	12,095
0.0000		NEW ERA LIFE INS CO	0.000%	0	0.003%	216
0.0000		NEW ERA LIFE INS CO OF MIDWEST	0.000%	0	0.000%	3
2.0349		NEW YORK LIFE INS & ANN CORP	0.670%	4	0.329%	21,996
0.8226		NEW YORK LIFE INS CO	1.675%	10	2.036%	136,034
0.4938		NORTH AMER CO LIFE & HLTH INS	0.168%	1	0.339%	22,662
21.1230			2.2370		3.22276	,

States selected for Index: FL
Complaint Set used: Confirmed Complaints

Complaint Index	Cocode	Company Name		Complaints	Market Share	Number of Policies
0.0000		NORTH CAROLINA MUT LIFE INS CO	0.000%	0	0.001%	55
0.0000		NORTH COAST LIFE INS CO	0.000%	0	0.001%	38
0.0485		NORTHWESTERN MUT LIFE INS CO	0.168%	1	3.457%	230,916
0.0000		NYLIFE INS CO OF AZ	0.000%	0	0.061%	4,094
2.8959		OCCIDENTAL LIFE INS CO OF NC	0.168%	1	0.058%	3,864
0.0000		OHIO NATL LIFE ASSUR CORP	0.000%	0	0.171%	11,438
0.0000		OHIO NATL LIFE INS CO	0.000%	0	0.042%	2,838
3.3377		OHIO STATE LIFE INS CO	0.335%	2	0.100%	6,705
0.0000		OLD AMER INS CO	0.000%	0	0.045%	3,023
0.0000		OLD REPUBLIC LIFE INS CO	0.000%	0	0.060%	3,976
0.0000		OLD UNITED LIFE INS CO	0.000%	0	0.000%	6
1.4611		OM FIN LIFE INS CO	1.173%	7	0.803%	53,610
0.0000		OXFORD LIFE INS CO	0.000%	0	0.008%	524
0.0000		OZARK NATL LIFE INS CO	0.000%	0	0.021%	1,370
1.1759		PACIFIC LIFE INS CO	0.335%	2	0.285%	19,031
0.0000		PACIFIC UNION ASSUR CO	0.000%	0	0.000%	2
3.1654		PAN AMER ASSUR CO	0.168%	1	0.053%	3,535
4.4071		PAN AMER LIFE INS CO	0.168%	1	0.038%	2,539
0.0000		PARK AVENUE LIFE INS CO	0.000%	0	0.003%	2,339
0.0000		PAUL REVERE LIFE INS CO	0.000%	0	0.003%	1,786
0.0000		PAUL REVERE VARIABLE ANN INS CO	0.000%	0	0.002%	137
0.0000		PEKIN LIFE INS CO	0.000%	0	0.002%	2,440
0.0000		PENN INS & ANN CO	0.000%	0	0.009%	614
1.5657		PENN MUT LIFE INS CO	0.335%	2	0.214%	14,294
0.0000		PENN TREATY NTWRK AMER INS CO	0.000%	0	0.214%	41
20.8958		PENNSYLVANIA LIFE INS CO	0.335%	2	0.001%	1,071
0.0000		PERICO LIFE INS CO	0.000%	0	0.010%	1,071
0.0000		PHARMACISTS LIFE INS CO	0.000%	0	0.000%	21
0.0000		PHILADELPHIA AMER LIFE INS CO	0.000%	0	0.000%	10
0.0000		PHILADELPHIA AIVIER LIFE INS CO	0.000%	0	0.006%	411
0.0000		PHL VARIABLE INS CO	0.000%	0	0.064%	4,253
0.0000		PHOENIX LIFE & ANN CO	0.000%	0	0.012%	804
0.0000		PHOENIX LIFE INS CO	0.000%	0	0.012%	22,234
0.9719		PHYSICIANS LIFE INS CO	0.335%	2	0.345%	23,027
0.0000		PIONEER AMER INS CO	0.000%	0	0.010%	654
0.0000		PIONEER MUT LIFE INS CO	0.000%	0	0.010%	312
0.0000		PIONEER SECURITY LIFE INS CO	0.000%	0	0.003%	949
0.0000		PRESIDENTIAL LIFE INS CO	0.000%	0	0.014%	
0.4941		PRIMERICA LIFE INS CO	1.005%	6	2.034%	1,453
						135,876
0.3658		PRINCIPAL LIFE INS CO PROFESSIONAL INS CO	0.168%	1	0.458% 0.130%	30,593
1.2906			0.168%	1		8,670
26.9631		PROTECTIVE LIFE INS CO	0.168%	1 4	0.006%	415
0.3939		PROTECTIVE LIFE INS CO. OF NY	0.670%		1.701%	113,619
0.0000		PROTECTIVE LIFE INS CO OF NY	0.000%	0	0.005%	319
0.0000		PROVIDENT AMER LIFE & HLTH INS CO	0.000%	0	0.000%	2 222
0.1429		PROVIDENT LIFE & ACCIDENT INS CO	0.168%	1	1.173%	78,332
0.0000		PROVIDENT LIFE & CAS INS CO	0.000%	0	0.000%	1 54 000
0.0000		PRUCO LIFE INS CO	0.000%	0	0.822%	54,900
58.5848		PRUDENTIAL ANN LIFE ASSUR CORP	0.168%	1	0.003%	191
0.8851		PRUDENTIAL INS CO OF AMER	5.025%	30	5.677%	379,260
0.0000		PYRAMID LIFE INS CO	0.000%	0	0.021%	1,435
1.1459		REASSURE AMER LIFE INS CO	1.340%	8	1.169%	78,120
0.0000		RELIABLE LIFE INS CO	0.000%	0	0.005%	352
11.3755	68381	RELIANCE STANDARD LIFE INS CO	0.503%	3	0.044%	2,951

States selected for Index: FL
Complaint Set used: Confirmed Complaints

Complaint Index	Cocode	Company Name	Complaint Share	Complaints	Market Share	Number of Policies
0.9540	67105	RELIASTAR LIFE INS CO	0.838%	5	0.878%	58,644
1.0375	61360	RELIASTAR LIFE INS CO OF NY	0.168%	1	0.161%	10,785
0.0000	68462	RESERVE NATL INS CO	0.000%	0	0.001%	39
0.3763	65005	RIVERSOURCE LIFE INS CO	0.168%	1	0.445%	29,733
0.0000		RIVERSOURCE LIFE INS CO OF NY	0.000%	0	0.011%	708
0.0000	60183	S USA LIFE INS CO INC	0.000%	0	0.005%	350
37.1751	60445	SAGICOR LIFE INS CO	0.168%	1	0.005%	301
0.0000	93742	SECURIAN LIFE INS CO	0.000%	0	0.000%	11
0.0000	68675	SECURITY BENEFIT LIFE INS CO	0.000%	0	0.073%	4,894
0.0000		SECURITY LIFE INS CO OF AMER	0.000%	0	0.012%	792
0.0000	68713	SECURITY LIFE OF DENVER INS CO	0.000%	0	0.202%	13,463
0.0000		SECURITY MUT LIFE INS CO OF NY	0.000%	0	0.105%	6,994
0.0000	69485	SECURITY NATL LIFE INS CO	0.000%	0	0.084%	5,580
0.0000	78662	SENIOR LIFE INS CO	0.000%	0	0.017%	1,128
0.0000	77119	SENTINEL AMER LIFE INS CO	0.000%	0	0.001%	93
0.0000	68802	SENTINEL SECURITY LIFE INS CO	0.000%	0	0.001%	63
0.0000	68810	SENTRY LIFE INS CO	0.000%	0	0.025%	1,692
0.0000	68829	SENTRY LIFE INS CO OF NY	0.000%	0	0.001%	39
0.0000	97241	SETTLERS LIFE INS CO	0.000%	0	0.008%	547
0.0000	65757	SHELTER LIFE INS CO	0.000%	0	0.012%	786
2.0098		SHENANDOAH LIFE INS CO	0.503%	3	0.250%	16,703
0.3767		SOUTHERN FARM BUREAU LIFE INS CO	0.335%	2	0.889%	59,403
0.0000		SOUTHERN FINANCIAL LIFE INS CO	0.000%	0	0.000%	28
0.0000	88323	SOUTHERN LIFE & HLTH INS CO	0.000%	0	0.055%	3,679
0.0000		SOUTHLAND NATL INS CORP	0.000%	0	0.020%	1,352
70.5974	69019	STANDARD INS CO	0.335%	2	0.005%	317
0.0000		STANDARD LIFE & ACCIDENT INS CO	0.000%	0	0.021%	1,414
0.0000		STANDARD LIFE & CAS INS CO	0.000%	0	0.002%	123
0.0000		STANDARD LIFE INS CO OF IN	0.000%	0	0.020%	1,350
0.0000		STANDARD LIFE INS CO OF NY	0.000%	0	0.000%	1
0.0000		STANDARD SECURITY LIFE INS CO OF NY	0.000%	0	0.005%	301
3.9722		STARMOUNT LIFE INS CO	0.168%	1	0.042%	2,817
0.0000		STATE FARM LIFE & ACCIDENT ASR CO	0.000%	0	0.074%	4,920
0.1130		STATE FARM LIFE INS CO	0.670%	4	5.929%	396,073
0.0000		STATE LIFE INS CO	0.000%	0	0.026%	1,711
3.5704		STATE MUT INS CO	0.168%	1	0.047%	3,134
0.0000		STERLING INVESTORS LIFE INS CO	0.000%	0	0.008%	539
3.1551		STONEBRIDGE LIFE INS CO	1.173%	7	0.372%	24,826
0.0000		SUN LIFE ASSUR CO OF CANADA US	0.000%	0	0.042%	2,815
0.0000		SUNAMERICA ANN & LIFE ASSUR CO	0.000%	0	0.043%	2,845
0.0000		SUNAMERICA LIFE INS CO	0.000%	0	0.009%	577
0.0000		SUNSET LIFE INS CO OF AMER	0.000%	0	0.008%	526
0.0000		SURETY LIFE INS CO	0.000%	0	0.060%	4,022
0.0000		SYMETRA LIFE INS CO	0.000%	0	0.252%	16,830
0.0000		SYMETRA NATL LIFE INS CO	0.000%	0	0.002%	132
0.0000		TEACHERS INS & ANN ASSOC OF AMER	0.000%	0	0.063%	4,217
0.0000		TEACHERS PROTECTIVE MUT LIFE INS CO	0.000%	0	0.000%	25
0.0000		TEXAS LIFE INS CO	0.000%	0	0.174%	11,602
0.0000		THE SAVINGS BANK LIFE INS CO OF MA	0.000%	0	0.201%	13,428
0.0000		THRIVENT LIFE INS CO	0.000%	0	0.004%	244
0.0000		TIAA CREF LIFE INS CO	0.000%	0	0.024%	1,603
2.2487		TIME INS CO	0.168%	1	0.074%	4,976
0.0000		TOWER LIFE INS CO	0.000%	0	0.000%	21
0.0000	69566	TRANS WORLD ASSUR CO	0.000%	0	0.036%	2,402

States selected for Index: FL Complaint Set used: Confirmed Complaints

Complaint Index	Cocode	Company Name	Complaint Share	Complaints	Market Share	Number of Policies
0.0000	71986	TRANSAM ASSUR CO	0.000%	0	0.000%	4
0.0000	70688	TRANSAMERICA FINANCIAL LIFE INS CO	0.000%	0	0.031%	2,041
0.1340	86231	TRANSAMERICA LIFE INS CO	0.168%	1	1.250%	83,507
0.0000	61425	TRUSTMARK INS CO	0.000%	0	0.021%	1,381
0.0000	80314	UNICARE LIFE & HLTH INS CO	0.000%	0	0.000%	6
0.0000	11121	UNIFIED LIFE INS CO	0.000%	0	0.014%	917
0.0000	69701	UNION BANKERS INS CO	0.000%	0	0.040%	2,675
0.0000	80837	UNION CENTRAL LIFE INS CO	0.000%	0	0.174%	11,644
4.3472	62596	UNION FIDELITY LIFE INS CO	0.168%	1	0.039%	2,574
0.0000	69744	UNION LABOR LIFE INS CO	0.000%	0	0.007%	500
0.0000	69779	UNION NATL LIFE INS CO	0.000%	0	0.017%	1,136
0.7081	70408	UNION SECURITY INS CO	0.168%	1	0.237%	15,803
0.0000	92916	UNITED AMER INS CO	0.000%	0	0.138%	9,241
0.0000	87645	UNITED FIDELITY LIFE INS CO	0.000%	0	0.028%	1,901
0.0000	63983	UNITED HERITAGE LIFE INS CO	0.000%	0	0.002%	112
0.0000	69922	UNITED HOME LIFE INS CO	0.000%	0	0.034%	2,301
2.8111	69930	UNITED INS CO OF AMER	5.193%	31	1.847%	123,396
1.6107	94099	UNITED INVESTORS LIFE INS CO	0.168%	1	0.104%	6,947
0.0000	69973	UNITED LIFE INS CO	0.000%	0	0.001%	52
0.0000	92703	UNITED NATL LIFE INS CO OF AMER	0.000%	0	0.000%	19
0.4961	69868	UNITED OF OMAHA LIFE INS CO	0.838%	5	1.688%	112,784
0.0000	42129	UNITED SECURITY ASSUR CO OF PA	0.000%	0	0.000%	24
0.0000	70106	UNITED STATES LIFE INS CO IN NYC	0.000%	0	0.131%	8,737
0.0000	63479	UNITED TEACHER ASSOC INS CO	0.000%	0	0.014%	941
0.0000	72850	UNITED WORLD LIFE INS CO	0.000%	0	0.053%	3,539
0.0000	79413	UNITEDHEALTHCARE INS CO	0.000%	0	0.000%	4
1.1349	63819	UNITY FINANCIAL LIFE INS CO	0.168%	1	0.148%	9,860
0.0000	70114	UNITY MUT LIFE INS CO	0.000%	0	0.023%	1,535
7.7760		UNIVERSAL GUAR LIFE INS CO	0.168%	1	0.022%	1,439
0.0000	70173	UNIVERSAL UNDERWRITERS LIFE INS CO	0.000%	0	0.007%	460
0.0000	62235	UNUM LIFE INS CO OF AMER	0.000%	0	0.037%	2,457
13.0874	80705	US BR GREAT WEST LIFE ASSUR CO	0.168%	1	0.013%	855
0.8803	80802	US BR SUNLIFE ASSUR CO OF CANADA	0.168%	1	0.190%	12,711
0.0000	84654	US BRANCH ASSUMPTION MUT LIFE INS CO	0.000%	0	0.001%	47
0.0000	80659	US BUSINESS OF CANADA LIFE ASSUR CO	0.000%	0	0.019%	1,294
0.0000	80675	US BUSINESS OF CROWN LIFE INS CO	0.000%	0	0.018%	1,207
1.2296	84530	US FINANCIAL LIFE INS CO	0.168%	1	0.136%	9,100
0.0000	70955	USA LIFE ONE INS CO OF IN	0.000%	0	0.003%	174
0.1760	69663	USAA LIFE INS CO	0.168%	1	0.952%	63,564
0.0000	60228	USAA LIFE INS CO OF NY	0.000%	0	0.006%	
0.0000		VANTISLIFE INS CO	0.000%	0	0.029%	1,925
16.8266	70319	WASHINGTON NATL INS CO	2.010%	12	0.119%	7,980
0.3251	70335	WEST COAST LIFE INS CO	0.168%	1	0.515%	34,415
0.7234	70483	WESTERN & SOUTHERN LIFE INS CO	0.503%	3	0.695%	46,406
43.5397	70432	WESTERN NATL LIFE INS CO	0.168%	1	0.004%	257
1.4399		WESTERN RESERVE LIFE ASSUR CO OF OH	0.335%	2	0.233%	15,542
2.1402		WESTERN SOUTHERN LIFE ASSUR CO	0.503%	3	0.235%	15,685
0.0000		WESTERN UNITED LIFE ASSUR CO	0.000%	0	0.000%	9
0.0000		WILLIAM PENN LIFE INS CO OF NY	0.000%	0	0.062%	4,113
0.0000		WILTON REASSUR LIFE CO OF NY	0.000%	0	0.059%	3,966
0.0000		WORLD INS CO	0.000%	0	0.008%	562
0.0000		WORLD SERV LIFE INS CO	0.000%	0	0.000%	15
0.0000		ZALE LIFE INS CO	0.000%	0	0.000%	21
3.3330	0_0	+-	1 0.00070		3.00070	

Premiums Year: 2009 Total Premiums for Index: \$6,054,133,279

Complaint Index	Cocode	Company Name	Complaint Share	Complaints	Market Share	Premiums
0.0000		5 STAR LIFE INS CO	0.000%	0	0.008%	\$476,192
2.4033		AAA LIFE INS CO	0.168%	1	0.070%	\$4,361,221
0.0000		ABILITY INS CO	0.000%	0	0.002%	\$151,998
0.0000		ACACIA LIFE INS CO	0.000%	0	0.037%	\$2,345,464
11.9356		AETNA LIFE INS CO	0.503%	3	0.042%	\$2,634,419
0.0000		AGL LIFE ASSUR CO	0.000%	0	0.080%	\$4,977,385
8.1711		AIG LIFE INS CO	0.670%	4	0.082%	\$5,130,855
0.0000		ALFA LIFE INS CORP	0.000%	0	0.000%	\$6,543
0.0000		ALL SAVERS INS CO	0.000%	0	0.000%	\$205
0.0000		ALLIANZ LIFE INS CO OF N AMER	0.000%	0	0.461%	\$28,852,806
2.0023		ALLSTATE LIFE INS CO	1.508%	9	0.753%	\$47,112,067
0.0000		ALLSTATE LIFE INS CO OF NY	0.000%	0	0.039%	\$2,432,813
0.0000		ALTA HLTH & LIFE INS CO	0.000%	0	0.000%	\$7,194
0.0000		AMERICAN AMICABLE LIFE INS CO OF TX	0.000%	0	0.031%	\$1,955,716
1.4472		AMERICAN BANKERS LIFE ASSUR CO OF FL	0.335%	2	0.231%	\$14,484,751
0.0000		AMERICAN CAPITOL INS CO	0.000%	0	0.001%	\$75,465
0.0000		AMERICAN COMM MUT INS CO	0.000%	0	0.0001%	\$4,405
19.3072		AMERICAN EQUITY INVEST LIFE INS CO	0.168%	1	0.009%	\$542,863
2.6807		AMERICAN FAMILY LIFE ASSUR CO OF COL	0.503%	3	0.187%	\$11,729,682
0.0000		AMERICAN FAMILY LIFE INS CO	0.000%	0	0.022%	\$1,356,285
1.9197		AMERICAN FIDELITY ASSUR CO	0.168%	1	0.022%	\$5,459,802
0.0000		AMERICAN FIDELITY LIFE INS CO	0.000%	0	0.022%	\$1,372,610
0.0000		AMERICAN FIBERTY EITE INS CO	0.000%	0	0.000%	\$1,372,010
8.8400		AMERICAN GEN LIFE & ACC INS CO	9.715%	58	1.099%	\$68,768,057
0.3452		AMERICAN GEN LIFE INS CO	1.340%	8	3.882%	\$242,905,592
2.0980		AMERICAN HERITAGE LIFE INS CO	0.670%	4	0.319%	\$19,983,627
0.0000		AMERICAN HERITAGE LIFE INS CO	0.000%	0	0.001%	\$19,983,027
0.0000		AMERICAN HOME LIFE INS CO	0.000%	0	0.001%	\$147,428
1.1366		AMERICAN INCOME LIFE INS CO	0.335%	2	0.295%	\$18,442,457
16.1583		AMERICAN INTL LIFE ASSUR CO OF NY	0.168%	1	0.293%	\$648,656
0.0000		AMERICAN INVESTORS LIFE INS CO	0.000%	0	0.000%	\$14,331
0.0000		AMERICAN MEMORIAL LIFE INS CO	0.000%	0	0.000%	\$763,371
2.2539		AMERICAN NATL INS CO	1.173%	7	0.520%	\$32,551,763
48.3002		AMERICAN NATL LIFE INS CO OF TX	0.168%	1	0.003%	\$217,000
0.0000		AMERICAN PIONEER LIFE INS CO	0.000%	0	0.042%	\$2,641,570
0.0000		AMERICAN PROGRESSIVE L&H INS OF NY	0.000%	0	0.042%	\$116,829
0.0000		AMERICAN PUBLIC LIFE INS CO	0.000%	0	0.002%	\$38,036
0.0000			0.000%	0	0.001%	. ,
0.0000		AMERICAN REPUBLIC INS CO AMERICAN SAVINGS LIFE INS CO	0.000%	0	0.007%	\$409,548 \$610
				_		
0.0000		AMERICAN UNDERWRITERS LIFE INS CO AMERICAN UNITED LIFE INS CO	0.000% 0.168%	0		\$9,405
1.9372 2.7247			0.168%	4	0.086% 0.246%	\$5,410,407
0.0000		AMERICO FIN LIFE & ANN INS CO AMERITAS LIFE INS CORP	0.000%	0	0.246%	\$15,386,928
0.0000		AMICA LIFE INS CORP	0.000%	0	0.117%	\$7,303,211
0.0000						\$3,367,504
0.0000		ANTHEM LIFE INS CO ASSURITY LIFE INS CO	0.000% 0.000%	0	0.003% 0.061%	\$189,582 \$3,787,523
0.0000		ATLANTA LIFE INS CO ATLANTIC COAST LIFE INS CO	0.000%	0	0.003%	\$157,700
0.0000			0.000%	0	0.000%	\$7,813
8.1291		AUTO CLUB LIFE INS CO	0.335%	2	0.041%	\$2,578,686
0.0000		AUTO CLUB LIFE INS CO	0.000%	0	0.004%	\$225,841
0.0000		AUTO OWNERS LIFE INS CO	0.000%	0	0.083%	\$5,188,054
0.1838		AVIVA LIFE & ANN CO OF NIV	0.168%	1	0.911%	\$57,022,820
0.0000		AVIVA LIFE & ANN CO OF NY	0.000%	0	0.042%	\$2,637,367
0.0000	02880	AXA EQUITABLE LIFE & ANN CO	0.000%	0	0.038%	\$2,385,955

Premiums Year: 2009 Total Premiums for Index: \$6,054,133,279

Complaint Index	Cocode	Company Name	Complaint Share	Complaints	Market Share	Premiums
0.2338		AXA EQUITABLE LIFE INS CO	0.670%	4	2.866%	\$179,355,985
42.9072		BALBOA LIFE INS CO	0.168%	1	0.004%	\$244,275
0.0000		BALTIMORE LIFE INS CO	0.000%	0	0.028%	\$1,728,786
0.0000		BANKERS FIDELITY LIFE INS CO	0.000%	0	0.015%	\$941,189
12.6220		BANKERS LIFE & CAS CO	4.188%	25	0.332%	\$20,759,687
23395.4269		BANKERS LIFE INS CO	0.168%	1	0.000%	\$448
0.0000		BANKERS LIFE INS CO OF AMER	0.000%	0	0.000%	\$579
0.9556		BANNER LIFE INS CO	0.670%	4	0.701%	\$43,870,868
0.0000		BCS LIFE INS CO	0.000%	0	0.000%	\$1,341
0.0000		BENEFICIAL LIFE INS CO	0.000%	0	0.006%	\$365,948
0.0000		BERKLEY LIFE & HLTH INS CO	0.000%	0	0.000%	\$1,360
0.0000		BERKSHIRE LIFE INS CO OF AMER	0.000%	0	0.000%	\$1,106,362
34.6702		BEST MERIDIAN INS CO	0.168%	1	0.005%	\$302,310
0.0000		BOSTON MUT LIFE INS CO	0.000%	0	0.063%	\$3,933,931
0.0000		BROKERS NATL LIFE ASSUR CO	0.000%	0	0.003%	\$14,833
				0		
0.0000		BROOKE LIFE INS CO BUPA INS CO	0.000%	0	0.000%	\$1,059
0.0000			0.000%		0.000%	\$5,505
0.0000		CANADA LIFE INS CO OF AMER CELTIC INS CO	0.000%	0	0.000%	\$2,485
0.0000		CENTRAL RESERVE LIFE INS CO	0.000%	0		\$16,511
0.0000		CENTRAL RESERVE LIFE INS CO	0.000%		0.000%	\$6,261
		CENTRAL SECORITY LIFE INS CO		0		\$21,422
0.0000			0.000%	0	0.004%	\$249,540
0.0000		CENTRAL UNITED LIFE INS CO	0.000%	_	0.003%	\$178,587
0.0000		CHEROKEE NATL LIFE INS CO	0.000%	0	0.000%	\$323
0.0000		CHESAPEAKE LIFE INS CO	0.000%	0	0.043%	\$2,711,961
0.0000		CHRISTIAN FIDELITY LIFE INS CO	0.000%	0	0.000%	\$585
0.0000		CHURCH LIFE INS CORP	0.000%	0	0.001%	\$88,694
0.0000		CICA LIFE INS CO OF AMER	0.000%	0	0.006%	\$381,805
2.1391		CINCINNATI LIFE INS CO	0.168%	1	0.078%	\$4,899,890
0.0000		CITIZENS NATL LIFE INS CO	0.000%	0	0.000%	\$1,149
0.0000		CITIZENS SECURITY LIFE INS CO	0.000%	0	0.008%	\$483,519
0.0000		CM LIFE INS CO	0.000%	0	0.614%	\$38,395,967
0.0000		COLONIAL AMER LIFE INS CO	0.000%	0	0.000%	\$25,441
1.1242		COLONIAL LIFE & ACCIDENT INS CO	0.335%	2	0.298%	\$18,647,237
3.6855		COLONIAL PENN LIFE INS CO	0.335%	2	0.091%	\$5,687,717
3.4185		COLORADO BANKERS LIFE INS CO	0.168%	1	0.049%	\$3,066,055
0.0000		COLUMBIAN LIFE INS CO	0.000%	0	0.088%	\$5,518,381
0.0000		COLUMBIAN MUT LIFE INS CO	0.000%	0	0.040%	\$2,475,004
0.0000		COLUMBUS LIFE INS CO	0.000%	0	0.262%	\$16,418,315
3.7287		COMBINED INS CO OF AMER	0.168%	1	0.045%	\$2,810,931
0.0000		COMBINED LIFE INS CO OF NY	0.000%	0	0.003%	\$193,717
0.0000		COMMONWEALTH ANN & LIFE INS CO	0.000%	0	0.105%	\$6,590,755
0.0000		COMPANION LIFE INS CO	0.000%	0	0.000%	\$21,613
0.0000		COMPBENEFITS INS CO	0.000%	0	0.003%	\$170,140
0.0000		CONCORD HERITAGE LIFE INS CO INC	0.000%	0	0.001%	\$73,472
1.7797		CONNECTICUT GEN LIFE INS CO	0.335%	2	0.188%	\$11,778,411
0.0000		CONSECO HLTH INS CO	0.000%	0	0.001%	\$32,022
26.3588		CONSECO INS CO	1.005%	6	0.038%	\$2,385,800
11.6264		CONSECO LIFE INS CO	3.518%	21	0.303%	\$18,931,433
0.0000		CONSECO LIFE INS CO OF TX	0.000%	0	0.000%	\$261
0.0000		CONSTITUTION LIFE INS CO	0.000%	0	0.013%	\$803,930
4.2438		CONTINENTAL ASSUR CO	0.168%	1	0.039%	\$2,469,747
0.0000	71404	CONTINENTAL GEN INS CO	0.000%	0	0.007%	\$437,178
0.0000	68500	CONTINENTAL LIFE INS CO BRENTWOOD	0.000%	0	0.007%	\$407,147

Premiums Year: 2009 Total Premiums for Index: \$6,054,133,279

Complaint Index	Cocode	Database: DS Company Name	Complaint Share	Complaints	Markot Sharo	Premiums
1.7993		COTTON STATES LIFE INS CO	0.168%	Complaints	0.093%	\$5,825,287
0.0000		COUNTRY INVESTORS LIFE ASSUR CO	0.000%	0	0.093%	\$3,823,287
0.0000		COUNTRY INVESTORS LIFE ASSUR CO	0.000%	0	0.002%	\$1,413,438
0.9993		CUNA MUT INS SOCIETY	0.168%	1	0.168%	\$10,488,232
0.0000		DALLAS GEN LIFE INS CO	0.000%	0	0.000%	\$1,425
0.0000		DELAWARE AMER LIFE INS CO	0.000%	0	0.004%	\$257,994
0.0000		DIRECT GEN LIFE INS CO	0.000%	0	0.121%	\$7,594,545
0.0000		DIRECT LIFE INS CO	0.000%	0	0.006%	\$356,576
0.0000		EMC NATL LIFE CO	0.000%	0	0.017%	\$1,055,589
0.0000		EMPLOYEES LIFE CO MUT	0.000%	0	0.014%	\$892,447
0.0000		EQUITABLE LIFE & CAS INS CO	0.000%	0	0.000%	\$14,875
0.0000		EQUITRUST LIFE INS CO	0.000%	0	0.003%	\$192,181
0.0000		ERIE FAMILY LIFE INS CO	0.000%	0	0.009%	\$544,390
0.0000		FAMILY HERITAGE LIFE INS CO OF AMER	0.000%	0	0.000%	\$6,985
0.0000		FAMILY LIFE INS CO	0.000%	0	0.013%	\$811,442
0.0000		FAMILY SERV LIFE INS CO	0.000%	0	0.000%	\$882
0.0000		FARM BUREAU LIFE INS CO	0.000%	0	0.006%	\$393,648
0.0000		FARMERS NEW WORLD LIFE INS CO	0.000%	0	0.005%	\$2,831,390
0.0000		FEDERAL LIFE INS CO	0.000%	0	0.043%	\$2,831,390
0.0000		FEDERATED LIFE INS CO	0.000%	0	0.011%	\$5,138,783
0.0000		FIDELITY INVESTMENTS LIFE INS CO	0.000%	0	0.032%	\$955,627
0.0000		FIDELITY LIFE ASSN A LEGAL RESERVE L	0.000%	0	0.013%	\$4,108,658
0.0000		FIDELITY SECURITY LIFE INS CO	0.000%	0	0.000%	\$1,116,305
0.0000		FINANCIAL ASSUR LIFE INS CO	0.000%	0	0.000%	\$1,110,303
20.6105		FIRST ALLMERICA FIN LIFE INS CO	0.335%	2	0.000%	\$1,017,067
0.0000		FIRST AMERITAS LIFE INS CORP OF NY	0.000%	0	0.016%	\$1,017,067
0.0000		FIRST CENTRAL NATL LIFE INS CO NY	0.000%	0	0.000%	\$15,176
0.0000		FIRST GREAT W LIFE & ANN INS CO	0.000%	0	0.006%	\$375,896
0.0000		FIRST HLTH LIFE & HLTH INS CO	0.000%	0	0.000%	\$85,539
0.0000		FIRST INVESTORS LIFE INS CO	0.000%	0	0.001%	\$2,138,101
0.0000		FIRST LIFE AMER CORP	0.000%	0	0.000%	\$2,138,101
0.0000		FIRST METLIFE INVESTORS INS CO	0.000%	0	0.000%	\$59,398
2.2095		FIRST PENN PACIFIC LIFE INS CO	0.335%	2	0.001%	\$9,487,339
0.0000		FIRST SECURITY BENEFIT LIFE & ANN	0.000%	0	0.000%	\$22
0.0000		FIRST SUNAMERICA LIFE INS CO	0.000%	0	0.000%	\$627,832
0.0000		FIRST UNUM LIFE INS CO	0.000%	0	0.010%	\$79,180
12.6531		FLORIDA COMBINED LIFE INS CO INC	0.335%	2	0.001%	\$1,656,697
0.0000		FORETHOUGHT LIFE INS CO	0.000%	0	0.020%	\$1,030,037
0.0000		FORT DEARBORN LIFE INS CO	0.000%	0	0.002%	\$108,313
0.0000		FREEDOM LIFE INS CO OF AMER	0.000%	0	0.003%	\$249,547
0.0000		FUNERAL DIRECTORS LIFE INS CO	0.000%	0	0.004%	\$693,285
2.7890		GARDEN STATE LIFE INS CO	0.168%	1	0.060%	\$3,758,100
0.0000		GENERAL AMER LIFE INS CO	0.000%	0	0.622%	\$38,950,974
0.6545		GENWORTH LIFE & ANN INS CO	0.838%	5	1.280%	\$80,071,775
1.5191		GENWORTH LIFE & ANN INS CO	0.503%	3	0.331%	\$20,698,571
0.0000		GENWORTH LIFE INS CO GENWORTH LIFE INS CO OF NY	0.000%	0	0.331%	
0.0000						\$1,155,585
12.8092		GERBER LIFE INS CO GLOBE LIFE & ACCIDENT INS CO	0.000% 3.518%	0 21	0.199% 0.275%	\$12,441,220 \$17,183,320
			0.000%			
0.0000		GOLDEN RULE INS CO GOVERNMENT PERSONNEL MUT LIFE INS CO	0.000%	0	0.165% 0.063%	\$10,348,493 \$3,964,262
0.0000		GRANGE LIFE INS CO	0.000%	0	0.063%	\$3,964,262
0.0000			0.000%	0		
0.0000		GREAT AMER LIFE INS CO GREAT SOUTHERN LIFE INS CO	0.000%		0.096% 0.090%	\$6,003,401
0.0000		GREAT W LIFE & ANN INS CO	0.000%	0	0.090%	\$5,636,310
0.54//	00322	JONEAT W LIFE & AININ IINS CO	0.108%	1	0.462%	\$30,146,952

Premiums Year: 2009 Total Premiums for Index: \$6,054,133,279

Complaint Index	Cocode	Company Name	Complaint Share	Complaints	Market Share	Premiums
0.0000		GREAT WESTERN INS CO	0.000%	0	0.010%	\$612,186
7.9224		GUARANTEE TRUST LIFE INS CO	0.335%	2	0.042%	\$2,645,968
0.0000		GUARANTY INCOME LIFE INS CO	0.000%	0	0.004%	\$230,597
0.0000		GUARDIAN INS & ANN CO INC	0.000%	0	0.066%	\$4,135,684
0.0735		GUARDIAN LIFE INS CO OF AMER	0.168%	1	2.280%	\$142,676,516
0.0000		HARLEYSVILLE LIFE INS CO	0.000%	0	0.005%	\$306,854
27.6376		HARTFORD LIFE & ACCIDENT INS CO	1.005%	6	0.036%	\$2,275,408
0.1040		HARTFORD LIFE & ANN INS CO	0.168%	1	1.611%	\$100,818,923
0.0000		HARTFORD LIFE INS CO	0.000%	0	0.136%	\$8,518,594
0.0000	92711	HCC LIFE INS CO	0.000%	0	0.000%	\$14,552
0.0000		HEARTLAND NATL LIFE INS CO	0.000%	0	0.001%	\$70,389
0.0000		HERITAGE UNION LIFE INS CO	0.000%	0	0.004%	\$251,146
0.0000		HOMESTEADERS LIFE CO	0.000%	0	0.001%	\$37,297
0.0000		HORACE MANN LIFE INS CO	0.000%	0	0.063%	\$3,958,231
8.6805		HOUSEHOLD LIFE INS CO	0.168%	1	0.019%	\$1,207,442
0.0000		HUMANA INS CO	0.000%	0	0.000%	\$1,825
0.0000		HUMANADENTAL INS CO	0.000%	0	0.007%	\$466,122
0.0000		IA AMER LIFE INS CO	0.000%	0	0.001%	\$51,778
0.0000		IDEALIFE INS CO	0.000%	0	0.005%	\$289,482
0.0000		ILLINOIS MUT LIFE INS CO	0.000%	0	0.042%	\$2,624,753
0.0000		INDIVIDUAL ASSUR CO LIFE HLTH & ACC	0.000%	0	0.000%	\$14,534
0.0000		INDUSTRIAL ALLIANCE PACIFIC INS & FI	0.000%	0	0.001%	\$56,597
3.2543		ING LIFE INS & ANN CO	0.503%	3	0.154%	\$9,662,097
9.6185		ING USA ANN & LIFE INS CO	0.335%	2	0.035%	\$2,179,375
0.0000		INTEGRITY LIFE INS CO	0.000%	0	0.001%	\$75,133
0.0000		INTRAMERICA LIFE INS CO	0.000%	0	0.001%	\$133,159
0.0000		INVESTORS CONSOLIDATED INS CO	0.000%	0	0.000%	\$409
0.0000		INVESTORS HERITAGE LIFE INS CO	0.000%	0	0.006%	\$362,740
0.0000		INVESTORS INS CORP	0.000%	0	0.000%	\$6,923
0.0000		INVESTORS LIFE INS CO N AMER	0.000%	0	0.024%	\$1,473,824
4.2254		JACKSON NATL LIFE INS CO	2.848%	17	0.674%	\$42,168,559
0.0000		JACKSON NATL LIFE INS CO OF NY	0.000%	0	0.001%	\$37,527
6.6254		JEFFERSON NATL LIFE INS CO	0.168%	1	0.025%	\$1,581,970
0.0000		JOHN ALDEN LIFE INS CO	0.000%	0	0.028%	\$1,756,586
36.8176		JOHN HANCOCK LIFE & HLTH INS CO	0.168%	1	0.005%	\$284,678
1.4801		JOHN HANCOCK LIFE INS CO	0.838%	5	0.566%	\$35,406,928
0.0716		JOHN HANCOCK LIFE INS CO (USA)	0.335%	2	4.680%	\$292,810,816
0.0000		JOHN HANCOCK LIFE INS CO OF NY	0.000%	0	0.012%	\$735,022
0.3722		JOHN HANCOCK VARIABLE LIFE INS CO	0.503%	3	1.350%	\$84,478,078
0.0000		KANAWHA INS CO	0.000%			\$208,284
1.9351		KANSAS CITY LIFE INS CO	0.168%	0	0.003%	\$5,416,362
0.0000		KEMPER INVESTORS LIFE INS CO	0.000%	0	0.002%	\$104,365
1.0151		LAFAYETTE LIFE INS CO	0.168%	1	0.002%	
6.0557		LIBERTY BANKERS LIFE INS CO	0.168%	1	0.163%	\$10,325,783 \$1,730,784
0.0000						. , ,
3.3815		LIBERTY LIFE ASSUR CO OF BOSTON LIBERTY LIFE INS CO	0.000% 0.335%	0 2	0.072% 0.099%	\$4,508,025 \$6,199,128
4.4530		LIBERTY NATL LIFE INS CO	3.853%	23	0.865%	\$54,135,434
0.0000		LIFE INS CO OF POSTON & NIV	0.000%	0	0.001%	\$84,823
0.0000		LIFE INS CO OF NAMED	0.000%	0	0.001%	\$80,326
145.3253		LIFE INS CO OF THE SOUTHWEST	0.168%	1	0.001%	\$72,122
0.7407		LIFE INS CO OF THE SOUTHWEST	0.168%	1	0.226%	\$14,149,943
0.0000		LIFE OF AMER INS CO	0.000%	0	0.000%	\$108
0.0000		LIFESECURE INS CO	0.000%	0	0.010%	\$602,721
0.2034	65595	LINCOLN BENEFIT LIFE CO	0.335%	2	1.647%	\$103,038,979

Premiums Year: 2009 Total Premiums for Index: \$6,054,133,279

Complaint Index	Cocode	Database: DSS Company Name	Complaint Share	Complaints	Market Share	Premiums
8.9082		LINCOLN HERITAGE LIFE INS CO	0.670%	4	0.075%	\$4,706,283
7.3081		LINCOLN LIFE & ANN CO OF NY	0.503%	3	0.069%	\$4,302,570
0.0000		LINCOLN MUT LIFE & CAS INS CO	0.000%	0	0.000%	\$1,456
0.2466		LINCOLN NATL LIFE INS CO	1.173%	7	4.754%	\$297,483,129
0.0000		LOCOMOTIVE ENGINEERS & CONDUCTORS MU	0.000%	0	0.010%	\$654,252
0.0000		LONGEVITY INS CO	0.000%	0	0.000%	\$15,898
11.8780		LOYAL AMER LIFE INS CO	0.168%	1	0.014%	\$882,402
0.0000		MADISON NATL LIFE INS CO INC	0.000%	0	0.012%	\$719,799
0.0000		MAGNA INS CO	0.000%	0	0.000%	\$4,728
0.0000		MANHATTAN LIFE INS CO	0.000%	0	0.021%	\$1,304,177
0.0000		MANHATTAN NATL LIFE INS CO	0.000%	0	0.031%	\$1,951,231
0.0663		MASSACHUSETTS MUT LIFE INS CO	0.168%	1	2.525%	\$158,001,598
0.0000		MEGA LIFE & HLTH INS CO THE	0.000%	0	0.011%	\$694,042
0.0000		MEMBERS LIFE INS CO	0.000%	0	0.000%	\$19,924
0.0000		MERIT LIFE INS CO	0.000%	0	0.007%	\$440,983
0.0000		MERRILL LYNCH LIFE INS CO	0.000%	0	0.013%	\$783,175
0.1979		METLIFE INS CO OF CT	0.168%	1	0.846%	\$52,956,778
0.0000		METLIFE INVESTORS INS CO	0.000%	0	0.004%	\$258,894
0.0000		METLIFE INVESTORS USA INS CO	0.000%	0	1.311%	\$82,026,716
1.2031		METROPOLITAN LIFE INS CO	4.020%	24	3.341%	\$209,084,181
1.6642		METROPOLITAN TOWER LIFE INS CO	0.335%	2	0.201%	\$12,596,289
4.9745		MID WEST NATL LIFE INS CO OF TN	0.168%	1	0.034%	\$2,106,968
1.7167		MIDLAND NATL LIFE INS CO	1.173%	7	0.683%	\$42,737,729
0.0000		MIDWESTERN UNITED LIFE INS CO	0.000%	0	0.002%	\$146,570
1.1021		MINNESOTA LIFE INS CO	0.503%	3	0.456%	\$28,530,389
0.0000		ML LIFE INS CO OF NY	0.000%	0	0.000%	\$23,668
0.0000		MML BAY STATE LIFE INS CO	0.000%	0	0.062%	\$3,884,736
0.0000		MOLINA HLTHCARE INS CO	0.000%	0	0.001%	\$63,831
0.0000		MONARCH LIFE INS CO	0.000%	0	0.001%	\$87,806
0.0000		MONITOR LIFE INS CO OF NY	0.000%	0	0.001%	\$34,219
4.7772		MONUMENTAL LIFE INS CO	3.518%	21	0.736%	\$46,073,516
0.0000		MONY LIFE INS CO	0.000%	0	0.231%	\$14,456,051
0.5221		MONY LIFE INS CO OF AMER	0.168%	1	0.321%	\$20,076,840
0.0000		MOTORISTS LIFE INS CO	0.000%	0	0.011%	\$718,110
2.8899		MTL INS CO	0.168%	1	0.058%	\$3,626,768
0.0000	88668	MUTUAL OF AMER LIFE INS CO	0.000%	0	0.001%	\$75,275
0.0000		MUTUAL SAVINGS LIFE INS CO	0.000%	0	0.003%	\$203,581
2.9072		NATIONAL BENEFIT LIFE INS CO	0.168%	1	0.058%	\$3,605,224
0.0000	66540	NATIONAL FARMERS UNION LIFE INS CO	0.000%	0	0.010%	\$648,491
0.0000	98205	NATIONAL FOUND LIFE INS CO	0.000%	0	0.000%	\$3,117
0.0000		NATIONAL GUARDIAN LIFE INS CO	0.000%	0	0.111%	\$6,924,311
0.0000		NATIONAL LIFE INS CO	0.000%	0	0.595%	\$37,199,775
0.0000	72087	NATIONAL LIFE INS CO	0.000%	0	0.004%	\$240,703
0.0000		NATIONAL MASONIC PROVIDENT ASSOC	0.000%	0	0.000%	\$46
0.0000		NATIONAL SECURITY INS CO	0.000%	0	0.002%	\$122,906
5.3591		NATIONAL STATES INS CO	0.168%	1	0.031%	\$1,955,769
0.0000		NATIONAL TEACHERS ASSOC LIFE INS CO	0.000%	0	0.000%	\$22,126
0.0000		NATIONAL WESTERN LIFE INS CO	0.000%	0	0.063%	\$3,926,945
0.0000		NATIONWIDE LIFE & ANN CO OF AMER	0.000%	0	0.023%	\$1,451,855
0.0000		NATIONWIDE LIFE & ANN INS CO	0.000%	0	0.260%	\$16,264,904
0.2086		NATIONWIDE LIFE INS CO	0.168%	1	0.803%	\$50,257,920
0.0000		NATIONWIDE LIFE INS CO OF AMER	0.000%	0	0.150%	\$9,412,691
0.0000		NEW ENGLAND LIFE INS CO	0.000%	0	0.421%	\$26,358,961
0.0000	78743	NEW ERA LIFE INS CO	0.000%	0	0.000%	\$18,841
ı		•	•		U	

Premiums Year: 2009 Total Premiums for Index: \$6,054,133,279

Complaint Index	Cocode Company N	ame Complaint Share	Complaints	Market Share	Premiums
0.4017	91596 NEW YORK LIFE INS & ANN CO		4	1.668%	\$104,379,957
0.8397	66915 NEW YORK LIFE INS CO	1.675%	10	1.995%	\$124,825,689
0.3606	66974 NORTH AMER CO LIFE & HLTF		10	0.465%	\$29,068,334
0.0000	67032 NORTH CAROLINA MUT LIFE I		0	0.000%	\$7,937
0.0000	67059 NORTH COAST LIFE INS CO	0.000%	0	0.000%	\$14,416
0.0241	67091 NORTHWESTERN MUT LIFE IN		1	6.962%	\$435,646,141
0.0000	81353 NYLIFE INS CO OF AZ	0.000%	0	0.072%	\$4,519,878
6.1209	67148 OCCIDENTAL LIFE INS CO OF I		1	0.027%	\$1,712,343
0.0000	89206 OHIO NATL LIFE ASSUR CORP	0.000%	0	0.356%	\$22,267,742
0.0000	67172 OHIO NATL LIFE INS CO	0.000%	0	0.164%	\$10,264,052
5.0539	67180 OHIO STATE LIFE INS CO	0.335%	2	0.066%	\$4,147,771
0.0000	67199 OLD AMER INS CO	0.000%	0	0.018%	\$1,146,112
0.0000	67261 OLD REPUBLIC LIFE INS CO	0.000%	0	0.013%	\$1,336,754
0.0000	76007 OLD UNITED LIFE INS CO	0.000%	0	0.000%	\$541
1.2899	63274 OM FIN LIFE INS CO	1.173%	7	0.909%	\$56,879,709
0.0000	76112 OXFORD LIFE INS CO	0.000%	0	0.905%	\$292,657
0.0000	67393 OZARK NATL LIFE INS CO	0.000%	0	0.003%	\$551,412
0.0000	97268 PACIFIC LIFE & ANN CO	0.000%	0	0.003%	\$429,973
0.1242	67466 PACIFIC LIFE INS CO	0.335%	2	2.697%	\$168,758,960
0.0000	81612 PACIFIC UNION ASSUR CO	0.000%	0	0.000%	\$108,738,900
1.8954	93459 PAN AMER ASSUR CO	0.168%	1	0.000%	\$5,529,939
8.3036	67539 PAN AMER LIFE INS CO	0.168%	1	0.088%	\$1,262,236
0.0000	60003 PARK AVENUE LIFE INS CO	0.000%	0	0.020%	\$1,202,230
0.0000	67598 PAUL REVERE LIFE INS CO	0.000%	0	0.001%	\$620,864
	67601 PAUL REVERE VARIABLE ANN		0		
0.0000		INS CO 0.000% 0.000%	0	0.004% 0.004%	\$223,997
0.0000	67628 PEKIN LIFE INS CO 93262 PENN INS & ANN CO			0.004%	\$272,332
0.8864		0.000%	0		\$1,492,476
	67644 PENN MUT LIFE INS CO	0.335%	0	0.378%	\$23,649,946
0.0000 27.0747	63282 PENN TREATY NTWRK AMER		2	0.000%	\$15,148
0.0000	67660 PENNSYLVANIA LIFE INS CO 85561 PERICO LIFE INS CO	0.335%	0	0.012% 0.000%	\$774,240 \$593
0.0000	90247 PHARMACISTS LIFE INS CO	0.000%	0	0.000%	\$19,563
0.0000	67784 PHILADELPHIA AMER LIFE INS		0	0.000%	\$19,563
0.0000	67792 PHILADELPHIA-UNITED LIFE III		0	0.001%	\$162,501
0.0000	93548 PHL VARIABLE INS CO	0.000%	0	0.638%	
0.0000			0		\$39,933,822
0.0000	93734 PHOENIX LIFE INS CO	0.000%	0	0.021%	\$1,295,950
2.8108	67814 PHOENIX LIFE INS CO	0.000% 0.335%	2	0.589%	\$36,842,172
0.0000	72125 PHYSICIANS LIFE INS CO		0	0.119% 0.004%	\$7,457,913
	67873 PIONEER AMER INS CO	0.000%	-		\$262,668
0.0000	67911 PIONEER MUT LIFE INS CO	0.000%	0		\$534,500
0.0000	67946 PIONEER SECURITY LIFE INS C	O 0.000% 0.000%	0	0.008% 0.019%	\$521,317
	68039 PRESIDENTIAL LIFE INS CO				\$1,167,764
0.5339 0.1162	65919 PRIMERICA LIFE INS CO 61271 PRINCIPAL LIFE INS CO	1.005% 0.168%	6 1	1.882% 1.441%	\$117,779,274
					\$90,189,417
6.5133	68047 PROFESSIONAL INS CO	0.168%	1	0.026%	\$1,609,200
55.2518	88536 PROTECTIVE LIFE & ANNUITY		1	0.003%	\$189,698
0.4037	68136 PROTECTIVE LIFE INS CO. OF N	0.670%	4	1.660%	\$103,857,101
0.0000	89006 PROTECTIVE LIFE INS CO OF N		0	0.003%	\$177,840
0.0000	67903 PROVIDENT AMER LIFE & HLT		0	0.000%	\$4,380
0.4730	68195 PROVIDENT LIFE & ACCIDENT		1	0.354%	\$22,158,455
0.0000	68209 PROVIDENT LIFE & CAS INS CO		0	0.000%	\$15,661
0.0000	79227 PRUCO LIFE INS CO	0.000%	0	1.577%	\$98,671,045
26.6214	86630 PRUDENTIAL ANN LIFE ASSUR		1	0.006%	\$393,711
3.3100	68241 PRUDENTIAL INS CO OF AME	5.025%	30	1.518%	\$94,994,396

Premiums Year: 2009 Total Premiums for Index: \$6,054,133,279

States selected for Index: FL Complaint Set used: Confirmed Complaints Report Date: 10/07/2010

Complaint Index	Cocode	Company Name	Complaint Share	Complaints	Market Share	Premiums
0.0000		PYRAMID LIFE INS CO	0.000%	0	0.012%	\$756,943
1.2834		REASSURE AMER LIFE INS CO	1.340%	8	1.044%	\$65,331,555
0.0000		RELIABLE LIFE INS CO	0.000%	0	0.000%	\$25,429
22.9800		RELIANCE STANDARD LIFE INS CO	0.503%	3	0.022%	\$1,368,296
0.7984		RELIASTAR LIFE INS CO	0.838%	5	1.049%	\$65,639,761
1.9422		RELIASTAR LIFE INS CO OF NY	0.168%	1	0.086%	\$5,396,504
0.0000		RESERVE NATL INS CO	0.000%	0	0.000%	\$20,727
0.1808		RIVERSOURCE LIFE INS CO	0.168%	1	0.927%	\$57,984,525
0.0000		RIVERSOURCE LIFE INS CO OF NY	0.000%	0	0.018%	\$1,146,673
0.0000		S USA LIFE INS CO INC	0.000%	0	0.002%	\$134,394
9.3535		SAGICOR LIFE INS CO	0.168%	1	0.018%	\$1,120,559
0.0000		SECURIAN LIFE INS CO	0.000%	0	0.000%	\$10,284
0.0000		SECURITY BENEFIT LIFE INS CO	0.000%	0	0.039%	\$2,420,509
0.0000		SECURITY LIFE INS CO OF AMER	0.000%	0	0.002%	\$103,243
0.0000		SECURITY LIFE OF DENVER INS CO	0.000%	0	1.622%	\$101,498,653
0.0000		SECURITY MUT LIFE INS CO OF NY	0.000%	0	0.161%	\$10,054,948
0.0000		SECURITY NATL LIFE INS CO	0.000%	0	0.038%	\$2,365,785
0.0000		SECURITY PLAN LIFE INS CO	0.000%	0	0.001%	\$39,845
106.2308		SENIOR HLTH INS CO OF PA	0.335%	2	0.003%	\$197,328
0.0000		SENIOR LIFE INS CO	0.000%	0	0.009%	\$575,266
0.0000		SENTINEL AMER LIFE INS CO	0.000%	0	0.000%	\$392
0.0000		SENTINEL SECURITY LIFE INS CO	0.000%	0	0.000%	\$7,387
0.0000		SENTRY LIFE INS CO	0.000%	0	0.021%	\$1,335,729
0.0000		SENTRY LIFE INS CO OF NY	0.000%	0	0.001%	\$62,519
0.0000		SETTLERS LIFE INS CO	0.000%	0	0.001%	\$111,105
0.0000		SHELTER LIFE INS CO	0.000%	0	0.002%	\$214,395
2.1241		SHENANDOAH LIFE INS CO	0.503%	3	0.237%	\$14,802,913
0.6897		SOUTHERN FARM BUREAU LIFE INS CO	0.335%	2	0.486%	\$30,393,897
0.0000		SOUTHERN FINANCIAL LIFE INS CO	0.000%	0	0.000%	\$12,124
0.0000		SOUTHLAND NATL INS CORP	0.000%	0	0.007%	\$463,175
70.6087		STANDARD INS CO	0.335%	2	0.005%	\$296,880
0.0000		STANDARD LIFE & ACCIDENT INS CO	0.000%	0	0.003%	\$245,813
0.0000		STANDARD LIFE & CAS INS CO	0.000%	0	0.000%	\$6,793
0.0000		STANDARD LIFE INS CO OF IN	0.000%	0	0.008%	\$489,472
0.0000		STANDARD LIFE INS CO OF NY	0.000%	0	0.000%	\$182
0.0000		STANDARD SECURITY LIFE INS CO OF NY	0.000%	0	0.000%	\$31,593
6.4587		STARMOUNT LIFE INS CO	0.168%	1	0.026%	\$1,622,795
0.0000		STATE FARM LIFE & ACCIDENT ASR CO	0.000%	0	0.020%	\$1,985,966
0.0000		STATE FARM LIFE INS CO	0.670%	4	3.168%	\$198,240,525
0.0000		STATE LIFE INS CO	0.000%	0	0.040%	\$2,487,427
4.6859		STATE LIFE INS CO	0.168%	1	0.040%	\$2,236,751
0.0000		STERLING INVESTORS LIFE INS CO	0.000%	0	0.030%	\$2,230,731
11.2513		STONEBRIDGE LIFE INS CO	1.173%	7	0.104%	\$6,520,839
0.0000		SUN LIFE ASSUR CO OF CANADA US	0.000%	0	0.240%	\$15,039,171
0.0000		SUNAMERICA ANN & LIFE ASSUR CO	0.000%	0	0.240%	\$2,948,208
0.0000		SUNAMERICA LIFE INS CO	0.000%	0	0.047%	\$406,421
0.0000		SUNSET LIFE INS CO OF AMER	0.000%	0	0.005%	\$289,219
0.0000		SURETY LIFE INS CO OF AIMER	0.000%	0	0.005%	\$2,487,238
0.0000		SYMETRA LIFE INS CO	0.000%	0	0.040%	\$2,487,238
0.0000		SYMETRA LIFE INS CO	0.000%	0	0.172%	
0.0000		TEACHERS INS & ANN ASSOC OF AMER	0.000%	0	0.000%	\$13,274
						\$10,599,620
0.0000		TEACHERS PROTECTIVE MUT LIFE INS CO	0.000%	0	0.000%	\$1,578
0.0000		TEXAS LIFE INS CO	0.000%	0	0.069%	\$4,292,978
0.0000	/0435	THE SAVINGS BANK LIFE INS CO OF MA	0.000%	0	0.050%	\$3,156,394

Premiums Year: 2009 Total Premiums for Index: \$6,054,133,279

Complaint Index	Cocode	Company Name	Complaint Share	Complaints	Market Share	Premiums
0.0000	97721	THRIVENT LIFE INS CO	0.000%	0	0.004%	\$220,207
0.0000	60142	TIAA CREF LIFE INS CO	0.000%	0	0.023%	\$1,458,088
4.0150	69477	TIME INS CO	0.168%	1	0.042%	\$2,610,534
0.0000	69493	TOWER LIFE INS CO	0.000%	0	0.000%	\$13,691
0.0000	69566	TRANS WORLD ASSUR CO	0.000%	0	0.010%	\$601,265
0.0000	71986	TRANSAM ASSUR CO	0.000%	0	0.000%	\$1,462
0.0000	70688	TRANSAMERICA FINANCIAL LIFE INS CO	0.000%	0	0.025%	\$1,594,107
0.0517	86231	TRANSAMERICA LIFE INS CO	0.168%	1	3.238%	\$202,590,181
0.0000	61425	TRUSTMARK INS CO	0.000%	0	0.008%	\$515,083
0.0000		ULLICO LIFE INS CO	0.000%	0	0.000%	\$4,931
0.0000		UNICARE LIFE & HLTH INS CO	0.000%	0	0.000%	\$713
0.0000		UNIFIED LIFE INS CO	0.000%	0	0.000%	\$13,307
0.0000	69701	UNION BANKERS INS CO	0.000%	0	0.022%	\$1,365,684
0.0000	80837	UNION CENTRAL LIFE INS CO	0.000%	0	0.425%	\$26,562,384
23.3184	62596	UNION FIDELITY LIFE INS CO	0.168%	1	0.007%	\$449,480
0.0000	69744	UNION LABOR LIFE INS CO	0.000%	0	0.003%	\$166,311
0.0000	69779	UNION NATL LIFE INS CO	0.000%	0	0.000%	\$5,420
2.1765	70408	UNION SECURITY INS CO	0.168%	1	0.077%	\$4,815,716
0.0000	92916	UNITED AMER INS CO	0.000%	0	0.043%	\$2,696,944
0.0000	87645	UNITED FIDELITY LIFE INS CO	0.000%	0	0.009%	\$589,733
0.0000		UNITED HERITAGE LIFE INS CO	0.000%	0	0.001%	\$35,236
0.0000		UNITED HOME LIFE INS CO	0.000%	0	0.025%	\$1,568,797
15.3410	69930	UNITED INS CO OF AMER	5.193%	31	0.338%	\$21,179,557
1.8715	94099	UNITED INVESTORS LIFE INS CO	0.168%	1	0.090%	\$5,600,560
0.0000	82694	UNITED LIBERTY LIFE INS CO	0.000%	0	0.000%	\$9,544
0.0000	69973	UNITED LIFE INS CO	0.000%	0	0.001%	\$51,733
0.0000	92703	UNITED NATL LIFE INS CO OF AMER	0.000%	0	0.000%	\$3,618
0.8636		UNITED OF OMAHA LIFE INS CO	0.838%	5	0.970%	\$60,682,068
0.0000		UNITED STATES LIFE INS CO IN NYC	0.000%	0	0.225%	\$14,093,008
0.0000	63479	UNITED TEACHER ASSOC INS CO	0.000%	0	0.009%	\$578,976
0.0000		UNITED WORLD LIFE INS CO	0.000%	0	0.002%	\$129,400
2.2393		UNITY FINANCIAL LIFE INS CO	0.168%	1	0.075%	\$4,680,663
0.0000		UNITY MUT LIFE INS CO	0.000%	0	0.007%	\$443,161
21.6078		UNIVERSAL GUAR LIFE INS CO	0.168%	1	0.008%	\$485,063
0.0000		UNIVERSAL UNDERWRITERS LIFE INS CO	0.000%	0	0.017%	\$1,077,912
0.0000		UNUM LIFE INS CO OF AMER	0.000%	0	0.022%	\$1,370,914
11.4803		US BR GREAT WEST LIFE ASSUR CO	0.168%	1	0.015%	\$912,968
0.1650		US BR SUNLIFE ASSUR CO OF CANADA	0.168%	1	1.015%	\$63,529,383
0.0000		US BRANCH ASSUMPTION MUT LIFE INS CO	0.000%	0	0.000%	\$2,610
		US BUSINESS OF CANADA LIFE ASSUR CO	0.000%	0	0.078%	\$4,896,948
0.0000		US BUSINESS OF CROWN LIFE INS CO	0.000%	0	0.037%	\$2,303,652
0.5744		US FINANCIAL LIFE INS CO	0.168%	1	0.292%	\$18,246,825
0.0000		USA LIFE ONE INS CO OF IN	0.000%	0	0.000%	\$16,671
0.2174		USAA LIFE INS CO	0.168%	1	0.771%	\$48,222,847
0.0000		USAA LIFE INS CO OF NY	0.000%	0	0.005%	\$324,924
0.0000		VANTISLIFE INS CO	0.000%	0	0.008%	\$471,165
42.4288		WASHINGTON NATL INS CO	2.010%	12	0.047%	\$2,964,352
0.2492		WEST COAST LIFE INS CO	0.168%	1	0.672%	\$42,059,961
2.9272		WESTERN & SOUTHERN LIFE INS CO	0.503%	3	0.172%	\$10,741,696
235.9876		WESTERN NATL LIFE INS CO	0.168%	1	0.001%	\$44,414
0.9440		WESTERN RESERVE LIFE ASSUR CO OF OH	0.335%	2	0.355%	\$22,206,573
4.0164		WESTERN SOUTHERN LIFE ASSUR CO	0.503%	3	0.125%	\$7,828,833
0.0000		WESTERN UNITED LIFE ASSUR CO	0.000%	0	0.000%	\$9,886
0.0000	78301	WESTWARD LIFE INS CO	0.000%	0	0.000%	\$130

Policy Type: Individual Life (Premium Amount) Premiums Year: 2009 Total Premiums for Index: \$6,054,133,279

States selected for Index: FL Complaint Set used: Confirmed Complaints

Complaint Index	Cocode	Company Name	Complaint Share	Complaints	Market Share	Premiums
0.0000	66230	WILLIAM PENN LIFE INS CO OF NY	0.000%	0	0.134%	\$8,398,819
0.0000	60704	WILTON REASSUR LIFE CO OF NY	0.000%	0	0.059%	\$3,681,310
0.0000	70629	WORLD INS CO	0.000%	0	0.002%	\$100,600
0.0000	71323	ZALE LIFE INS CO	0.000%	0	0.000%	\$2,165

Policy Type: Long Term Care

Premiums Year: 2009 Total Premiums for Index: \$660,758,180

States selected for Index: FL Complaint Set used: Confirmed Complaints

Complaint Index	Cocode	Company Name	Complaint Share	Complaints	Market Share	Premiums
2.6638		AF&L Ins Co	2.970%	6	1.115%	\$7,367,961
31.1946		Ability Ins Co	1.485%	3	0.048%	\$314,581
0.0000		Aetna Life Ins Co	0.000%	0	0.000%	(\$991,270)
0.0000		Allianz Life Ins Co Of N Amer	0.000%	0	1.770%	\$11,692,716
0.0000		Allianz Life Ins Co Of NY	0.000%	0	0.011%	\$71,741
0.0000		Allstate Life Ins Co	0.000%	0	0.046%	\$302,072
0.0000		American Family Home Ins Co	0.495%	1	0.000%	\$0
0.0000	60380	American Family Life Assur Co of Col	0.000%	0	0.395%	\$2,612,097
0.0000		American Fidelity Assur Co	0.000%	0	0.061%	\$401,163
0.0000		American Gen Life Ins Co	0.000%	0	0.002%	\$14,995
6.1118		American Gen Life Ins Co of DE	0.990%	2	0.162%	\$1,070,407
0.0000		American Heritage Life Ins Co	0.000%	0	0.218%	\$1,443,661
0.0000	60518	American Hlth & Life Ins Co	0.000%	0	0.001%	\$8,057
0.0000		American Intl Life Assur Co of NY	0.000%	0	0.012%	\$76,913
0.9286		American Pioneer Life Ins Co	0.495%	1	0.533%	\$3,522,464
0.0000		American Progressive L&H Ins Of NY	0.000%	0	0.037%	\$246,051
0.0000		American Republic Ins Co	0.000%	0	0.004%	\$29,236
0.0000	61190	Auto Owners Life Ins Co	0.000%	0	0.020%	\$130,004
0.5812	98167	BCBS Of FL	0.990%	2	1.704%	\$11,256,669
2.7385	61263	Bankers Life & Cas Co	24.257%	49	8.858%	\$58,530,356
0.0000	71714	Berkshire Life Ins Co of Amer	0.000%	0	0.208%	\$1,377,367
0.0000	61751	Central States H & L Co Of Omaha	0.000%	0	0.011%	\$75,594
0.0000	61859	Christian Fidelity Life Ins Co	0.000%	0	0.000%	\$2,157
0.0000	76236	Cincinnati Life Ins Co	0.000%	0	0.021%	\$137,641
0.0000	11836	Citrus Hlth Care Inc	0.495%	1	0.000%	\$0
8816.9300	62049	Colonial Life & Accident Ins Co	0.495%	1	0.000%	\$371
0.0000	62065	Colonial Penn Life Ins Co	0.000%	0	0.002%	\$13,052
0.0000	62308	Connecticut Gen Life Ins Co	0.000%	0	0.019%	\$128,003
222.6209	78174	Conseco HIth Ins Co	1.980%	4	0.009%	\$58,774
0.0000	60682	Conseco Ins Co	1.485%	3	0.000%	\$0
0.0000		Conseco Life Ins Co	0.000%	0	0.003%	\$18,640
0.7451	20443	Continental Cas Co	3.960%	8	5.315%	\$35,122,277
0.0000	71404	Continental Gen Ins Co	0.000%	0	0.153%	\$1,012,688
0.0000	68500	Continental Life Ins Co Brentwood	0.000%	0	0.006%	\$36,919
0.0000	62553	Country Life Ins Co	0.000%	0	0.020%	\$131,328
0.7740	62626	Cuna Mut Ins Society	0.495%	1	0.640%	\$4,226,260
0.0000	62952	Equitable Life & Cas Ins Co	0.000%	0	0.025%	\$164,460
0.0000	63290	Fidelity Life Assn A Legal Reserve L	0.000%	0	0.001%	\$4,093
0.0000	64297	First Unum Life Ins Co	0.000%	0	0.327%	\$2,162,892
0.0000		Florida Combined Life Ins Co Inc	0.495%	1	0.000%	\$0
0.0000	38962	Genesis Ins Co	0.000%	0	0.039%	\$259,817
60.3587	65536	Genworth Life & Ann Ins Co	0.495%	1	0.008%	\$54,194
0.1567	70025	Genworth Life Ins Co	2.475%	5	15.798%	\$104,383,982
0.0000	72990	Genworth Life Ins Co of NY	0.000%	0	0.750%	\$4,955,602
0.0000	70939	Gerber Life Ins Co	0.000%	0	0.001%	\$9,819
0.0000	63312	Great Amer Life Ins Co	0.000%	0	0.375%	\$2,475,159
0.0000	64211	Guarantee Trust Life Ins Co	0.000%	0	0.203%	\$1,340,343
0.0000	64238	Guaranty Income Life Ins Co	0.000%	0	0.025%	\$167,010
0.0000	70815	Hartford Life & Accident Ins Co	0.495%	1	0.000%	\$0
0.0000		Hartford Life Ins Co	0.000%	0	0.035%	\$228,807
0.0000	22713	Insurance Co of N Amer	0.495%	1	0.000%	\$0

Policy Type: Long Term Care

Premiums Year: 2009 Total Premiums for Index: \$660,758,180

States selected for Index: FL Complaint Set used: Confirmed Complaints

Complaint Index	Cocode	Company Name	Complaint Share	Complaints	Market Share	Premiums
0.0000	65056	Jackson Natl Life Ins Co	0.000%	0	0.003%	\$21,147
0.0000	65080	John Alden Life Ins Co	0.000%	0	0.092%	\$606,440
4.7110	93610	John Hancock Life & Hlth Ins Co	0.990%	2	0.210%	\$1,388,713
0.0000	65099	John Hancock Life Ins Co	1.980%		0.000%	\$0
0.0000	65838	John Hancock Life Ins Co (USA)	0.000%	0	15.722%	\$103,886,749
0.2183		Kanawha Ins Co	0.495%	1	2.268%	\$14,986,753
0.0000		Life Ins Co Of N Amer	0.495%	1	0.000%	\$0
0.0000		Life Investors Ins Co Of Amer	0.495%	1	0.000%	\$0
0.0000		LifeSecure Ins Co	0.000%	0	0.031%	\$204,860
0.4190		Lincoln Benefit Life Co	0.495%	1	1.182%	\$7,807,743
10.7384		Lincoln Natl Life Ins Co	0.495%	1	0.046%	\$304,615
0.0000		Loyal Amer Life Ins Co	0.000%	0	0.193%	\$1,276,860
0.0000		Manhattan Natl Life Ins Co	0.000%	0	0.029%	\$193,994
0.0000		Massachusetts Mut Life Ins Co	0.000%	0	0.958%	\$6,332,921
0.0000		Medamerica Ins Co	0.495%	1	0.000%	\$0
1.1329		Medico Ins Co	0.495%	1	0.437%	\$2,887,461
0.0000		Metlife Ins Co of CT	0.000%	0	3.472%	\$22,938,774
0.1304		Metropolitan Life Ins Co	0.990%	2	7.590%	\$50,153,904
0.0000		Minnesota Life Ins Co	0.000%	0	0.006%	\$40,366
0.0000		Monumental Life Ins Co	0.000%	0	0.946%	\$6,252,691
1.3431		Mutual Of Omaha Ins Co	1.980%	4	1.474%	\$9,741,984
3.6806		National States Ins Co	4.455%	9	1.211%	\$7,998,707
0.0000		New York Life Ins Co	0.000%		1.241%	\$8,197,182
0.3088		Northwestern Long Term Care Ins Co	0.495%		1.603%	\$10,592,973
0.0000		Northwestern Mut Life Ins Co	0.495%		0.000%	\$0
0.0000		Old Amer Ins Co	0.000%	0	0.044%	\$289,619
0.0000		Penn Treaty Ntwrk Amer Ins Co	3.960%	8	0.000%	\$0
145.6014		Pennsylvania Life Ins Co	0.990%	2	0.007%	\$44,932
0.0000		Philadelphia Amer Life Ins Co	0.000%	0	0.000%	\$3,069
0.0000		Physicians Mut Ins Co	0.000%	0	0.171%	\$1,129,729
0.0000		Primerica Life Ins Co	0.000%	0	0.004%	\$26,981
0.0000		Principal Life Ins Co	0.000%	0	0.022%	\$143,545
0.0000		Provident Life & Accident Ins Co	0.000%	0	1.083%	\$7,153,730
0.3049		Prudential Ins Co Of Amer	0.495%	1	1.623%	\$10,726,844
0.0000		Pyramid Life Ins Co	0.495%	1	0.000%	\$0
1.6966		Reassure Amer Life Ins Co	0.495%	1	0.292%	\$1,928,058
0.0000		RiverSource Life Ins Co	0.000%	0	1.901%	\$12,561,708
0.0000		Riversource Life Ins Co Of NY	0.000%		0.100%	\$660,369
0.0000		Sagicor Life Ins Co	0.000%			\$1,753
0.0000		Senior Amer Life Ins Co	0.000%	0	0.133%	\$881,730
7.3695		Senior HIth Ins Co of PA	23.267%		3.157%	\$20,861,755
0.0000		Sentry Ins A Mut Co	0.000%		0.017%	\$110,547
0.0000		Sentry Life Ins Co	0.000%		0.000%	\$1,056
0.0000		Southern Farm Bureau Life Ins Co	0.000%		0.136%	\$895,975
0.0000		Standard Life & Accident Ins Co	0.000%		0.008%	\$54,911
0.0000		State Farm Mut Auto Ins Co	0.000% 0.000%		1.415% 0.144%	\$9,347,002
0.0000		State Life Ins Co State Mut Ins Co	0.000%		0.144%	\$950,941
0.0000		Stonebridge Life Ins Co	0.000%			\$11,140 \$301,763
0.0000		TIAA Cref Life Ins Co	0.000%		0.046% 0.144%	\$951,122
0.0000		Teachers Ins & Ann Assoc Of Amer	0.000%			\$951,122
0.0000	09345	TEACHELS HIS & AHH ASSUC UT ATHEF	0.000%	U	0.163%	\$1,070,548

Policy Type: Long Term Care

Premiums Year: 2009 Total Premiums for Index: \$660,758,180

States selected for Index: FL Complaint Set used: Confirmed Complaints

Complaint Index	Cocode	Company Name	Complaint Share	Complaints	Market Share	Premiums
0.0000	69477	Time Ins Co	0.000%	0	2.225%	\$14,700,021
1063.0700	70688	Transamerica Financial Life Ins Co	0.495%	1	0.000%	\$3,077
1.0537	86231	Transamerica Life Ins Co	2.970%	6	2.819%	\$18,626,515
0.0000	69744	Union Labor Life Ins Co	0.000%	0	0.000%	\$2,621
0.0000	70408	Union Security Ins Co	0.000%	0	1.576%	\$10,414,860
0.0000	92916	United Amer Ins Co	0.000%	0	0.056%	\$366,731
0.0000	69868	United Of Omaha Life Ins Co	0.000%	0	0.018%	\$121,512
0.0000	42129	United Security Assur Co Of PA	0.000%	0	0.436%	\$2,878,236
0.0000	63479	United Teacher Assoc Ins Co	0.000%	0	0.008%	\$55,455
0.0000	79413	UnitedHealthcare Ins Co	0.495%	1	0.000%	\$0
0.1279	62235	Unum Life Ins Co Of Amer	0.495%	1	3.870%	\$25,569,896
7.2123	70319	Washington Natl Ins Co	5.941%	12	0.824%	\$5,442,469

Policy Type: Medicare Supplement

Premiums Year: 2009 Total Premiums for Index: \$1,416,647,624

States selected for Index: FL Complaint Set used: Confirmed Complaints

Complaint Index	Cocode	Database: DSS Company Name	Complaint Share	Complaints	Market Share	Premiums
0.0000		21st Century Premier Ins Co	0.000%	0		\$26,007
0.0000		Ability Ins Co	0.000%	0	0.066%	\$940,932
0.0000		Aetna Hith Inc FL Corp	1.064%	2	0.000%	\$0
0.0000		Allianz Life Ins Co Of N Amer	0.000%	0		\$40,552
0.0000		Allianz Life Ins Co Of NY	0.000%	0		\$1,013
0.0000		American Continental Ins Co	0.000%	0		\$61,755
0.0000		American Family Life Assur Co of Col	0.000%	0	0.406%	\$5,752,264
0.0000		American Gen Life & Acc Ins Co	0.000%	0		\$748,988
0.0000		American Income Life Ins Co	0.000%	0		\$129,524
0.0000		American Natl Ins Co	0.000%	0		\$1,995
0.3855		American Pioneer Life Ins Co	1.596%	3	4.140%	\$58,643,223
0.0000		American Public Life Ins Co	0.000%	0	0.000%	\$757
0.0000		American Republic Ins Co	0.000%	0	0.010%	\$140,010
0.0000		Americas HIth Choice Med Plan Inc	0.532%	1	0.000%	\$0
0.0000		Auto Owners Life Ins Co	0.000%	0		\$51,352
0.0000		AvMed Inc	1.064%	2	0.000%	\$0
0.3136		BCBS Of FL	7.979%	15	25.439%	\$360,383,719
0.0000	61239	Bankers Fidelity Life Ins Co	0.000%	0	0.031%	\$438,127
1.1432		Bankers Life & Cas Co	4.787%	9	4.188%	\$59,325,214
0.0000	95092	CarePlus HIth Plans Inc	2.128%	4	0.000%	\$0
0.0000	80799	Celtic Ins Co	0.000%	0	0.558%	\$7,904,318
0.0000	61751	Central States H & L Co Of Omaha	0.000%	0	0.395%	\$5,597,499
0.0000	61883	Central United Life Ins Co	0.000%	0	0.001%	\$19,222
0.0000	76236	Cincinnati Life Ins Co	0.000%	0	0.000%	\$3,243
0.0000	11836	Citrus Hlth Care Inc	2.128%	4	0.000%	\$0
0.0000	62065	Colonial Penn Life Ins Co	0.000%	0	0.081%	\$1,142,110
0.0000	62146	Combined Ins Co Of Amer	0.000%	0	0.132%	\$1,865,434
0.0000	62308	Connecticut Gen Life Ins Co	0.000%	0	0.006%	\$82,508
0.0000	65900	Conseco Life Ins Co	0.000%	0	0.039%	\$555,493
3.4319		Constitution Life Ins Co	1.596%	3	0.465%	\$6,587,146
0.5825		Continental Gen Ins Co	0.532%	1	0.913%	\$12,935,637
0.4502		Continental Life Ins Co Brentwood	0.532%	1	1.182%	\$16,739,305
0.0000		Coventry HIth & Life Ins Co	0.532%	1	0.000%	\$0
0.0000		Coventry Hith Care of FL Inc	1.064%	2	0.000%	\$0
0.0000		Coventry Hith Plan of FL Inc	2.128%	4	0.000%	\$0
0.0000		Cuna Mut Ins Society	0.000%	0	0.001%	\$7,929
0.0000		EMC Natl Life Co	0.000%	0		\$4,577
0.0000		Freedom HIth Inc	6.383%	12		\$0
0.0000		Genworth Life & Ann Ins Co	0.000%	0		\$3,873,389
0.0000		Gerber Life Ins Co	0.000%	0		\$220,799
0.0000		Globe Life & Accident Ins Co	0.000%	0		\$83,456
0.0000		Golden Rule Ins Co	0.000%	0		\$3,190,744
16.8383		Great Amer Life Ins Co	1.064%	2	0.063%	\$895,027
0.0000		Guarantee Trust Life Ins Co	0.000%	0		\$1,620,435
0.0000		Hartford Life & Accident Ins Co	0.000%	0		\$2,376,281
0.0000		Hartford Life Ins Co	0.000%	0		\$852,708
0.0000		Health Net Life Ins Co	0.532%	1	0.000%	\$0
0.0000		Health Options Inc	3.723%	7	0.000%	\$0
0.0000		Humana AdvantageCare Plan	6.915%	13	0.000%	\$0
66.6675		Humana HIth Ins Co Of FL Inc	1.064%	2	0.016%	\$226,058
0.0000	73288	Humana Ins Co	1.596%	3	0.000%	\$0

Policy Type: Medicare Supplement

Premiums Year: 2009 Total Premiums for Index: \$1,416,647,624

States selected for Index: FL Complaint Set used: Confirmed Complaints

Complaint Index	Cocode	Company Name	Complaint Share	Complaints	Markot Sharo	Premiums
		' '				
0.0000		Humana Medical Plan Inc	9.043%	17	0.000%	\$0
0.0000		Idealife Ins Co	0.000%	0	0.149%	\$2,109,779
0.0000		Investors Heritage Life Ins Co	0.000%		0.000%	\$1,177
0.0000		Jackson Natl Life Ins Co	0.000%	0	0.047%	\$662,378
0.0000		John Alden Life Ins Co	0.000%	0	0.039%	\$548,520
0.0000		Kanawha Ins Co	0.000%	0	0.037%	\$526,581
0.0000		Kansas City Life Ins Co	0.000%	0	0.000%	\$1,629
0.0000		Liberty Natl Life Ins Co	0.000%	0	0.003%	\$36,797
0.0000		Lincoln Heritage Life Ins Co	0.000%	0	0.565%	\$8,010,118
0.0000		London Life Reins Co	0.000%	0	0.000%	\$1,433
0.0000		Medica HIth Plans of FL Inc	0.532%	1	0.000%	\$0
0.0000		Medico Ins Co	0.000%	0	1.560%	\$22,105,373
0.0000		Mega Life & Hlth Ins Co The	0.000%	0	0.001%	\$10,508
0.0000		Midwestern United Life Ins Co	0.000%	0	0.000%	\$2,425
0.0000		Monumental Life Ins Co	0.000%	0	0.507%	\$7,188,414
0.7575		Mutual Of Omaha Ins Co	1.064%	2	1.404%	\$19,895,483
0.0000	98205	National Found Life Ins Co	0.000%	0	0.009%	\$128,910
0.0000		National HIth Ins Co	0.000%	0	0.000%	\$1,445
0.0000	60593	National States Ins Co	0.000%	0	0.615%	\$8,715,682
0.0000	66869	Nationwide Life Ins Co	0.000%	0	0.133%	\$1,885,011
0.0000	95123	Neighborhood Hlth Partnership Inc	0.532%	1	0.000%	\$0
0.0000		New Era Life Ins Co	0.000%	0	0.217%	\$3,072,079
0.0000	66915	New York Life Ins Co	0.000%	0	0.023%	\$322,770
0.0000	67199	Old Amer Ins Co	0.000%	0	0.000%	\$1,410
0.0000	12259	Optimum Hlthcare Inc	0.532%	1	0.000%	\$0
0.0000	76112	Oxford Life Ins Co	0.000%	0	0.008%	\$119,611
0.0000	70785	Pacificare Life & Hlth Ins Co	0.000%	0	0.096%	\$1,353,343
0.0000		Philadelphia Amer Life Ins Co	0.000%	0	0.002%	\$24,920
0.0000		Physicians Mut Ins Co	0.000%	0	0.159%	\$2,255,094
0.0000		Physicians United Plan Inc	2.128%	4	0.000%	\$0
0.0000		Preferred Care Partners Inc	2.128%	4	0.000%	\$0
0.0000	61271	Principal Life Ins Co	0.000%	0	1.129%	\$15,994,550
0.0000		Protective Life Ins Co	0.000%	0	0.002%	\$25,413
0.0000		Prudential Ins Co Of Amer	0.000%	0	0.000%	\$910
3.5598		Pyramid Life Ins Co	0.532%	1	0.149%	\$2,116,792
0.0000		Quality HIth Plans	3.723%	7	0.000%	\$0
0.0000		Reassure Amer Life Ins Co	0.000%	0	0.004%	\$50,496
0.0000		Reserve Natl Ins Co	0.000%	0	0.056%	\$790,844
0.0000		Shelter Life Ins Co	0.000%	0	0.000%	\$2,727
0.0000		Standard Life & Accident Ins Co	0.000%	0	0.645%	\$9,130,989
0.0000		State Farm Mut Auto Ins Co	0.000%	0	1.222%	\$17,315,020
0.0000		State Mut Ins Co	0.000%	0	0.408%	\$5,781,378
7.5789		Sterling Investors Life Ins Co	0.532%	1	0.408%	\$994,262
0.0000		Stonebridge Life Ins Co	0.000%	0	0.000%	\$244
0.6618		Transamerica Life Ins Co	0.532%	1	0.804%	\$11,386,306
0.0000		Trustmark Ins Co	0.000%	0	0.003%	\$42,196
0.0000		USAA Life Ins Co	0.000%	0	0.003%	\$13,892,226
0.0000		Unified Life Ins Co	0.000%	0	0.981%	\$13,892,226
0.0000				0		
		Union Bankers Ins Co	0.000%		0.061%	\$862,777
0.0000		Union Fidelity Life Ins Co	0.000%	0	0.022%	\$312,363
3.1294	69/44	Union Labor Life Ins Co	0.532%	1	0.170%	\$2,407,957

Policy Type: Medicare Supplement

Premiums Year: 2009 Total Premiums for Index: \$1,416,647,624

States selected for Index: FL Complaint Set used: Confirmed Complaints

Complaint Index	Cocode	Company Name	Complaint Share	Complaints	Market Share	Premiums
0.5611	92916	United Amer Ins Co	2.660%	5	4.740%	\$67,145,216
0.0000	69892	United Farm Family Life Ins Co	0.000%	0	0.000%	\$2,756
0.0000	95264	United HIthcare of FL Inc	4.787%	9	0.000%	\$0
0.0000	63479	United Teacher Assoc Ins Co	0.000%	0	0.603%	\$8,538,698
0.3836	72850	United World Life Ins Co	0.532%	1	1.387%	\$19,645,390
0.1004	79413	UnitedHealthcare Ins Co	4.255%	8	42.368%	\$600,205,978
0.0000	11574	Universal Hlth Care Inc	3.191%	6	0.000%	\$0
0.0000	12577	Universal HIth Care Ins Co Inc	1.064%	2	0.000%	\$0
0.0000	70319	Washington Natl Ins Co	0.000%	0	0.464%	\$6,580,183
0.0000	95081	WellCare of Fl Inc	12.766%	24	0.000%	\$0
0.0000	70629	World Ins Co	0.000%	0	0.062%	\$874,434

Summary of Officers and Directors' Liability Claims

as reported by Insurers for CY2009

pursuant to Section 627.9122(3), FS



Year of Claim Closure	2009
Number of Reported Closed Claims	637
Amount Paid by Indemnity Insurers	\$8,897,662
Amount Paid by Defendant Deductibles	\$52,744,951
Loss Adjustment	\$11,090,072
Other Loss Adjustment	\$341,367
Economic Loss	\$140,727
Non-Economic Loss	\$75,500
Punitive Damages Levied	\$0

Summary of Workers' Compensation Insurance Experience Pursuant to Section 627.914, F.S.

Florida Classification Experience - January 1, 2007 to December 31, 2007 Policy Period First Report

Coverage	Exposure	Manual Premium	Standard Premium
Full	\$208,627,844,026	\$3,443,368,665	\$3,753,566,173
Industry Type	Claim Count	Indemnity Losses	Medical Losses
Death	147	\$14,026,815	\$3,816,470
Permanent Total	160	\$19,052,169	\$83,496,988
Permanent Partial	10,606	\$162,723,697	\$315,324,398
Temporary Total	38,958	\$233,940,962	\$469,089,554
Medical Only	167,033	\$0	\$179,655,252
Contract Medical	22	\$0	\$56,262

Summary of Florida Motor Vehicle Service Agreements

Pursuant to Section 634.137, F.S.

As of December 31, 2009	
Number of Licensed	73
Companies in Florida	
Reported Total	\$1,718,686,644
Assets *	. , , ,
Reported Total Premium Written *	\$1,787,588,834
Reported Florida Premium Written *	\$629,654,649

^{*} Does not include Motor Vehicle Manufacturers (exempted in 2008 per Section 634.137(6), F.S.)

Florida Voluntary Private Passenger Automobile Experience Accident Years 2006, 2007, 2008 With Valuation as of March 31, 2009

Per Section 627.915, FS					Accident Years
	Accident Year 2006		Accident Year 2007	Accident Year 2008	2006, 2007, 2008
	 as of March 31, 2009	i	as of March 31, 2009	 as of March 31, 2009	as of March 31, 2009
Calendar Year Earned Premium	\$ 12,300,257,897	\$	12,271,247,688	\$ 12,036,281,120	\$ 36,607,786,705
Accident Year Paid Losses	\$ 7,387,030,545	\$	7,063,890,183	\$ 5,589,698,749	\$ 20,040,619,477
Accident Year Reserves Outstanding	\$ 445,328,794	\$	927,030,184	\$ 2,059,587,053	\$ 3,431,946,031
Allocated Loss Adjustment Expense Incurred	\$ 289,105,423	\$	285,006,695	\$ 274,251,939	\$ 848,364,057
Unallocated Loss Adjustment Expense Incurred	\$ 1,161,575,315	\$	1,130,817,547	\$ 1,076,362,235	\$ 3,368,755,097
Accident Year Incurred Loss and Loss Adjustment Expense	\$ 9,283,040,077	\$	9,406,744,609	\$ 8,999,899,976	\$ 27,689,684,662
Developed Loss and Loss Adjustment Expense Incurred	\$ 9,357,804,995	\$	9,534,798,343	\$ 9,924,799,216	\$ 28,817,402,554
Policyholders Dividends	\$ 33,186,199	\$	9,761,235	\$ 6,541,370	\$ 49,488,804
All Other Expenses	\$ 2,641,940,349	\$	2,678,410,761	\$ 2,654,923,295	\$ 7,975,274,405
Underwriting Gain (or Loss)	\$ 267,326,354	\$	48,277,349	\$ (549,982,761)	\$ (234,379,058)

Medical Loss Ratios for Florida Health Maintenance Organizations

Per Section 641.23, F.S. COMPANY NAME 2008 Ratios 2009 Ratios Aetna Health, Inc. 81.6790% 86.8352% AIDS Healthcare Foundation MCO of Florida, Inc. 76.2599% 93.4679% American Pioneer Health Plans, Inc. (A) N/A Americas Health Choice Medical Plan, Inc. In Rehabilitation In Rehabilitiation Amerigroup Florida, Inc. 82.3830% 85.6601% 83.5997% 87.4118% AvMed, Inc. Capital Health Plan, Inc. 90.3550% 94.7165% CarePlus Health Plans, Inc. 85.8961% 81.3151% Cigna Healthcare of Florida, Inc. 85.6552% 76.2460% Citrus Health Care, Inc. 98.2526% 87.1320% First Medical Health Plan of Florida, Inc. 79.5421% 84.5429% Florida Health Care Plan, Inc. ** 81% 83.6092% Freedom Health, Inc. 81.6279% 84.3520% Health First Health Plans, Inc. 83.2856% 87.6713% 82.0783% Health Options, Inc. 86.7073% Health Sun Health Plans, Inc. 84.8586% 84.8721% Healthease of Florida, Inc. 82.7313% 88.6342% Healthy Palm Beaches, Inc. 85.6065% 84.8844% Humana AdvantageCare Plan 84.4168% 94.7209% Humana Medical Plan, Inc. 82.4699% 80.4419% Healthspring of Florida,, Inc. (f/k/a Leon Medical Centers Health Plans Inc) 82.9604% 78.6494% Medica Health Plans of Florida, Inc. 72.8546% 87.4608% Medica HealthCare Plans, Inc. 87.7967% 84.5454% Molina Hlthcare of FL Inc (B) 91.8762% Neighborhood Health Partnership, Inc. 83.0588% 78.3564% Optimum Healthcare, Inc. 81.8158% 80.9435% Physicians Hlth Choice of FL Inc (A) 176.4970% Physicians United Plan, Inc. 94.4391% 89.1923% Preferred Care Partners, Inc. 84.7435% 80.3956% Preferred Medical Plan, Inc. 75.2367% 79.4938% Public Health Trust Dade County Florida 88.5601% 93.4705% Quality Health Plans, Inc. 88.7720% 88.8637% Summit Health Plan, Inc. 83.3416% 89.6090% Sunshine State Health Plan (A) 99.0900% Total Health Choice, Inc. 77.6525% 100.8018% United Healthcare Of Florida, Inc. 87.4861% 87.1597% Universal Health Care, Inc. 82.6318% 81.5241% Vista Health Plan, Inc. 86.7062% 89.0054% Vista Healthplan of South Florida, Inc. 82.5580% 83.1303% WellCare of Florida, Inc. 84.6496% 83.8574%

A= Licensed but had no enrollment

B=Operations for one month

Medical loss ratios are generally used as an indicator to determine the percentage of the HMO's premium dollars which are used to pay claims. It is calculated by dividing incurred losses by total revenue. Although the medical loss ratio is a ratio which is used to determine the percentage of premium dollars which are spent to pay claims, it is only one indicator among many which address the quality of health care provided by the HMO.

Source: Company Data Submitted to the NAIC.

^{**} Certain assets and liabilities of Florida Health Care Plan, Inc. were transferred to NAC Health on 12/31/08. Upon transfer Florida Health Care Plan, Inc. surrendered its Certificate of Authority as an HMO and changed its name to H.H. Holdings, and NAC Health changed its name to Florida Health Care Plan.



Budget Appropriation & Expenditures FY 09-10 Financial Services Commission Office of Insurance Regulation

		OIR Compliance & Enforcement Appropriation	OIR Executive Direction & Support Appropriation	Total Appropriation	
Full-time Equivalent Positions		265	35	300	
Total FTE		265	35	300	
Salaries and Benefits	010000	15,685,412	2,649,575	18,334,987	
Total S&B		15,685,412	2,649,575	18,334,987	
Other Personal Services	030000	175,000	0	175,000	
Total OPS		175,000	0	175,000	
Expense	040000	2,869,133	151,969	3,021,102	
Total Expense		2,869,133	151,969	3,021,102	
Operating Capital Outlay	060000	2,000	0	2,000	
Total OCO		2,000	0	2,000	
Florida Public Hurricane Loss Model	100515	623,512	0	623,512	
Total Special Categories		623,512	0	623,512	
Contracted Services	100777	728,016	117,710	845,726	
Total Contracted Services		728,016	117,710	845,726	
Risk Management	103241	173,368	0	173,368	
Total Risk Management		173,368	0	173,368	
Transter to DMS/Human Resources (Non-Operating)	107040	110,555	15,449	126,004	
Total Transfer to DMS/Human Res	sources	110,555	15,449	126,004	
Financial Exams Contracts-P&C Financial Exams Contracts-L&H	100523 100524	4,651,763 50,000	0	4,651,763 50,000	
Financial Exams Contracts		4,701,763	0	4,701,763	
SERVICE TOTAL SERVICE TOTAL ESTIMATED EXP	DENIDITI IDEO	25,068,759	2,934,703	28,003,462 28,003,462	

Insurance Commissioner's Regulatory Trust Fund Deposits to General Revenue

14,802,984 188,536,471

