

# REPORT OF TRUST FUNDS

REQUIRED BY SECTION 215.3206(3), FLORIDA STATUTES

Fiscal Year Ended June 30, 2010

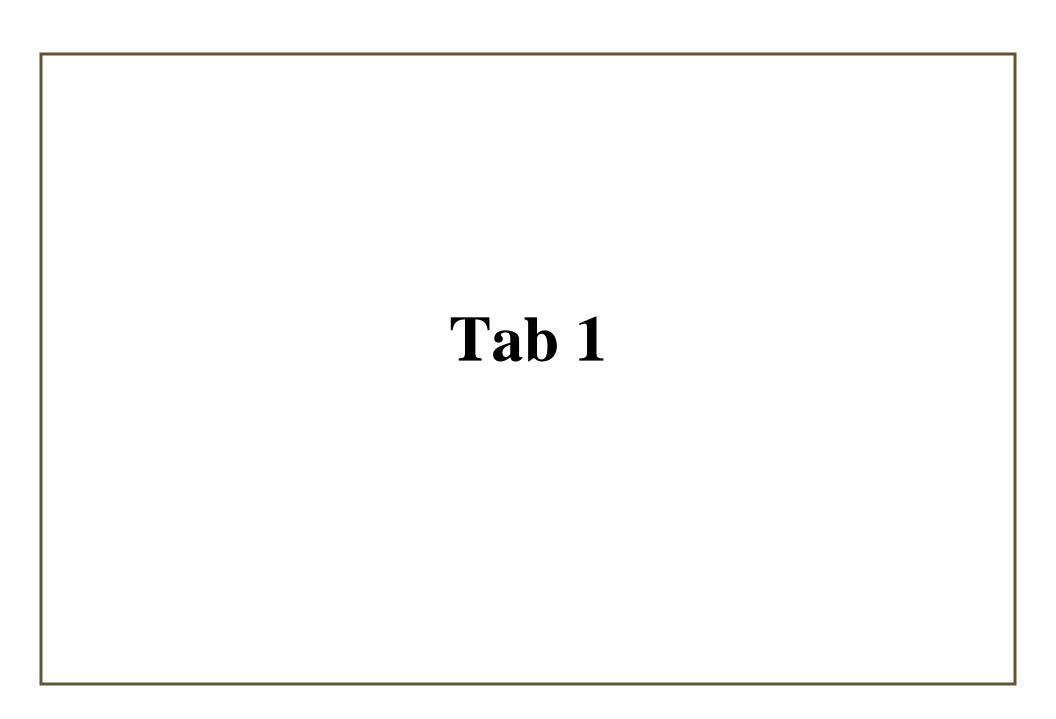
## REPORT OF TRUST FUNDS

REQUIRED BY SECTION 215.3206(3), FLORIDA STATUTES

- **Tab 1:** List of trust funds that are exempt from automatic termination pursuant to the provisions of Section 19(f)(3), Article III of the State Constitution. Revenues of these trust funds are presented by revenue categories for each of the last four fiscal years ended June 30.
- **Tab 2:** List of trust funds that are scheduled to terminate during the period September 1, 2010 through August 31, 2011.

## **SUPPLEMENTAL INFORMATION**

**Tab 3**: Trust funds scheduled for legislative review in accordance with Section 215.3208, Florida Statutes, during the regular session of the Legislature in year 2011.



# Trust Funds Exempt from Automatic Termination Revenues for the Fiscal Years Ended June 30

			FY 2010	FY 2009	FY 2008	FY 2007
370000	Departn	nent Of Environmental Protection				
370000-20-2-	-348013	FL Forever TF Series 2004 2nd & Series 2006	1st			
001800	REFUNDS		0.00	0.00	0.00	413.80
002000	SALE OF INV	ESTMENTS	0.00	0.00	0.00	152,869,031.84
		Total Revenues For Fund	\$0.00	\$0.00	\$0.00	\$152,869,445.64
370000-20-2-	-348014	FL Forever Non-bond Funding Sources				
000500	INTEREST		0.00	28,261.31	0.00	0.00
001500	TRANSFERS		0.00	0.00	0.00	609,404,572.05
001800	REFUNDS		0.00	10,425.00	505.00	0.00
002000	SALE OF INVESTMENTS		5,261,097.05	69,023,970.51	151,262,859.09	201,454,255.48
002100	LAND SALES	OR LEASES	866,674.34	0.00	0.00	0.00
		Total Revenues For Fund	\$6,127,771.39	\$69,062,656.82	\$151,263,364.09	\$810,858,827.53
370000-20-2-	-348015	FL Forever TF Series 2006-Issue 2				
002000	SALE OF INV	ESTMENTS	0.00	0.00	173,224,803.80	0.00
002200	SALE OF BON	NDS/REVENUE CERTIFICATES	0.00	0.00	0.00	150,008,752.50
		Total Revenues For Fund	\$0.00	\$0.00	\$173,224,803.80	\$150,008,752.50
370000-20-2-348016 FL Forever Series 2008 Series-Issue 1		FL Forever Series 2008 Series-Issue 1				
002000	SALE OF INV	ESTMENTS	0.00	0.00	147,153,466.25	0.00
002200	SALE OF BON	NDS/REVENUE CERTIFICATES	0.00	0.00	150,004,962.22	0.00
		Total Revenues For Fund	\$0.00	\$0.00	\$297,158,428.47	\$0.00

			FY 2010	FY 2009	FY 2008	FY 2007
370000	Departi	ment Of Environmental Protection				
370000-20-2-	348017	FL Forever Series 2008- 2nd Issue				
002000	SALE OF IN\	/ESTMENTS	0.00	134,737,633.55	20,536,833.51	0.00
002100	LAND SALES	S OR LEASES	0.00	2,070.00	0.00	0.00
002200	SALE OF BO	NDS/REVENUE CERTIFICATES	0.00	0.00	150,002,243.87	0.00
		Total Revenues For Fund	\$0.00	\$134,739,703.55	\$170,539,077.38	\$0.00
370000-20-2-	423001	Land Acquisition Trust Fund				
000100	FEES		346,114.55	349,365.77	335,720.80	299,415.24
000400	MISCELLANEOUS RECEIPTS		1,377.00	3,058.11	1,762.00	1,970.10
000500	INTEREST		18,506.52	20,960.34	0.00	51,298.07
001200	FINES, FORFEITURES, JUDGEMENTS, AND PENALTIES		5,846.32	12,000.00	0.00	15.00
001500	TRANSFERS		3,017,585.41	2,867,579.12	2,972,154.41	2,800,264.34
001600	DISTRIBUTIO	ON-TRANSFERS REQUIRED BY LAW	485,578,885.33	495,443,646.40	517,512,401.55	620,973,149.35
001800	REFUNDS		69,033.26	26,898.10	448,714.00	217,758.68
001900	SALES OF G	SOOD AND SERVICES	21,388.75	27,085.20	17,004.05	22,671.33
002000	SALE OF IN\	/ESTMENTS	161,650,000.00	181,475,000.00	173,525,000.00	547,875,000.00
002100	LAND SALES	S OR LEASES	12,673.18	5,990.36	20,340.36	21,534.99
002900	SALE OF SU	RPLUS PROPERTY	2,769.43	0.00	0.00	14,620.31
003700	PRIOR YEAR	R WARRANT CANCELLATIONS	208.40	0.00	123.02	0.00
		Total Revenues For Fund	\$650,724,388.15	\$680,231,583.40	\$694,833,220.19	\$1,172,277,697.41
370000-20-2-	549001	Project Construction Trust Fund				
002300	REPAYMENT	T OF LOANS	0.00	0.00	0.00	501.80
		Total Revenues For Fund	\$0.00	\$0.00	\$0.00	\$501.80

			FY 2010	FY 2009	FY 2008	FY 2007
370000	Departm	nent Of Environmental Protection				
370000-20-2-	-661001	Wastewater Treatment & Storm Water Mg	gt Revolving Loan TF			
000700	U S GRANTS		70,929,328.00	22,969,782.00	38,984,298.00	73,994,819.00
001500	TRANSFERS		6,559,000.00	0.00	10,016,910.00	6,483,090.00
001800	REFUNDS		729,077.00	0.00	0.00	0.00
002000	SALE OF INVE	ESTMENTS	98,200,000.00	73,350,000.00	166,575,000.00	89,225,000.00
002300	REPAYMENT	OF LOANS	47,867,972.14	41,302,191.94	32,581,157.38	25,805,147.36
		Total Revenues For Fund	\$224,285,377.14	\$137,621,973.94	\$248,157,365.38	\$195,508,056.36
370000-30-2-	-348010	FL Forever Series 03-Issue 3 & Series 04	-Issue 1			
002000	SALE OF INVE	ESTMENTS	0.00	0.00	0.00	7,590,798.29
		Total Revenues For Fund	\$0.00	\$0.00	\$0.00	\$7,590,798.29

			FY 2010	FY 2009	FY 2008	FY 2007
430000	Departn	nent Of Financial Services				
430000-20-2	-123001	Tobacco Settlement Clearing TF				
001200	FINES, FORF	EITURES, JUDGEMENTS, AND PENALTIES	382,538,060.40	797,856,584.19	444,420,090.99	437,737,588.19
001500	TRANSFERS		207,521,252.89	279,939,872.45	123,502,967.70	174,756,704.67
002000	SALE OF INV	ESTMENTS	404,429,354.49	786,369,695.15	486,456,176.04	380,586,189.40
		Total Revenues For Fund	\$994,488,667.78	\$1,864,166,151.79	\$1,054,379,234.73	\$993,080,482.26
430000-71-2	-720001	Treasury Cash Deposit Trust Fund				
001200	FINES, FORF	EITURES, JUDGEMENTS, AND PENALTIES	0.00	0.00	15.00	0.00
001500	TRANSFERS		0.00	7,748.97	0.00	0.00
002000	SALE OF INV	ESTMENTS	398,028,969.92	340,385,441.70	417,831,649.46	227,578,488.61
002700	SECURITY/ES	SCROW DEPOSITS	409,056,597.92	296,971,852.23	485,382,807.87	280,573,824.88
003700	PRIOR YEAR	WARRANT CANCELLATIONS	0.00	0.00	2,968.12	11,572.51
		Total Revenues For Fund	\$807,085,567.84	\$637,365,042.90	\$903,217,440.45	\$508,163,886.00
430000-71-2-728001		Treasurer-Investment Trust Fund				
000500	INTEREST		120,959,094.51	207,494,239.56	473,231,097.63	400,816,192.45
004000	OTHER NON	OPERATING RECEIPTS	15,503,456,226.45	15,815,147,066.13	18,559,034,784.18	16,810,833,350.03
		Total Revenues For Fund	\$15,624,415,320.96	\$16,022,641,305.69	\$19,032,265,881.81	\$17,211,649,542.48
430000-73-2	-155001	Deferred Compensation TF				
000100	FEES		1,294,431.38	513,887.43	669,240.50	610,826.59
000600	EMPLOYEE A	AND EMPLOYER CONTRIBUTIONS	119,924,212.02	124,296,806.32	142,989,239.39	132,498,135.54
001800	REFUNDS		4,488.67	11,707.97	7,007.76	4,491.41
002000	SALE OF INV	ESTMENTS	565,000.00	280,000.00	238,100.00	178,000.00
		Total Revenues For Fund	\$121,788,132.07	\$125,102,401.72	\$143,903,587.65	\$133,291,453.54
430000-74-2	-024001	Agents & Solicitors County Tax TF				
000300	TAXES		4,874,552.00	5,458,581.00	5,519,358.00	5,299,821.00
		Total Revenues For Fund	\$4,874,552.00	\$5,458,581.00	\$5,519,358.00	\$5,299,821.00

			FY 2010	FY 2009	FY 2008	FY 2007
430000	Department Of Financial Services					
430000-74-2	-385001	Prison Industries Trust Fund				
000400	MISCELLANEOUS RECEIPTS		642,430.47	553,497.44	467,807.74	454,034.78
002000	SALE OF INVESTMENTS		318,000.00	457,356.86	478,434.95	733,244.87
		Total Revenues For Fund	\$960,430.47	\$1,010,854.30	\$946,242.69	\$1,187,279.65

			FY 2010	FY 2009	FY 2008	FY 2007
439000	Division	Of Accounting And Auditing				
439000-74-2	-081001	Child Support Clearing Trust Fund				
003700	PRIOR YEAR	WARRANT CANCELLATIONS	451.51	0.00	0.00	0.00
004000	OTHER NON	OPERATING RECEIPTS	22,450,054.17	21,833,762.50	22,917,946.97	22,530,944.14
		Total Revenues For Fund	\$22,450,505.68	\$21,833,762.50	\$22,917,946.97	\$22,530,944.14
439000-74-2	-101001	Collections Internal Revenue Clr TF				
000600	EMPLOYEE A	AND EMPLOYER CONTRIBUTIONS	494,987,498.58	535,767,861.13	619,602,545.19	622,470,986.55
		Total Revenues For Fund	\$494,987,498.58	\$535,767,861.13	\$619,602,545.19	\$622,470,986.55
439000-74-2	-139001	Consolidated Misc Deduction TF				
004000	OTHER NON	OPERATING RECEIPTS	171,401,662.88	177,260,774.00	187,435,260.78	195,407,431.46
		Total Revenues For Fund	\$171,401,662.88	\$177,260,774.00	\$187,435,260.78	\$195,407,431.46
439000-74-2	-188001	Electronic Funds Transfer Clear TF-Sett	lement			
004000	OTHER NON	OPERATING RECEIPTS	44,845,484,172.96	44,484,311,205.24	46,573,063,816.51	44,688,213,842.56
		Total Revenues For Fund	\$44,845,484,172.96	\$44,484,311,205.24	\$46,573,063,816.51	\$44,688,213,842.56
439000-74-2	-188002	EFT-Forged Warrants Reconciliation				
004000	OTHER NON	OPERATING RECEIPTS	152,776.72	273,670.80	80,464.70	47,408.10
		Total Revenues For Fund	\$152,776.72	\$273,670.80	\$80,464.70	\$47,408.10
439000-74-2-188003 Electronic Funds Transfer Clearing TF Return		Returns				
004000	OTHER NON	OPERATING RECEIPTS	-809,825.55	459,015.79	2,828,513.70	-2,251,465.02
		Total Revenues For Fund	(\$809,825.55)	\$459,015.79	\$2,828,513.70	(\$2,251,465.02)

			FY 2010	FY 2009	FY 2008	FY 2007
439000	Divisio	on Of Accounting And Auditing				
439000-74-2	2-274001	Fed. Tax Levy Clearing TF				
003700	PRIOR YEA	AR WARRANT CANCELLATIONS	449.24	0.00	0.00	0.00
004000	OTHER NO	ON OPERATING RECEIPTS	4,949,187.42	4,425,476.11	4,436,779.06	4,292,527.81
		Total Revenues For Fund	\$4,949,636.66	\$4,425,476.11	\$4,436,779.06	\$4,292,527.81
439000-74-2	2-323001	Florida Retirement Clearing TF				
000600	EMPLOYE	E AND EMPLOYER CONTRIBUTIONS	622,134,928.88	619,859,109.77	643,032,567.78	630,932,403.83
		Total Revenues For Fund	\$622,134,928.88	\$619,859,109.77	\$643,032,567.78	\$630,932,403.83
439000-74-2	2-370001	Hospital Insurance Tax Clearing Trust F	und			
000600	EMPLOYE	E AND EMPLOYER CONTRIBUTIONS	145,348,628.51	144,288,591.61	153,726,309.84	154,073,370.95
		Total Revenues For Fund	\$145,348,628.51	\$144,288,591.61	\$153,726,309.84	\$154,073,370.95
439000-74-2	2-643001	Social Security Clearing Trust Fund				
000600	EMPLOYE	E AND EMPLOYER CONTRIBUTIONS	612,675,344.27	606,827,037.57	644,595,664.81	644,307,587.95
		Total Revenues For Fund	\$612,675,344.27	\$606,827,037.57	\$644,595,664.81	\$644,307,587.95

			FY 2010	FY 2009	FY 2008	FY 2007
480000	Departm	nent Of Education				
480000-20-2-	-004001	Lottery Capital Outlay & D/S TF Dep	t Of Education			
001500	TRANSFERS		310,673,493.75	279,320,078.81	236,500,633.86	206,142,042.03
002000	SALE OF INVE	ESTMENTS	262,137,316.23	498,155,576.51	526,069,942.51	127,373,484.89
002200	SALE OF BON	NDS/REVENUE CERTIFICATES	150,350,973.14	462,228,602.57	679,811,028.63	0.00
		Total Revenues For Fund	\$723,161,783.12	\$1,239,704,257.89	\$1,442,381,605.00	\$333,515,526.92
480000-20-2-	-071001	Div.of Univ Capital Improvement Fee	e TF			
000100	FEES		35,551,838.65	34,935,664.98	36,531,647.79	37,742,301.87
001500	TRANSFERS		0.00	4,550,000.00	121,984.09	0.00
002000	SALE OF INVE	ESTMENTS	70,799,088.83	51,694,424.60	37,333,767.11	31,190,572.33
002200	SALE OF BON	NDS/REVENUE CERTIFICATES	0.00	54,291,407.30	0.00	0.00
		Total Revenues For Fund	\$106,350,927.48	\$145,471,496.88	\$73,987,398.99	\$68,932,874.20
480000-20-2-137003 Construction TF State Univ System						
002000	SALE OF INVE	ESTMENTS	0.00	0.00	4,691,789.90	800,000.00
		Total Revenues For Fund	\$0.00	\$0.00	\$4,691,789.90	\$800,000.00
480000-20-2-	-178001	Educational Enhancement Trust Fur	nd			
000500	INTEREST		0.00	0.00	0.00	47,021.06
001500	TRANSFERS		1,461,915,161.45	1,465,272,238.69	1,288,291,452.26	1,320,008,050.53
001600	DISTRIBUTIO	N-TRANSFERS REQUIRED BY LAW	136,037,990.67	104,127,566.09	122,264,363.79	48,156,595.49
001800	REFUNDS		410,718.47	252,812.68	1,658,394.23	666,230.81
002000	SALE OF INVE	ESTMENTS	1,330,716,754.03	1,196,814,622.62	1,217,483,391.02	1,014,499,689.78
003700	PRIOR YEAR	WARRANT CANCELLATIONS	2,762.53	3,129.71	0.00	21,706.00
		Total Revenues For Fund	\$2,929,083,387.15	\$2,766,470,369.79	\$2,629,697,601.30	\$2,383,399,293.67

			FY 2010	FY 2009	FY 2008	FY 2007
480000	Departr	ment Of Education				
480000-20-2-	-543001	State School Trust Fund				
000100	FEES		1,356,088.60	1,088,479.45	1,163,183.22	1,149,303.13
000400	MISCELLANE	EOUS RECEIPTS	0.00	0.00	0.00	1,522,763.15
001200	FINES, FORF	FEITURES, JUDGEMENTS, AND PENALTIES	1,980,678.67	2,120,238.95	1,768,643.35	0.00
001500	TRANSFERS		0.00	0.00	0.00	176,863,805.00
001800	REFUNDS		74,792.53	717,660.98	1,644,702.35	2,541.68
002000	SALE OF INV	ESTMENTS	92,033,415.00	246,286,218.35	178,157,915.03	265,457,000.00
003600	UNCLAIMED	PROPERTY RECEIPTS	154,249,559.05	151,992,985.66	197,000,000.00	0.00
		Total Revenues For Fund	\$249,694,533.85	\$402,205,583.39	\$379,734,443.95	\$444,995,412.96
480000-20-2-	-555001	Pub Educ Capital Outlay & Debt Service T	F			
000300	TAXES		666,002,731.39	653,150,600.52	648,250,493.32	605,384,922.09
001500	TRANSFERS		0.00	0.00	4,695,437.62	0.00
001600	DISTRIBUTIO	ON-TRANSFERS REQUIRED BY LAW	431,699,858.51	473,100,960.08	455,857,328.46	545,996,178.53
001800	REFUNDS		2,874,496.18	7,633,323.91	9,169,954.67	21,163,261.96
002000	SALE OF INV	ESTMENTS	1,986,463,763.22	2,403,900,216.63	2,187,587,818.57	2,048,183,500.35
002200	SALE OF BO	NDS/REVENUE CERTIFICATES	795,326,274.08	969,203,955.90	1,207,293,331.96	954,073,865.40
		Total Revenues For Fund	\$3,882,367,123.38	\$4,506,989,057.04	\$4,512,854,364.60	\$4,174,801,728.33
480000-20-2-	612001	Sch/Dist & Com Coll Dist Cap Outlay & De	ept Ser TF			
001500	TRANSFERS		119,570,400.00	119,244,262.00	114,810,342.21	121,892,797.88
001800	REFUNDS		0.00	0.00	0.00	221,326.37
002000	SALE OF INV	ESTMENTS	127,263,627.83	121,018,190.99	122,982,967.52	119,231,508.76
002200	SALE OF BO	NDS/REVENUE CERTIFICATES	13,745,688.48	0.00	43,778,061.15	16,182,135.15
		Total Revenues For Fund	\$260,579,716.31	\$240,262,452.99	\$281,571,370.88	\$257,527,768.16

			FY 2010	FY 2009	FY 2008	FY 2007
489000	Florida S	School For The Deaf And The Blind				
489000-20-2	2-555002	Pub Ed Cap				
001500	TRANSFERS		14,916,528.67	7,617,855.43	15,094,257.82	8,683,800.00
001800	REFUNDS		42,201.97	0.00	0.00	0.00
		Total Revenues For Fund	\$14,958,730.64	\$7,617,855.43	\$15,094,257.82	\$8,683,800.00

<i>EE0000</i>	Donortmont Of Transportation	FY 2010	FY 2009	FY 2008	FY 2007
550000	Department Of Transportation				
550000-10-2-5	40001 State Transportation (Primary) Trust Fun	nd			
000100	FEES	6,799,001.20	3,884,669.56	1,909,650.31	1,621,542.69
000200	LICENSES	7,184,449.40	8,290,720.48	9,674,137.22	10,094,902.36
000400	MISCELLANEOUS RECEIPTS	48,091.97	179,395.11	101,064.99	217,060.61
000500	INTEREST	920,561.16	785,953.31	1,428,531.94	1,418,096.14
000700	U S GRANTS	1,844,897,360.03	1,989,317,220.85	2,076,037,549.99	2,158,241,416.13
001100	OTHER GRANTS	51,770,186.11	18,648,812.04	175,234.54	250,359.94
001200	FINES, FORFEITURES, JUDGEMENTS, AND PENALTIES	15,806,454.40	17,830,858.07	23,826,840.90	18,795,503.31
001500	TRANSFERS	2,876,361,595.64	2,889,832,858.08	3,479,037,359.84	3,378,228,196.86
001800	REFUNDS	501,588,275.05	547,214,192.54	626,403,922.86	441,643,293.43
001900	SALES OF GOOD AND SERVICES	10,038,891.52	10,472,655.44	13,884,249.21	14,974,830.29
002000	SALE OF INVESTMENTS	4,150,000,000.00	4,694,000,000.00	5,251,000,000.00	4,553,300,000.00
002100	LAND SALES OR LEASES	9,382,261.73	10,700,081.46	11,824,615.22	22,121,945.25
002300	REPAYMENT OF LOANS	4,624,401.00	3,120,904.45	2,700,000.00	0.00
002500	COLLECTIONS OF FEDERAL AND/OR STATE TAXES	982,847.94	972,688.77	1,134,384.82	1,280,565.00
002700	SECURITY/ESCROW DEPOSITS	1,502,637.41	942,120.68	1,280,179.10	1,739,310.02
002800	INSURANCE RECOVERIES-FIRE LOSSES	4,328.35	76,757.34	0.00	528,046.05
002900	SALE OF SURPLUS PROPERTY	584,811.93	760,612.05	760,806.27	1,242,399.50
003600	UNCLAIMED PROPERTY RECEIPTS	5,867.86	4,416.22	622.23	12,076.24
003700	PRIOR YEAR WARRANT CANCELLATIONS	262,468.61	782,584.02	3,619,680.25	684,439.90
003800	12 MONTH OLD WARRANTS (12 MO VOID)	511.75	15,637.41	187,813.37	6,239.16
004000	OTHER NON OPERATING RECEIPTS	1,559,965.80	1,297,533.65	2,739,767.07	3,463,685.28
004700	REPAYMENT OF REVOLVING FUNDS	0.00	102,500.00	0.00	0.00
	Total Revenues For Fund	\$9,484,324,968.86	\$10,199,233,171.53	\$11,507,726,410.13	\$10,609,863,908.16
550000-20-2-5	86001 Right-Of-Way Acquisition And Bridge Co	onstruction TF			
001500	TRANSFERS	244,000,000.00	287,000,000.00	210,000,000.00	336,102,205.08
002000	SALE OF INVESTMENTS	122,215,000.00	292,328,000.00	156,398,000.00	261,707,000.00
003700	PRIOR YEAR WARRANT CANCELLATIONS	94,169.00	666,817.00	39,113.00	5,200.00
	Total Revenues For Fund	\$366,309,169.00	\$579,994,817.00	\$366,437,113.00	\$597,814,405.08

			FY 2010	FY 2009	FY 2008	FY 2007
550000	Departn	nent Of Transportation				
550000-50-2-	199001	Everglades Parkway Construction Trust Fo	und			
002000	SALE OF INV	ESTMENTS	0.00	0.00	0.00	4,115,823.32
		Total Revenues For Fund	\$0.00	\$0.00	\$0.00	\$4,115,823.32
550000-50-2-	324001	Turnpike Renewal & Replacement Trust Fu	ınd			
001500	TRANSFERS		14,200,000.08	51,699,999.96	60,300,000.00	78,249,370.41
001800	REFUNDS		46,688.63	0.00	0.00	0.00
002000	SALE OF INV	ESTMENTS	30,763,000.00	33,387,000.00	91,014,000.00	67,265,000.00
002800	INSURANCE	RECOVERIES-FIRE LOSSES	0.00	104,192.28	0.00	0.00
		Total Revenues For Fund	\$45,009,688.71	\$85,191,192.24	\$151,314,000.00	\$145,514,370.41
550000-50-2-326001 Turnpike General Reserve Trust Fund						
000100	FEES		182,808.99	90,748.57	59,774.16	69,304.75
000400	MISCELLANE	OUS RECEIPTS	1,087.40	4,701.85	4,918.92	4,251.03
000500	INTEREST		9.72	71,119.05	130,730.30	309,941.17
001100	OTHER GRAN	NTS	322,839.28	622,505.94	37,421.25	13,050.00
001200	FINES, FORF	EITURES, JUDGEMENTS, AND PENALTIES	8,682.52	10,757.38	13,810.61	179,694.60
001500	TRANSFERS		302,291,372.56	172,782,698.87	404,220,968.28	339,934,824.70
001800	REFUNDS		9,599,203.51	14,444,453.81	3,521,461.64	4,649,632.74
001900	SALES OF GO	OOD AND SERVICES	1,659.69	3,679.82	3,830.00	2,737.00
002000	SALE OF INV	ESTMENTS	568,018,000.00	654,443,000.00	748,985,000.00	618,375,000.00
002100	LAND SALES	OR LEASES	11,032,483.78	9,130,384.52	10,754,701.32	11,720,969.13
002700	SECURITY/ES	SCROW DEPOSITS	0.00	150,000.00	0.00	0.00
002800	INSURANCE	RECOVERIES-FIRE LOSSES	96,847.35	44,075.42	1,617,276.19	0.00
002900	SALE OF SUF	RPLUS PROPERTY	1,520.00	3,329.00	7,618.39	298.75
003000	RECEIPTS FF	ROM SBA-EXCLUDING	357,032,972.02	247,908,339.26	398,249,216.64	424,811,206.93
003700	PRIOR YEAR	WARRANT CANCELLATIONS	0.00	0.00	20,000.00	0.00
		Total Revenues For Fund	\$1,248,589,486.82	\$1,099,709,793.49	\$1,567,626,727.70	\$1,400,070,910.80

			FY 2010	FY 2009	FY 2008	FY 2007
550000	Departm	ent Of Transportation				
550000-50-2-	340008	Turnpike Bond Construction 2000B TF				
002000	SALE OF INVE	STMENTS	0.00	558,702.55	2,488,806.46	4,605,835.00
		Total Revenues For Fund	\$0.00	\$558,702.55	\$2,488,806.46	\$4,605,835.00
550000-50-2-	340010	Turnpike Bond Construction 2004A TF				
002000	SALE OF INVE	STMENTS	0.00	0.00	0.00	126,706,651.65
		Total Revenues For Fund	\$0.00	\$0.00	\$0.00	\$126,706,651.65
550000-50-2-	340011	TPK Bond Construction TF 2006A				
002000	SALE OF INVE	STMENTS	0.00	0.00	92,166,300.63	187,821,082.31
002200	SALE OF BON	DS/REVENUE CERTIFICATES	0.00	0.00	0.00	275,563,487.72
		Total Revenues For Fund	\$0.00	\$0.00	\$92,166,300.63	\$463,384,570.03
550000-50-2-	340013	Turnpike Bond Construction TF 2008A				
002000	SALE OF INVE	STMENTS	0.00	159,242,300.50	38,488,589.74	0.00
002200	SALE OF BON	DS/REVENUE CERTIFICATES	0.00	0.00	193,124,059.15	0.00
		Total Revenues For Fund	\$0.00	\$159,242,300.50	\$231,612,648.89	\$0.00
550000-74-2-	413002	Jax Transportation Auth Proj Const TF 1992				
002000	SALE OF INVE	STMENTS	0.00	0.00	0.00	5,201,748.21
		Total Revenues For Fund	\$0.00	\$0.00	\$0.00	\$5,201,748.21
550000-74-2-413003 Jax Transportation Auth Proj Const TF 1997		Jax Transportation Auth Proj Const TF 1997				
002000	SALE OF INVE	STMENTS	0.00	0.00	16,595,397.09	11,004,032.83
		Total Revenues For Fund	\$0.00	\$0.00	\$16,595,397.09	\$11,004,032.83

			FY 2010	FY 2009	FY 2008	FY 2007
670000	Agency I	For Persons With Disabilities				
670000-20-2-0	21017	Administrative TF				
000700	U S GRANTS		102,243.60	100,147.30	165,688.72	135,188.18
001800	REFUNDS		0.00	0.00	0.00	150.00
002300	REPAYMENT (	DF LOANS	3,688.00	17,595.00	10,046.06	21,182.90
		Total Revenues For Fund	\$105,931.60	\$117,742.30	\$175,734.78	\$156,521.08
670000-20-2-1	22026	Tobacco Settlement TF				
001500	TRANSFERS		0.00	4,264,800.00	9,281,380.00	22,609,461.00
		Total Revenues For Fund	\$0.00	\$4,264,800.00	\$9,281,380.00	\$22,609,461.00

			FY 2010	FY 2009	FY 2008	FY 2007
720000	Departm	ent Of Management Services				
720000-20-2	-532002	Police And Firefighters Premium Tax T	F			
001500	TRANSFERS		512,354.00	0.00	0.00	0.00
001600	DISTRIBUTIO	N-TRANSFERS REQUIRED BY LAW	154,000,000.00	150,116,965.20	206,099,663.38	157,105,368.51
001800	REFUNDS		197,769.02	211,716.12	388,940.89	225,398.67
002000	SALE OF INVE	ESTMENTS	152,510,000.00	159,510,000.00	161,219,000.00	126,692,000.00
		Total Revenues For Fund	\$307,220,123.02	\$309,838,681.32	\$367,707,604.27	\$284,022,767.18
720000-60-2-313001 Florida Facilitiess Pool Clearing Trust Fu		Fund				
001500	TRANSFERS		2,494,088.00	0.00	0.00	0.00
002100	LAND SALES	OR LEASES	91,415,379.27	91,621,639.09	92,738,385.08	87,930,523.89
		Total Revenues For Fund	\$93,909,467.27	\$91,621,639.09	\$92,738,385.08	\$87,930,523.89
720000-73-2-309001 Florida Retirement System Trust Fund						
000600	EMPLOYEE A	ND EMPLOYER CONTRIBUTIONS	3,139,613.92	1,726,977.33	858,278.72	1,875,515.88
001500	TRANSFERS		0.00	119.02	124.65	471.78
001800	REFUNDS		96,259.19	124,832.04	39,944.51	33,756.39
002000	SALE OF INVE	ESTMENTS	6,246,161,000.00	5,670,377,000.00	5,166,870,993.00	4,777,779,450.00
003700	PRIOR YEAR	WARRANT CANCELLATIONS	157,737.32	559,122.76	848,212.97	338,170.42
003800	12 MONTH OL	D WARRANTS (12 MO VOID)	663,991.70	1,022,164.03	1,408,796.13	944,783.34
		Total Revenues For Fund	\$6,250,218,602.13	\$5,673,810,215.18	\$5,170,026,349.98	\$4,780,972,147.81
720000-73-2	-345001	FL Retirement Sys Preservation of Ben	efits Plan TF			
000600	EMPLOYEE A	ND EMPLOYER CONTRIBUTIONS	220,816.58	223,883.37	59,847.27	166,076.03
		Total Revenues For Fund	\$220,816.58	\$223,883.37	\$59,847.27	\$166,076.03

			FY 2010	FY 2009	FY 2008	FY 2007
720000	Departn	ment Of Management Services				
720000-73-2-	-379001	Institute of Food & Agriculture Science	e Supp Retiremt TF			
000600	EMPLOYEE A	AND EMPLOYER CONTRIBUTIONS	0.00	0.00	0.00	1,264,745.34
002000	SALE OF INV	'ESTMENTS	0.00	0.00	0.00	545,700.00
003800	12 MONTH O	LD WARRANTS (12 MO VOID)	0.00	0.00	0.00	1,872.54
		Total Revenues For Fund	\$0.00	\$0.00	\$0.00	\$1,812,317.88
720000-73-2-	-515002	Senior Mgmt Svcs Optional Annuity P	rogram TF			
000600	EMPLOYEE A	AND EMPLOYER CONTRIBUTIONS	596,140.42	637,088.08	718,656.14	831,549.71
002000	SALE OF INV	'ESTMENTS	243,000.00	382,580.18	627,763.00	785,599.37
		Total Revenues For Fund	\$839,140.42	\$1,019,668.26	\$1,346,419.14	\$1,617,149.08
720000-73-2-	-517001	Optional Retirement Program Trust Fu	und			
000600	EMPLOYEE A	AND EMPLOYER CONTRIBUTIONS	207,059,647.56	198,970,718.28	207,726,752.01	199,254,209.83
001500	TRANSFERS		0.00	4,023.66	0.00	0.00
002000	SALE OF INV	ESTMENTS	26,851,073.18	40,066,066.00	77,832,000.00	97,936,690.97
		Total Revenues For Fund	\$233,910,720.74	\$239,040,807.94	\$285,558,752.01	\$297,190,900.80
720000-73-2-	-583001	Retiree Health Insurance Subsidy TF				
000600	EMPLOYEE A	AND EMPLOYER CONTRIBUTIONS	108,730.54	3,222,984.13	2,128,822.93	147,581.52
002000	SALE OF INV	'ESTMENTS	338,800,000.00	318,600,000.00	303,811,000.00	290,438,500.00
		Total Revenues For Fund	\$338,908,730.54	\$321,822,984.13	\$305,939,822.93	\$290,586,081.52
720000-73-2-	-667002	State Employees Life Insurance Trust	Fund			
000600	EMPLOYEE A	AND EMPLOYER CONTRIBUTIONS	35,332,349.61	37,292,049.30	38,071,813.13	33,797,763.15
001500	TRANSFERS		1,400,000.00	0.00	1,100,000.00	3,500,000.00
001800	REFUNDS		665,010.00	0.00	0.00	148.75
002000	SALE OF INV	ESTMENTS	31,095,000.00	29,459,000.00	35,416,000.00	29,777,000.00
003700	PRIOR YEAR	WARRANT CANCELLATIONS	170.48	287.81	343.05	4.20
		Total Revenues For Fund	\$68,492,530.09	\$66,751,337.11	\$74,588,156.18	\$67,074,916.10

			FY 2010	FY 2009	FY 2008	FY 2007
720000	Departr	nent Of Management Services				
720000-73-2	-667003	State Employees Life Insurance Premiums	: TF			
000600	EMPLOYEE A	AND EMPLOYER CONTRIBUTIONS	0.00	0.00	0.00	93.63
002000	SALE OF INV	'ESTMENTS	0.00	0.00	0.00	10,234,163.68
		Total Revenues For Fund	\$0.00	\$0.00	\$0.00	\$10,234,257.31
720000-73-2-668003 State Employees Health Insurance Trust Fo		und				
000600	EMPLOYEE A	AND EMPLOYER CONTRIBUTIONS	1,736,545,372.38	1,560,996,455.90	1,490,512,108.74	1,359,240,632.55
001200	FINES, FORF	EITURES, JUDGEMENTS, AND PENALTIES	6,548.15	89,316.19	247,589.54	8,429.90
001500	TRANSFERS		19,600,000.00	21,000,000.00	25,407,057.19	22,600,000.00
001800	REFUNDS		33,777,400.21	29,319,779.16	37,810,615.55	22,714,781.66
002000	SALE OF INV	ESTMENTS	1,030,420,000.00	1,075,220,000.00	1,017,888,000.00	851,337,000.00
003700	PRIOR YEAR	WARRANT CANCELLATIONS	4,699.89	11,565.46	22,312.74	0.00
		Total Revenues For Fund	\$2,820,354,020.63	\$2,686,637,116.71	\$2,571,887,683.76	\$2,255,900,844.11
720000-73-2	-668004	State Employees Health Ins TF Tri Care				
000600	EMPLOYEE A	AND EMPLOYER CONTRIBUTIONS	0.00	0.00	3,334,029.55	7,074,833.27
002000	SALE OF INV	'ESTMENTS	0.00	0.00	3,494,936.97	5,467,000.00
		Total Revenues For Fund	\$0.00	\$0.00	\$6,828,966.52	\$12,541,833.27
720000-73-2	-671002	State Employees Disability Insurance TF				
000600	EMPLOYEE A	AND EMPLOYER CONTRIBUTIONS	555,726.87	754,560.38	1,002,123.68	959,813.37
001800	REFUNDS		826.13	0.00	0.00	0.00
002000	SALE OF INV	ESTMENTS	1,322,000.00	0.00	193,000.00	3,618,000.00
		Total Revenues For Fund	\$1,878,553.00	\$754,560.38	\$1,195,123.68	\$4,577,813.37
720000-73-2	-705001	FRS Contributions Clearing TF				
000600	EMPLOYEE A	AND EMPLOYER CONTRIBUTIONS	3,495,417,484.16	3,710,667,048.41	3,592,757,760.87	3,310,304,748.64
002000	SALE OF INV	ESTMENTS	0.00	0.00	0.00	24,800,400.00
		Total Revenues For Fund	\$3,495,417,484.16	\$3,710,667,048.41	\$3,592,757,760.87	\$3,335,105,148.64

			FY 2010	FY 2009	FY 2008	FY 2007
730000	Departm	nent Of Revenue				
730000-20-2	-166001	Documentary Stamp Tax Clearing Trust Fund				
000300	TAXES		1,078,561,961.07	1,122,781,683.99	1,954,931,180.92	3,032,836,536.76
001800	REFUNDS		604,007.38	1,474,063.93	708,754.83	325,255.70
003700	PRIOR YEAR	WARRANT CANCELLATIONS	718.20	0.00	0.00	0.00
004000	OTHER NON	OPERATING RECEIPTS	14,422,771.76	12,282,702.56	24,176,322.57	36,189,363.95
		Total Revenues For Fund	\$1,093,589,458.41	\$1,136,538,450.48	\$1,979,816,258.32	\$3,069,351,156.41
730000-20-2	-319001	Fuel Tax Collection Trust Fund				
000300	TAXES		2,266,911,197.70	2,226,487,657.50	2,294,863,554.14	2,318,494,478.63
001800	REFUNDS		248,969.38	38,367.47	240,286.81	461,597.66
003700	PRIOR YEAR	WARRANT CANCELLATIONS	0.00	0.00	11.24	12,477.35
		Total Revenues For Fund	\$2,267,160,167.08	\$2,226,526,024.97	\$2,295,103,852.19	\$2,318,968,553.64
730000-20-2	-492002	Motor Vehicle Warranty Trust Fund				
000100	FEES		1,350,685.40	1,324,765.40	2,098,792.28	2,320,075.73
001500	TRANSFERS		1,104.00	441.00	452.00	688.00
001800	REFUNDS		18,082.93	5,950.00	21,902.57	56,658.22
		Total Revenues For Fund	\$1,369,872.33	\$1,331,156.40	\$2,121,146.85	\$2,377,421.95
730000-20-2	-494001	Motor Vehicle Rental Surcharge Clearing TF				
000100	FEES		116,799,468.53	120,477,469.58	138,441,244.23	134,379,445.18
001800	REFUNDS		9,763,737.05	13,712,091.59	12,886,589.08	11,816,829.67
		Total Revenues For Fund	\$126,563,205.58	\$134,189,561.17	\$151,327,833.31	\$146,196,274.85
730000-20-2	-508001	Oil And Gas Tax Trust Fund				
000300	TAXES		3,928,740.19	7,860,482.89	13,263,928.76	9,288,043.81
001800	REFUNDS		135,087.03	0.00	122,636.16	0.00
		Total Revenues For Fund	\$4,063,827.22	\$7,860,482.89	\$13,386,564.92	\$9,288,043.81

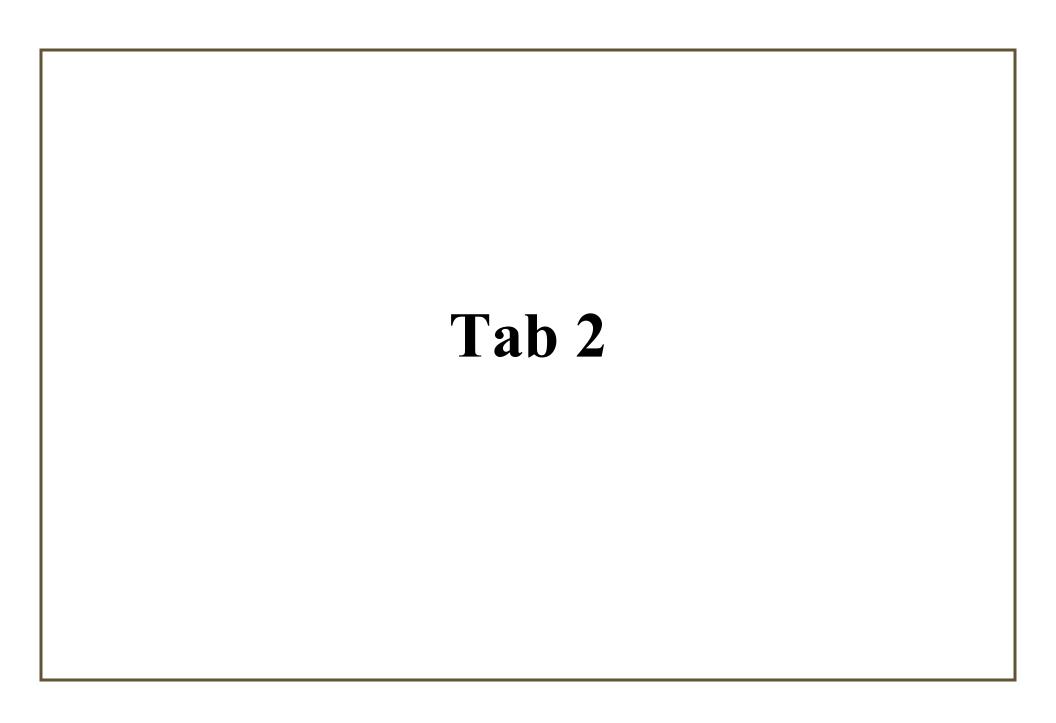
			FY 2010	FY 2009	FY 2008	FY 2007
730000	Departm	nent Of Revenue				
730000-20-2-544001		Pollutant Tax Clearing Trust Fund				
000300	TAXES		236,418,360.67	236,530,384.15	253,530,922.54	261,436,580.10
001800	REFUNDS		7,761.99	5,250.38	12,048.98	67,864.60
		Total Revenues For Fund	\$236,426,122.66	\$236,535,634.53	\$253,542,971.52	\$261,504,444.70
730000-20-2	2-617001	Second-Hand Dealer & Secondary Metals I	Recycler Cl			
000100	FEES		0.00	12.00	12,127.50	10,503.00
		Total Revenues For Fund	\$0.00	\$12.00	\$12,127.50	\$10,503.00
730000-20-2-618001		State Alternative Fuel User Fees				
000100	FEES		118,587.95	122,645.43	142,513.20	178,428.50
		Total Revenues For Fund	\$118,587.95	\$122,645.43	\$142,513.20	\$178,428.50
730000-20-2	2-636001	Severance Tax Solid Mineral Trust Fund				
000100	FEES		15,282,026.66	7,894,077.57	10,412,471.56	7,292,474.54
000300	TAXES		58,554,365.59	73,455,876.93	43,229,733.19	36,507,907.03
		Total Revenues For Fund	\$73,836,392.25	\$81,349,954.50	\$53,642,204.75	\$43,800,381.57
730000-20-2	2-645002	Solid Waste Management Clearing Trust F	und			
000100	FEES		23,433,891.02	23,043,594.47	27,190,226.09	29,063,558.06
000300	TAXES		6,958,521.89	7,816,690.95	9,026,680.19	9,278,774.91
001800	REFUNDS		198,262.86	2,900,459.57	76,231.01	353,729.12
005000	SUSPENSE		13,671,765.47	12,625,400.18	15,601,276.31	15,614,843.50
		Total Revenues For Fund	\$44,262,441.24	\$46,386,145.17	\$51,894,413.60	\$54,310,905.59

			FY 2010	FY 2009	FY 2008	FY 2007
730000	Departm	ent Of Revenue				
730000-20-2	2-733001	Dept of Revenue Premium Tax Clearing TF				
000300	TAXES		667,354,612.60	654,045,281.45	718,285,950.12	774,034,517.03
001800	REFUNDS		3,735,684.99	1,263,609.38	7,439,014.19	177,195.85
		Total Revenues For Fund	\$671,090,297.59	\$655,308,890.83	\$725,724,964.31	\$774,211,712.88
730000-71-2	2-625002	Security Deposits Trust Fund				
002700	SECURITY/ES	CROW DEPOSITS	105,339.40	165,606.48	35,154.59	5,700.00
		Total Revenues For Fund	\$105,339.40	\$165,606.48	\$35,154.59	\$5,700.00
730000-74-2-081002		Child Support Clearing TF				
001500	TRANSFERS		2,241,987.00	2,241,987.00	2,241,987.00	31,395,913.00
001800	REFUNDS		34,664.18	413,552.34	333,531.73	156,011.25
005900	CLIENT DEPO	SITS	318,365,678.07	289,457,109.16	218,058,132.68	168,812,251.39
		Total Revenues For Fund	\$320,642,329.25	\$292,112,648.50	\$220,633,651.41	\$200,364,175.64
730000-74-2	-144001	County Revenue Sharing TF				
001500	TRANSFERS		50,000,000.00	50,000,000.00	50,000,000.00	55,000,000.00
001600	DISTRIBUTION	N-TRANSFERS REQUIRED BY LAW	324,589,888.91	339,394,623.46	376,961,910.31	401,172,936.79
		Total Revenues For Fund	\$374,589,888.91	\$389,394,623.46	\$426,961,910.31	\$456,172,936.79
730000-74-2	2-448001	Local Option Fuel Tax Trust Fund				
001500	TRANSFERS		5,076,472.61	5,801,289.91	6,297,015.90	7,274,296.27
001800	REFUNDS		0.00	2,428,237.06	0.00	0.00
004000	OTHER NON C	DPERATING RECEIPTS	749,859,638.19	749,711,804.82	769,853,795.44	778,194,393.28
		Total Revenues For Fund	\$754,936,110.80	\$757,941,331.79	\$776,150,811.34	\$785,468,689.55

			FY 2010	FY 2009	FY 2008	FY 2007
730000	Departn	nent Of Revenue				
730000-74-2	2-449001	Local Alternative Fuel User Fees Clearing	ng TF			
001800	REFUNDS		48,700.01	57,891.84	72,625.57	118,372.14
		Total Revenues For Fund	\$48,700.01	\$57,891.84	\$72,625.57	\$118,372.14
730000-74-2	2-455001	Local Gov't Half-Cent Sales Tax Clearing	g Trust Fund			
001500	TRANSFERS		1,382,960,687.96	1,446,409,262.57	1,583,954,692.85	1,723,507,521.21
001600	DISTRIBUTIO	N-TRANSFERS REQUIRED BY LAW	55,600,637.19	58,617,680.10	56,633,102.89	49,193,752.38
001800	REFUNDS		0.00	0.00	114,763.86	0.00
003700	PRIOR YEAR	WARRANT CANCELLATIONS	2,932.89	0.00	0.00	0.00
		Total Revenues For Fund	\$1,438,564,258.04	\$1,505,026,942.67	\$1,640,702,559.60	\$1,772,701,273.59
730000-74-2-459002 Discretionary Sales Surtax Clearing T		Discretionary Sales Surtax Clearing TF				
001600	DISTRIBUTIO	N-TRANSFERS REQUIRED BY LAW	67,225,693.24	75,709,755.11	69,197,693.86	62,558,707.93
001800	REFUNDS		1,186,911.11	0.00	0.00	0.00
004000	OTHER NON	OPERATING RECEIPTS	1,652,807,019.17	1,682,364,358.82	1,832,187,718.02	1,933,881,381.91
		Total Revenues For Fund	\$1,721,219,623.52	\$1,758,074,113.93	\$1,901,385,411.88	\$1,996,440,089.84
730000-74-2	2-460001	Local Option Tourist Development TF				
001500	TRANSFERS		8,376.72	11,941.38	24,246.91	20,692.83
004000	OTHER NON	OPERATING RECEIPTS	4,912,000.00	5,044,510.84	6,383,719.00	6,372,141.45
		Total Revenues For Fund	\$4,920,376.72	\$5,056,452.22	\$6,407,965.91	\$6,392,834.28
730000-74-2	2-465001	Communications Service Tax Clearing 1	F			
000300	TAXES		1,348,975,918.71	1,441,593,077.82	1,417,092,476.90	1,387,220,272.35
001800	REFUNDS		1,764,731.17	5,474,098.46	16,670,794.57	307,412.49
003700	PRIOR YEAR	WARRANT CANCELLATIONS	0.00	0.00	14,186.48	0.00
		Total Revenues For Fund	\$1,350,740,649.88	\$1,447,067,176.28	\$1,433,777,457.95	\$1,387,527,684.84

			FY 2010	FY 2009	FY 2008	FY 2007
730000	Departn	nent Of Revenue				
730000-74-2-	501001	Municipal Revenue Sharing TF				
001500	TRANSFERS		45,000,000.00	45,000,000.00	45,000,000.00	50,000,000.00
001600	DISTRIBUTIO	N-TRANSFERS REQUIRED BY LAW	294,135,354.87	302,905,303.92	332,691,868.83	349,747,679.58
003700	PRIOR YEAR	WARRANT CANCELLATIONS	2,434.49	0.00	0.00	0.00
		Total Revenues For Fund	\$339,137,789.36	\$347,905,303.92	\$377,691,868.83	\$399,747,679.58
730000-74-2-662001 Local Communications Services Tax Cle		Clearing TF				
001600	DISTRIBUTIO	N-TRANSFERS REQUIRED BY LAW	807,000,000.00	873,700,000.00	818,000,000.00	744,000,000.00
001800	REFUNDS		0.00	10,567,128.62	0.00	0.00
		Total Revenues For Fund	\$807,000,000.00	\$884,267,128.62	\$818,000,000.00	\$744,000,000.00
730000-74-2-	777001	Ninth-Cent Fuel Tax Trust Fund				
004000	OTHER NON	OPERATING RECEIPTS	79,573,428.57	79,970,579.40	83,434,901.41	84,969,839.70
		Total Revenues For Fund	\$79,573,428.57	\$79,970,579.40	\$83,434,901.41	\$84,969,839.70

			FY 2010	FY 2009	FY 2008	FY 2007
760000	Departm	ent Of Highway Safety And Motor V	ehicles			
760000-20-2-	-410001	International Registration Clearing TF				
000200	LICENSES		1,553.63	26,933,221.11	49,752,631.15	53,425,538.68
001200	FINES, FORFE	EITURES, JUDGEMENTS, AND PENALTIES	0.00	110,620.00	171,005.00	146,840.00
001500	TRANSFERS		0.00	35,280.00	71,390.00	55,880.00
001800	REFUNDS		0.00	0.00	3,537.05	19,448.53
		Total Revenues For Fund	\$1,553.63	\$27,079,121.11	\$49,998,563.20	\$53,647,707.21
760000-20-2-	-452001	License Tax Collection TF				
000200	LICENSES		17,722,344.46	18,021,775.96	18,345,482.96	18,728,018.91
001800	REFUNDS		0.00	0.00	0.00	3,586.33
		Total Revenues For Fund	\$17,722,344.46	\$18,021,775.96	\$18,345,482.96	\$18,731,605.24
760000-20-2-488001		Motor Vehicle License Clearing TF				
000100	FEES		0.00	0.00	0.00	184.20
000200	LICENSES		1,002,524,872.74	962,318,761.07	993,563,330.03	1,006,222,596.73
000400	MISCELLANE	OUS RECEIPTS	0.00	5,797.50	0.00	0.00
001500	TRANSFERS		48,937.75	27,360,394.34	42,558,001.45	48,235,116.77
001800	REFUNDS		0.00	0.00	69,906.72	28,760.70
001900	SALES OF GO	OOD AND SERVICES	169,552.51	84,850.49	114,826.50	133,627.59
		Total Revenues For Fund	\$1,002,743,363.00	\$989,769,803.40	\$1,036,306,064.70	\$1,054,620,285.99
760000-74-2-	-625002	Security Deposits TF Hwy Safety Admin Di	v			
001800	REFUNDS		0.00	0.00	16,687.70	9,050.56
002700	SECURITY/ES	SCROW DEPOSITS	2,042,348.62	2,147,463.54	2,356,972.82	2,849,957.01
		Total Revenues For Fund	\$2,042,348.62	\$2,147,463.54	\$2,373,660.52	\$2,859,007.57



## TRUST FUNDS SCHEDULED TO TERMINATE

DURING THE PERIOD OF SEPTEMBER 1, 2010 THROUGH AUGUST 31, 2011

### OLO - 450000 DEPARTMENT OF STATE

L1	SF	FID	FUND TITLE
45	2	279	FINE ARTS COUNCIL TRUST FUND
45	2	450	LIBRARY SERVICES TRUST FUND

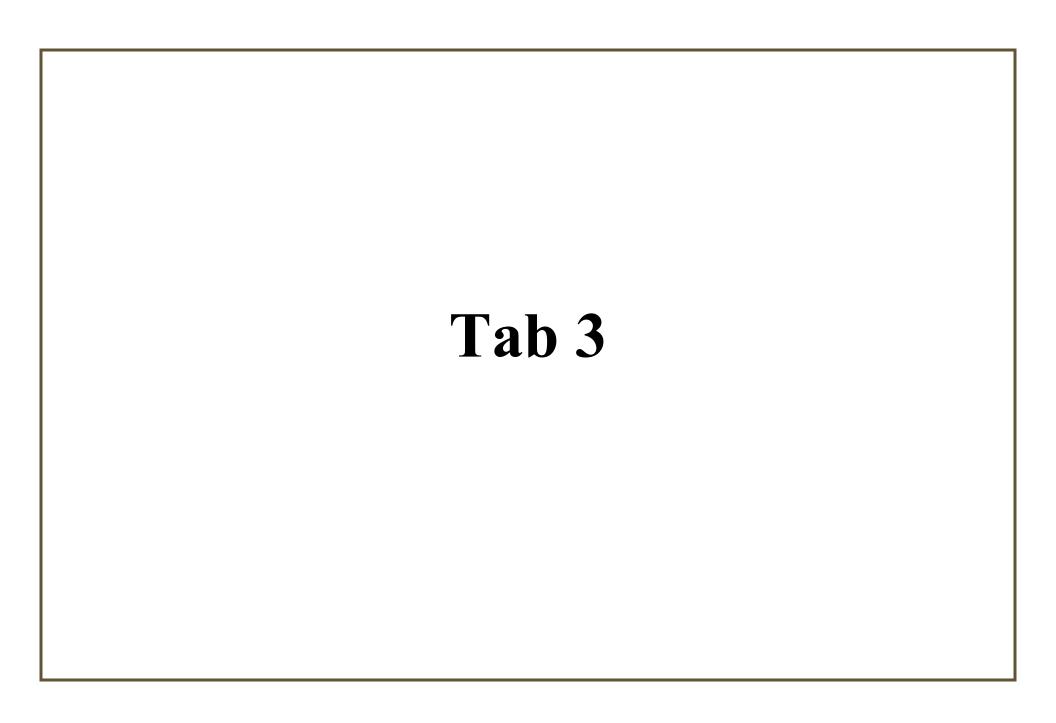
## TRUST FUNDS SCHEDULED TO TERMINATE

DURING THE PERIOD OF SEPTEMBER 1, 2010 THROUGH AUGUST 31, 2011

OLO - 620000 DEPARTMENT OF MILITARY AFFAIRS

L1 SF FID FUND TIT	
--------------------	--

62 2 261 FEDERAL GRANTS TRUST FUND



During the Regular Session of the Legislature in Year 2011

#### OLO - 360000 DEPARTMENT OF LOTTERY

L1	SF	FID	FUND TITLE
36	2	021	ADMINISTRATIVE TRUST FUND-DOL
36	2	510	OPERATING TRUST FUND-FL LOTTERY
36	2	605	SALARY CLEARING TRUST FUND-FLAIR USE ONLY

During the Regular Session of the Legislature in Year 2011

#### OLO - 370000 DEPARTMENT OF ENVIRONMENTAL PROTECTION

L1	SF	FID	FUND TITLE
37	2	021	ADMINISTRATIVE TRUST FUND
37	2	030	INVASIVE PLANT CONTROL TRUST FUND
37	2	035	AIR POLLUTION CONTROL TRUST FUND
37	2	044	DRINKING WATER REVOLVING LOAN TRUST FUND
37	2	050	ENVIRONMENTAL LABORATORY TRUST FUND
37	2	099	FLORIDA COASTAL PROTECTION TRUST FUND
37	2	131	CONSERVATION & RECREATION LANDS TRUST FUND
37	2	193	ECOSYSTEM MANAGEMENT & RESTORATION TRUST FUND
37	2	212	INLAND PROTECTION TRUST FUND
37	2	221	SOETF RESTORATION BOND SERIES 2010B BUILD AMERICA
37	2	261	FEDERAL GRANTS TRUST FUND - DEP
37	2	332	FLORIDA PRESERVATION 2000 TRUST FUND-SERIES 1999
37	2	339	GRANTS & DONATIONS TRUST FUND
37	2	348	FLORIDA FOREVER-GEN REV FUNDING
37	2	408	INTERNAL IMPROVEMENT TRUST FUND
37	2	423	LAND ACQUISITION TRUST FUND
37	2	499	MINERALS TRUST FUND
37	2	506	NONMANDATORY LAND RECLAMATION TRUST FUND
37	2	526	FLORIDA PERMIT FEE TRUST FUND
37	2	603	WATER PROTECTION AND SUSTAINABILITY PROGRAM TF
37	2	605	SALARY CLEARING TRUST FUND-FLAIR USE ONLY
37	2	613	DEPARTMENTAL CORRECTION
37	2	644	SOLID WASTE MANAGEMENT TRUST FUND
37	2	661	WASTEWATER TREATMENT & STORMWATER MGT REV LOAN T
37	2	675	STATE PARK TRUST FUND
37	2	776	WATER MANAGEMENT LAND TRUST FUND
37	2	780	WATER QUALITY ASSURANCE TRUST FUND
37	2	792	WORKING CAPITAL TRUST FUND

During the Regular Session of the Legislature in Year 2011

#### OLO - 430000 DEPARTMENT OF FINANCIAL SERVICES

L1	SF	FID	FUND TITLE
43	2	007	UNCLAIMED PROPERTY TRUST FUND
43	2	021	ADMINISTRATIVE TF ACCT/AUD DIV
43	2	024	AGENTS COUNTY LICENSE TAX TF
43	2	038	ANTI-FRAUD TRUST FUND
43	2	078	STATE RISK MANAGEMENT TRUST FUND
43	2	123	TOBACCO SETTLEMENT CLEARING TRUST FUND
43	2	155	DEFERRED COMPENSATION TF
43	2	275	FINANCIAL INSTITUTIONS REGULATORY TF
43	2	307	FEDERAL USE OF STATE LANDS TF
43	2	385	PRISON INDUSTRIES TRUST FUND
43	2	393	INSURANCE REGULATORY TF DOI
43	2	487	MORTGAGE GUARANTY TRUST FUND
43	2	536	PRENEED FUNERAL CONTRACT CONSUMER PROTECT TF DFS
43	2	545	PUBLIC DEPOSIT SECURITY TRUST FUND
43	2	573	REGULATORY TRUST FUND UNCLAIMED PROPERTY
43	2	582	REHABILITATION ADMINISTRATION EXPENSE FUND DFS
43	2	605	SALARY CLEARING TRUST FUND-FLAIR USE ONLY
43	2	622	STATE TREASURY ESCROW TRUST FUND
43	2	626	SECURITIES GUARANTY TF
43	2	719	FEDERAL EQUITABLE SHARING/LAW ENFORCEMENT TF DFS
43	2	720	TREASURY CASH DEPOSIT TRUST FUND DFS
43	2	725	TREASURY ADMIN AND INVESTMENT TRUST FUND
43	2	728	TREASURER-INVESTMENT TRUST FUND DFS
43	2	732	FROM TRUST FUNDS DFS/EOG
43	2	795	WORKERS COMP ADMINISTRATIVE TF DLES WRK COM DIV
43	2	798	SPECIAL DISABILITY TF DLES-WORKERS COMP DIV

During the Regular Session of the Legislature in Year 2011

#### OLO - 439000 DIVISION OF ACCOUNTING AND AUDITING

L1	SF	FID	FUND TITLE
43	2	081	CHILD SUPPORT CLEARING TRUST FUND B&F
43	2	101	COLL. INTERNAL REV. CLEAR TF BANKG-ACCT/AUD DIV
43	2	139	CONSOLIDATED MISC. DEDUC.CLEAR B&F ACCTG/AUD DIV
43	2	188	ELECTRONIC FUNDS TRANSFER CLEARING TF/SETTLEMENT
43	2	274	FED. TAX LEVY CLEARING TF B&F ACCTG/AUD DIV
43	2	323	FLORIDA RETIREMENT CLEARING TRUST FUND DFS
43	2	370	HOSPITAL INSURANCE TAX CLEARING TRUST FUND B & F
43	2	577	MISC DEDUC RESTORATION TF A & A DIV OF B & F
43	2	643	SOCIAL SECURITY CLEARING TRUST FUND B&F-DIV A/A

During the Regular Session of the Legislature in Year 2011

#### OLO - 550000 DEPARTMENT OF TRANSPORTATION

L1	SF	FID	FUND TITLE
55	2	074	CITRUS ADVERTISING TRUST FUND DEPT OF CITRUS
55	2	199	SALARY CLEARING TRUST FUND-FLAIR USE ONLY
55	2	324	TURNPIKE RENEWAL & REPLACEMENT TRUST FUND DOT
55	2	326	TURNPIKE GENERAL RESERVE TRUST FUND DOT
55	2	340	FROM TURNPIKE BOND CONSTRUCTION TF 2007A
55	2	540	STATE TRANSPORTATION TF DOT
55	2	586	RIGHT-OF-WAY ACQUISITION BOND PROCEEDS TF 2004A
55	2	605	SALARY CLEARING TRUST FUND-FLAIR USE ONLY
55	2	719	FEDERAL EQUITABLE SHARING/LAW ENFORCEMENT TF DOT
55	2	729	TOLL FACILITIES REVOLVING TF DOT
55	2	731	TRANSPORTATION DISADVANTAGED TRUST FUND DOT
55	2	734	TRANSPORTATION REVENUE BOND TRUST FUND
55	2	739	TRANSPORTATION GOVERNMENTAL BOND TRUST FUND

During the Regular Session of the Legislature in Year 2011

#### OLO - 620000 DEPARTMENT OF MILITARY AFFAIRS

L1	SF	FID	FUND TITLE
62	2	039	ARMORY BOARD TRUST FUND-02-03
62	2	069	CAMP BLANDING MANAGEMENT TRUST FUND DMA
62	2	087	EMERGENCY RESPONSE TRUST FUND-MILITARY AFFAIRS
62	2	261	FEDERAL GRANTS TRUST FUND - DMA
62	2	401	WELFARE TRANSITION TF
62	2	605	SALARY CLEARING TRUST FUND-FLAIR USE ONLY
62	2	719	FEDERAL EQUITABLE SHARING/LAW ENFORCEMENT TF DMA

During the Regular Session of the Legislature in Year 2011

#### OLO - 730000 DEPARTMENT OF REVENUE

L1	SF	FID	FUND TITLE
73	2	013	ADDITIONAL COURT COSTS CLEARING TRUST FUND DOR
73	2	021	ADMINISTRATIVE TRUST FUND DOR-INFO DIV
73	2	075	DOR ADMIN INCENTIVE TRUST FUND
73	2	081	CHILD SUPPORT CLEARING TRUST FUND DOR
73	2	092	CERTIFICATION PROGRAM TRUST FUND DEPT OF REVENUE
73	2	104	CHILD SUPPT ENFORCEMT APPLICANT& PROGRAM REVENUE
73	2	115	CLERK/COURT CHILD SUPP ENFORCE COLL SYS TF DOR
73	2	132	CONVENTION DEVELOPMENT TAX CLEARING TF DOR
73	2	144	REVENUE SHARING TRUST FUND FOR COUNTIES
73	2	166	DOCUMENTARY STAMP TAX CLEARING TRUST FUND
73	2	261	FEDERAL GRANTS TRUST FUND - DOR
73	2	290	FIREFIGHTERS' SUPPLEMENTAL COMPENSATION TF DOR
73	2	317	FUEL TAX REFUND PAYMENTS TRUST FUND DOR
73	2	319	FUEL TAX COLLECTION TRUST FUND
73	2	339	GRANTS AND DONATIONS TRUST FUND DOR
73	2	399	INTANGIBLE TAX TRUST FUND DOR AD VALOREM TAX DIV
73	2	448	LOCAL OPTION FUEL TAX TF-COLL & ENFORCEMENT DOR
73	2	449	LOCAL ALTERNATIVE FUEL USER FEES CLEARING TF DOR
73	2	455	LOCAL GOV HALF-CENT SALES TAX CLEAR TF DOR
73	2	459	DISCRETIONARY SALES SURTAX CLEARING TF DOR
73	2	460	LOCAL OPTION TOURIST DEVELOPMENT TF DOR
73	2	465	COMMUNICATIONS SERVICES TAX CL TRUST FUND
73	2	492	MOTOR VEHICLE WARRANTY TRUST FUND DOR
73	2	494	MOTOR VEHICLE RENTAL SURCHARGE CLEARING TF DOR
73	2	501	REVENUE SHARING FOR MUNICIPALITIES TF DOR
73	2	508	OIL AND GAS TAX TRUST FUND DOR
73	2	510	OPERATIONS TRUST FUND - DOR
73	2	544	POLLUTANT TAX CLEARING TRUST FUND DOR
73	2	588	DOR CLERKS OF THE COURT TRUST FUND
73	2	605	SALARY CLEARING TRUST FUND-FLAIR USE ONLY
73	2	607	SALES TAX SECURITY DEPOSIT TRUST FUND DOR
73	2	617	SECOND-HAND DEALER & SECONDARY METALS RECYCLER CL
73	2	618	STATE ALTERNATIVE FUEL USER FEES DOR
73	2	625	SECURITY DEPOSITS TRUST FUNDADMIN DIV-HSMV/DO
73	2	636	SEVERANCE TAX SOLID MINERAL TRUST FUND DOR
73	2	645	SOLID WASTE MANAGEMENT CLEARING TRUST FUND DOR
73	2	662	LOCAL COMM SVCS TAX CL TF
73	2	733	DEPT OF REVENUE PREMIUM TAX CLEARING TF
73	2	777	NINTH-CENT FUEL TAX TRUST FUND DOR
73	2	792	REVENUE-INFO DIV. WORKING CAPITAL TF DOR
73	2	975	AUDIT & WARRANT CLEARING TRUST FUND-DOR

During the Regular Session of the Legislature in Year 2011

#### OLO - 760000 DEPARTMENT OF HIGHWAY SAFETY AND MOTOR VEHICLES

L1	SF	FID	FUND TITLE
76	2	009	HIGHWAY SAFETY OPERATING TRUST FUND HSMV
76	2	172	DUI PROGRAMS COORDINATION TRUST FUND HSMV
76	2	261	FEDERAL GRANTS TRUST FUND - HSMV
76	2	319	FUEL TAX COLLECTION TRUST FUND
76	2	339	GRANTS AND DONATIONS TRUST FUND HSMV
76	2	364	HIGHWAY PATROL INSURANCE TRUST FUND HSMV
76	2	410	INTERNATIONAL REGISTRATION CLEARING TF HSMV
76	2	434	LAW ENFORCEMENT TF-HSMV
76	2	452	LICENSE TAX COLLECTION TF HSMV
76	2	463	MOBILE HOME&RECREATIONAL VEHICLE PROTECT TF HSMV
76	2	488	MOTOR VEHICLE LICENSE CLEARING TF-ADMIN SER HSMV
76	2	605	SALARY CLEARING TRUST FUND-FLAIR USE ONLY
76	2	625	SECURITY DEPOSITS TRUST FUNDADMIN DIV-HSMV/DOR
76	2	719	FEDERAL EQUITABLE SHARING/LAW ENFORCEMENT TF DFS