

REPORT OF TRUST FUNDS

REQUIRED BY SECTION 215.3206(3), FLORIDA STATUTES

Fiscal Year Ended June 30, 2009 REVISED 10/15/2009

REPORT OF TRUST FUNDS

REQUIRED BY SECTION 215.3206(3), FLORIDA STATUTES

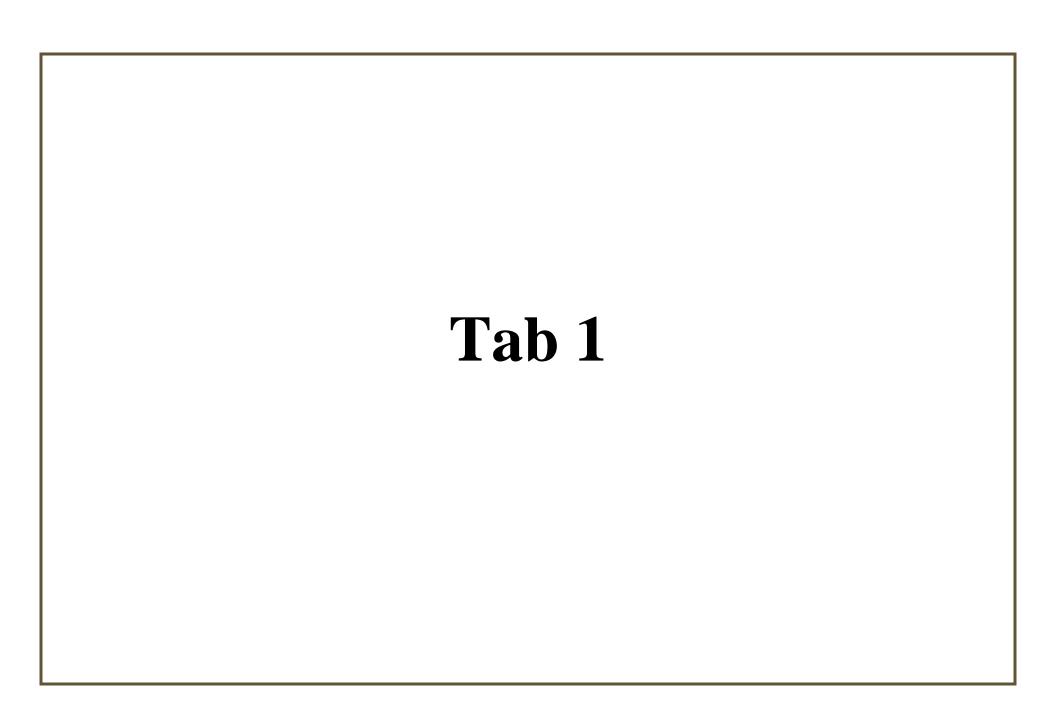
Tab 1: List of trust funds that are exempt from automatic termination pursuant to the provisions of Section 19(f)(3), Article III of the State Constitution. Revenues of these trust funds are presented by revenue categories for each of the last four fiscal years ended June 30.

NOTE: Fiscal year 2008 amounts for revenue categories 002000 (Sale of Investments) and 004000 (Other Non Operating Receipts) have been restated from prior year.

Tab 2: List of trust funds that are scheduled to terminate during the period September 1, 2009 through August 31, 2010.

SUPPLEMENTAL INFORMATION

Tab 3: Trust funds scheduled for legislative review in accordance with Section 215.3208, Florida Statutes, during the regular session of the Legislature in year 2010.



Trust Funds Exempt from Automatic Termination Revenues for the Fiscal Years Ended June 30

| | | | FY 2009 | FY 2008 | FY 2007 | FY 2006 |
|--------------|------------|---------------------------|----------------|----------------|--------------|---------|
| 220000 | State Co | ourts System | | | | |
| 220000-20-2- | -261003 | Federal Grants Trust Fund | | | | |
| 000700 | U S Grants | | 1,389,617.34 | 1,525,954.38 | 264,977.09 | 0.00 |
| 001500 | Transfers | | 5,497,278.87 | 6,268,492.94 | 0.00 | 0.00 |
| 001800 | Refunds | | 9,739.41 | 294.38 | 0.00 | 0.00 |
| | | Total Revenues For Fund | \$6,896,635.62 | \$7,794,741.70 | \$264,977.09 | \$0.00 |

| | | | FY 2009 | FY 2008 | FY 2007 | FY 2006 |
|--------------|--------------|-------------------------------------|------------------|------------------|------------------|------------------|
| 370000 | Departi | ment Of Environmental Protection | | | | |
| 370000-20-2- | 348013 | FL Forever TF Series 2004 2nd & Se | eries 2006 1st | | | |
| 001800 | Refunds | | 0.00 | 0.00 | 413.80 | 0.00 |
| 002000 | Sale Of Inve | estments | 0.00 | 0.00 | 152,869,031.84 | 0.00 |
| 002200 | Sale Of Bor | nds/Revenue Certificates | 0.00 | 0.00 | 0.00 | 150,007,948.50 |
| | | Total Revenues For Fund | \$0.00 | \$0.00 | \$152,869,445.64 | \$150,007,948.50 |
| 370000-20-2- | 348014 | FL Forever Non-bond Funding Sou | rces | | | |
| 000500 | Interest | | 28,261.31 | 0.00 | 0.00 | 0.00 |
| 001500 | Transfers | | 0.00 | 0.00 | 609,404,572.05 | 0.00 |
| 001800 | Refunds | | 10,425.00 | 505.00 | 0.00 | 0.00 |
| 002000 | Sale Of Inve | estments | 69,023,970.51 | 151,262,859.09 | 201,454,255.48 | 0.00 |
| | | Total Revenues For Fund | \$69,062,656.82 | \$151,263,364.09 | \$810,858,827.53 | \$0.00 |
| 370000-20-2- | 348015 | FL Forever TF Series 2006-Issue 2 | | | | |
| 002000 | Sale Of Inve | estments | 0.00 | 173,224,803.80 | 0.00 | 0.00 |
| 002200 | Sale Of Bor | nds/Revenue Certificates | 0.00 | 0.00 | 150,008,752.50 | 0.00 |
| | | Total Revenues For Fund | \$0.00 | \$173,224,803.80 | \$150,008,752.50 | \$0.00 |
| 370000-20-2- | 348016 | FL Forever Series 2008 Series-Issue | e 1 | | | |
| 002000 | Sale Of Inve | estments | 0.00 | 147,153,466.25 | 0.00 | 0.00 |
| 002200 | Sale Of Bor | nds/Revenue Certificates | 0.00 | 150,004,962.22 | 0.00 | 0.00 |
| | | Total Revenues For Fund | \$0.00 | \$297,158,428.47 | \$0.00 | \$0.00 |
| 370000-20-2- | 348017 | FL Forever Series 2008- 2nd Issue | | | | |
| 002000 | Sale Of Inve | estments | 134,737,633.55 | 20,536,833.51 | 0.00 | 0.00 |
| 002100 | Land Sales | Or Leases | 2,070.00 | 0.00 | 0.00 | 0.00 |
| 002200 | Sale Of Bor | nds/Revenue Certificates | 0.00 | 150,002,243.87 | 0.00 | 0.00 |
| | | Total Revenues For Fund | \$134,739,703.55 | \$170,539,077.38 | \$0.00 | \$0.00 |

| | | | FY 2009 | FY 2008 | FY 2007 | FY 2006 |
|--------------|--------------------------|----------------------------------|---------------------------|------------------|--------------------|------------------|
| 370000 | Departr | ment Of Environmental Protection | | | | |
| 370000-20-2- | 423001 | Land Acquisition Trust Fund | | | | |
| 000100 | Fees | | 349,365.77 | 335,720.80 | 299,415.24 | 283,992.11 |
| 000400 | Miscellaneo | us Receipts | 3,058.11 | 1,762.00 | 1,970.10 | 2,271.68 |
| 000500 | Interest | | 20,960.34 | 0.00 | 51,298.07 | 0.00 |
| 001200 | Fines, Forfe | itures, Judgments, And Penalties | 12,000.00 | 0.00 | 15.00 | 0.00 |
| 001500 | Transfers | | 2,867,579.12 | 2,972,154.41 | 2,800,264.34 | 2,832,273.68 |
| 001600 | Distribution- | Transfers Required By Law | 495,443,646.40 | 517,512,401.55 | 620,973,149.35 | 690,645,826.88 |
| 001800 | Refunds | | 26,898.10 | 448,714.00 | 217,758.68 | 30,796.35 |
| 001900 | Sales of Go | ods and Services | 27,085.20 | 17,004.05 | 22,671.33 | 22,633.00 |
| 002000 | Sale Of Inve | estments | 181,475,000.00 | 173,525,000.00 | 547,875,000.00 | 139,075,000.00 |
| 002100 | Land Sales Or Leases | | 5,990.36 | 20,340.36 | 21,534.99 | 35,231.73 |
| 002900 | Sale Of Surplus Property | | 0.00 | 0.00 | 14,620.31 | 0.00 |
| 003700 | Prior Year V | Varrant Cancellations | 0.00 | 123.02 | 0.00 | 0.00 |
| | | Total Revenues For Fund | \$680,231,583.40 | \$694,833,220.19 | \$1,172,277,697.41 | \$832,928,025.43 |
| 370000-20-2- | 549001 | Project Construction Trust Fund | | | | |
| 002300 | Repayment | Of Loans | 0.00 | 0.00 | 501.80 | 32,568.65 |
| | | Total Revenues For Fund | \$0.00 | \$0.00 | \$501.80 | \$32,568.65 |
| 370000-20-2- | 661001 | Wastewater Treatment & Storm Wa | ater Mgt Revolving Loan T | F | | |
| 000700 | U S Grants | | 22,969,782.00 | 38,984,298.00 | 73,994,819.00 | 63,909,239.00 |
| 001500 | Transfers | | 0.00 | 10,016,910.00 | 6,483,090.00 | 1,700,000.00 |
| 002000 | Sale Of Inve | estments | 73,350,000.00 | 166,575,000.00 | 89,225,000.00 | 113,075,000.00 |
| 002300 | Repayment | Of Loans | 41,302,191.94 | 32,581,157.38 | 25,805,147.36 | 26,594,645.00 |
| | | Total Revenues For Fund | \$137,621,973.94 | \$248,157,365.38 | \$195,508,056.36 | \$205,278,884.00 |

| | | | FY 2009 | FY 2008 | FY 2007 | FY 2006 |
|-----------------------|--|--------------------------------------|---------------|---------|----------------|------------------|
| 370000 | Department Of Environmental Protection | | | | | |
| 370000-30-2- | 348005 | Florida Forever Trust Fund | | | | |
| 002000 | Sale Of Inve | estments | 0.00 | 0.00 | 0.00 | 83,543,546.88 |
| 003700 | Prior Year V | Varrant Cancellations | 0.00 | 0.00 | 0.00 | 8,299.13 |
| | | Total Revenues For Fund | \$0.00 | \$0.00 | \$0.00 | \$83,551,846.01 |
| 370000-30-2-348009 FL | | FL Forever Series 2003-Issue 2 | | | | |
| 002000 | Sale Of Investments | | 0.00 | 0.00 | 0.00 | 113,207,110.72 |
| 002200 | Sale Of Bor | nds/Revenue Certificates | 0.00 | 0.00 | 0.00 | 100,002,776.11 |
| | | Total Revenues For Fund | \$0.00 | \$0.00 | \$0.00 | \$213,209,886.83 |
| 370000-30-2-348010 | | FL Forever Series 03-Issue 3 & Serie | es 04-Issue 1 | | | |
| 001800 | Refunds | | 0.00 | 0.00 | 0.00 | 362.50 |
| 002000 | Sale Of Investments | | 0.00 | 0.00 | 7,590,798.29 | 146,706,840.14 |
| 002200 | Sale Of Bor | nds/Revenue Certificates | 0.00 | 0.00 | 0.00 | 150,009,410.60 |
| | | Total Revenues For Fund | \$0.00 | \$0.00 | \$7,590,798.29 | \$296,716,613.24 |

| | | | FY 2009 | FY 2008 | FY 2007 | FY 2006 |
|--------------------|--------------|-----------------------------------|---------------------|---------------------|---------------------|---------------------|
| 430000 | Departr | ment Of Financial Services | | | | |
| 430000-20-2- | 123001 | Tobacco Settlement Clearing TF | | | | |
| 001200 | Fines, Forfe | itures, Judgments, And Penalties | 797,856,584.19 | 444,420,090.99 | 437,737,588.19 | 428,948,436.66 |
| 001500 | Transfers | | 279,939,872.45 | 123,502,967.70 | 174,756,704.67 | 200,287,123.06 |
| 002000 | Sale Of Inve | estments | 786,369,695.15 | 486,456,176.04 | 380,586,189.40 | 230,744,638.73 |
| | | Total Revenues For Fund | \$1,864,166,151.79 | \$1,054,379,234.73 | \$993,080,482.26 | \$859,980,198.45 |
| 430000-71-2- | 720001 | Treasury Cash Deposit Trust Fund | | | | |
| 001200 | Fines, Forfe | itures, Judgments, And Penalties | 0.00 | 15.00 | 0.00 | 0.00 |
| 001500 | Transfers | | 7,748.97 | 0.00 | 0.00 | 0.00 |
| 002000 | Sale Of Inve | estments | 340,385,441.70 | 417,831,649.46 | 227,578,488.61 | 341,715,321.31 |
| 002700 | Security/Esc | crow Deposits | 296,971,852.23 | 485,382,807.87 | 280,573,824.88 | 303,523,454.53 |
| 003700 | Prior Year V | Varrant Cancellations | 0.00 | 2,968.12 | 11,572.51 | 88,803.08 |
| | | Total Revenues For Fund | \$637,365,042.90 | \$903,217,440.45 | \$508,163,886.00 | \$645,327,578.92 |
| 430000-71-2- | 728001 | Treasurer-Investment Trust Fund | | | | |
| 000500 | Interest | | 207,494,239.56 | 473,231,097.63 | 400,816,192.45 | 242,082,940.24 |
| 004000 | Other Non C | Operating Receipts | 15,815,147,066.13 | 18,559,034,784.18 | 16,810,833,350.03 | 16,128,461,618.28 |
| | | Total Revenues For Fund | \$16,022,641,305.69 | \$19,032,265,881.81 | \$17,211,649,542.48 | \$16,370,544,558.52 |
| 430000-73-2- | 155001 | Deferred Compensation TF | | | | |
| 000100 | Fees | | 513,887.43 | 669,240.50 | 610,826.59 | 662,070.00 |
| 000600 | Employee A | and Employer Contributions | 124,296,806.32 | 142,989,239.39 | 132,498,135.54 | 128,526,247.95 |
| 001800 | Refunds | | 11,707.97 | 7,007.76 | 4,491.41 | 8,418.00 |
| 002000 | Sale Of Inve | estments | 280,000.00 | 238,100.00 | 178,000.00 | 3,837,059.00 |
| | | Total Revenues For Fund | \$125,102,401.72 | \$143,903,587.65 | \$133,291,453.54 | \$133,033,794.95 |
| 430000-74-2-024001 | | Agents & Solicitors County Tax TF | | | | |
| 000300 | Taxes | | 5,458,581.00 | 5,519,358.00 | 5,299,821.00 | 5,246,202.00 |
| | | Total Revenues For Fund | \$5,458,581.00 | \$5,519,358.00 | \$5,299,821.00 | \$5,246,202.00 |

| | | | FY 2009 | FY 2008 | FY 2007 | FY 2006 |
|---------------|----------------------------------|------------------------------|----------------|--------------|----------------|--------------|
| 430000 | Department Of Financial Services | | | | | |
| 430000-74-2-3 | 385001 | Prison Industries Trust Fund | | | | |
| 000400 | Miscellaneou | us Receipts | 553,497.44 | 467,807.74 | 454,034.78 | 500,558.19 |
| 002000 | Sale Of Inves | stments | 457,356.86 | 478,434.95 | 733,244.87 | 497,477.89 |
| | | Total Revenues For Fund | \$1,010,854.30 | \$946,242.69 | \$1,187,279.65 | \$998,036.08 |

| | | | FY 2009 | FY 2008 | FY 2007 | FY 2006 |
|--------------|-----------|------------------------------------|---------------------|---------------------|---------------------|---------------------|
| 439000 | Division | on Of Accounting And Auditing | | | | |
| 439000-74-2- | -081001 | Child Support Clearing Trust Fun | d | | | |
| 004000 | Other Nor | Operating Receipts | 21,833,762.50 | 22,917,946.97 | 22,530,944.14 | 23,637,153.13 |
| | | Total Revenues For Fund | \$21,833,762.50 | \$22,917,946.97 | \$22,530,944.14 | \$23,637,153.13 |
| 439000-74-2- | -101001 | Collections Internal Revenue Clr | TF | | | |
| 000600 | Employee | And Employer Contributions | 535,767,861.13 | 619,602,545.19 | 622,470,986.55 | 597,259,406.74 |
| | | Total Revenues For Fund | \$535,767,861.13 | \$619,602,545.19 | \$622,470,986.55 | \$597,259,406.74 |
| 439000-74-2- | -139001 | Consolidated Misc Deduction TF | | | | |
| 004000 | Other Nor | Operating Receipts | 177,260,774.00 | 187,435,260.78 | 195,407,431.46 | 199,847,409.00 |
| | | Total Revenues For Fund | \$177,260,774.00 | \$187,435,260.78 | \$195,407,431.46 | \$199,847,409.00 |
| 439000-74-2- | -188001 | Electronic Funds Transfer Clear 1 | F-Settlement | | | |
| 004000 | Other Nor | Operating Receipts | 44,484,311,205.24 | 46,573,063,816.51 | 44,688,213,842.56 | 40,914,294,621.34 |
| | | Total Revenues For Fund | \$44,484,311,205.24 | \$46,573,063,816.51 | \$44,688,213,842.56 | \$40,914,294,621.34 |
| 439000-74-2- | -188002 | EFT-Forged Warrants Reconciliat | ion | | | |
| 004000 | Other Nor | Operating Receipts | 273,670.80 | 80,464.70 | 47,408.10 | 35,608.06 |
| | | Total Revenues For Fund | \$273,670.80 | \$80,464.70 | \$47,408.10 | \$35,608.06 |
| 439000-74-2- | -188003 | Electronic Funds Transfer Clearing | ng TF Returns | | | |
| 004000 | Other Nor | Operating Receipts | 459,015.79 | 2,828,513.70 | -2,251,465.02 | -262,144.07 |
| | | Total Revenues For Fund | \$459,015.79 | \$2,828,513.70 | (\$2,251,465.02) | (\$262,144.07) |
| 439000-74-2- | -274001 | Fed. Tax Levy Clearing TF | | | | |
| 004000 | Other Nor | n Operating Receipts | 4,425,476.11 | 4,436,779.06 | 4,292,527.81 | 3,318,030.40 |
| | | Total Revenues For Fund | \$4,425,476.11 | \$4,436,779.06 | \$4,292,527.81 | \$3,318,030.40 |
| | | | | | | |

| | | | FY 2009 | FY 2008 | FY 2007 | FY 2006 |
|---------------|------------|-------------------------------------|------------------|------------------|------------------|------------------|
| 439000 | Divisio | n Of Accounting And Auditing | | | | |
| 439000-74-2-3 | 23001 | Florida Retirement Clearing TF | | | | |
| 000600 | Employee A | and Employer Contributions | 619,859,109.77 | 643,032,567.78 | 630,932,403.83 | 506,851,835.33 |
| | | Total Revenues For Fund | \$619,859,109.77 | \$643,032,567.78 | \$630,932,403.83 | \$506,851,835.33 |
| 439000-74-2-3 | 70001 | Hospital Insurance Tax Clearing Tr | ust Fund | | | |
| 000600 | Employee A | and Employer Contributions | 144,288,591.61 | 153,726,309.84 | 154,073,370.95 | 148,743,564.12 |
| | | Total Revenues For Fund | \$144,288,591.61 | \$153,726,309.84 | \$154,073,370.95 | \$148,743,564.12 |
| 439000-74-2-6 | 43001 | Social Security Clearing Trust Fund | 1 | | | |
| 000600 | Employee A | and Employer Contributions | 606,827,037.57 | 644,595,664.81 | 644,307,587.95 | 622,338,021.97 |
| | | Total Revenues For Fund | \$606,827,037.57 | \$644,595,664.81 | \$644,307,587.95 | \$622,338,021.97 |

| | | | FY 2009 | FY 2008 | FY 2007 | FY 2006 |
|----------------------------|---------------|------------------------------------|--------------------|--------------------|------------------|------------------|
| 480000 | Departm | nent Of Education | | | | |
| 480000-20-2-004001 Lottery | | Lottery Capital Outlay & D/S TF D | Pept Of Education | | | |
| 001500 | Transfers | | 279,320,078.81 | 236,500,633.86 | 206,142,042.03 | 201,843,910.93 |
| 002000 | Sale Of Inves | stments | 498,155,576.51 | 526,069,942.51 | 127,373,484.89 | 240,965,992.52 |
| 002200 | Sale Of Bond | ds/Revenue Certificates | 462,228,602.57 | 679,811,028.63 | 0.00 | 166,125,070.70 |
| | | Total Revenues For Fund | \$1,239,704,257.89 | \$1,442,381,605.00 | \$333,515,526.92 | \$608,934,974.15 |
| 480000-20-2-0 | 026092 | AFC-1997 Project Construction T | rust Fund | | | |
| 002000 | Sale Of Inves | stments | 0.00 | 89,119.35 | 0.00 | 23.85 |
| | | Total Revenues For Fund | \$0.00 | \$89,119.35 | \$0.00 | \$23.85 |
| 480000-20-2-0 | 026093 | Ancillary Facilities Const TF 98 P | roj Const | | | |
| 002000 | Sale Of Inves | stments | 0.00 | 156,751.77 | 2,899.82 | 0.00 |
| | | Total Revenues For Fund | \$0.00 | \$156,751.77 | \$2,899.82 | \$0.00 |
| 480000-20-2-0 | 026094 | AFC-2001 Project Construction T | F | | | |
| 002000 | Sale Of Inves | stments | 0.00 | 3,354,940.61 | 1,142,182.51 | 1,997,245.62 |
| | | Total Revenues For Fund | \$0.00 | \$3,354,940.61 | \$1,142,182.51 | \$1,997,245.62 |
| 480000-20-2-0 | 026252 | Ancillary FAC Const Trust Fund I | FSU | | | |
| 002000 | Sale Of Inves | stments | 0.00 | 713,857.68 | 0.00 | 8,745,153.18 |
| | | Total Revenues For Fund | \$0.00 | \$713,857.68 | \$0.00 | \$8,745,153.18 |
| 480000-20-2-0 | 026253 | Ancillary FAC Const Trust Fund I | - SU | | | |
| 002000 | Sale Of Inves | stments | 0.00 | 0.00 | 479,858.67 | 1,799,815.13 |
| | | Total Revenues For Fund | \$0.00 | \$0.00 | \$479,858.67 | \$1,799,815.13 |

| | | | FY 2009 | FY 2008 | FY 2007 | FY 2006 |
|---------------|--------------|---|---------|----------------|-----------------|-----------------|
| 480000 | Departn | nent Of Education | | | | |
| 480000-20-2-0 | 026254 | From Ancillary Facilities Construction TF | | | | |
| 002000 | Sale Of Inve | stments | 0.00 | 1,734,670.23 | 25,700,690.02 | 4,000,000.00 |
| 002200 | Sale Of Bon | ds/Revenue Certificates | 0.00 | 0.00 | 0.00 | 29,700,690.02 |
| | | Total Revenues For Fund | \$0.00 | \$1,734,670.23 | \$25,700,690.02 | \$33,700,690.02 |
| 480000-20-2-0 | 026255 | Ancillary Facilities Construction TF | | | | |
| 002000 | Sale Of Inve | stments | 0.00 | 1,534,607.96 | 17,015,714.50 | 15,000,000.00 |
| 002200 | Sale Of Bon | ds/Revenue Certificates | 0.00 | 0.00 | 0.00 | 32,015,714.50 |
| | | Total Revenues For Fund | \$0.00 | \$1,534,607.96 | \$17,015,714.50 | \$47,015,714.50 |
| 480000-20-2-0 | 026441 | AFC-UCF DRC 92 Const TF | | | | |
| 002000 | Sale Of Inve | stments | 0.00 | 56,018.33 | 0.00 | 0.00 |
| | | Total Revenues For Fund | \$0.00 | \$56,018.33 | \$0.00 | \$0.00 |
| 480000-20-2-0 | 026447 | Ancillary Facilities Const TF UCF | | | | |
| 002000 | Sale Of Inve | stments | 0.00 | 0.00 | 360,275.53 | 0.00 |
| | | Total Revenues For Fund | \$0.00 | \$0.00 | \$360,275.53 | \$0.00 |
| 480000-20-2-0 | 026448 | UCF Ancilliary Facilities Const TF | | | | |
| 002000 | Sale Of Inve | stments | 0.00 | 0.00 | 2,299,025.07 | 0.00 |
| | | Total Revenues For Fund | \$0.00 | \$0.00 | \$2,299,025.07 | \$0.00 |
| 480000-20-2-0 | 026449 | Ancillary Facilities Const TF UCF | | | | |
| 002000 | Sale Of Inve | stments | 0.00 | 0.00 | 479,952.53 | 0.00 |
| | | Total Revenues For Fund | \$0.00 | \$0.00 | \$479,952.53 | \$0.00 |

| 400000 | D | (man) Of Education | FY 2009 | FY 2008 | FY 2007 | FY 2006 |
|--------------|---------------------|--------------------------------------|---------|----------------|----------------|-----------------|
| 480000 | Depart | tment Of Education | | | | |
| 480000-20-2- | 026450 | 2004 Project Const TF | | | | |
| 002000 | Sale Of Inv | vestments | 0.00 | 0.00 | 0.00 | 4,610,189.44 |
| | | Total Revenues For Fund | \$0.00 | \$0.00 | \$0.00 | \$4,610,189.44 |
| 480000-20-2- | 026451 | Ancillary Facilities Const TF | | | | |
| 002000 | Sale Of Inv | vestments | 0.00 | 638,095.22 | 2,438,393.61 | 10,000,000.00 |
| | | Total Revenues For Fund | \$0.00 | \$638,095.22 | \$2,438,393.61 | \$10,000,000.00 |
| 480000-20-2- | 026547 | ANC FAC Const TF USF 05 Parking | | | | |
| 002000 | Sale Of Inv | vestments | 0.00 | 678,410.13 | 1,698,494.37 | 10,700,000.00 |
| | | Total Revenues For Fund | \$0.00 | \$678,410.13 | \$1,698,494.37 | \$10,700,000.00 |
| 480000-20-2- | 026644 | ANC FAC Const TF FAU | | | | |
| 002000 | Sale Of Investments | | 0.00 | 267,211.19 | 0.00 | 0.00 |
| | | Total Revenues For Fund | \$0.00 | \$267,211.19 | \$0.00 | \$0.00 |
| 480000-20-2- | 026645 | AFC Trust Fund FAU | | | | |
| 002000 | Sale Of Inv | vestments | 0.00 | 1,511.96 | 0.00 | 204,815.00 |
| | | Total Revenues For Fund | \$0.00 | \$1,511.96 | \$0.00 | \$204,815.00 |
| 480000-20-2- | 026847 | ANC FAC Const TF FIU 05 Housing | | | | |
| 002000 | Sale Of Inv | vestments | 0.00 | 1,602,800.60 | 3,400,000.00 | 25,385,691.00 |
| | | Total Revenues For Fund | \$0.00 | \$1,602,800.60 | \$3,400,000.00 | \$25,385,691.00 |
| 480000-20-2- | 064001 | Div.of Univ. Building Fee Trust Fund | | | | |
| 002000 | Sale Of Inv | vestments | 0.00 | 121,984.09 | 0.00 | 0.00 |
| | | Total Revenues For Fund | \$0.00 | \$121,984.09 | \$0.00 | \$0.00 |
| | | | | | | |

| | | | FY 2009 | FY 2008 | FY 2007 | FY 2006 |
|--------------------|---------------|-----------------------------------|--------------------|--------------------|--------------------|--------------------|
| 480000 | Departr | nent Of Education | | | | |
| 480000-20-2- | 071001 | Div.of Univ Capital Improvement I | Fee TF | | | |
| 000100 | Fees | | 34,935,664.98 | 36,531,647.79 | 37,742,301.87 | 34,825,228.49 |
| 001500 | Transfers | | 4,550,000.00 | 121,984.09 | 0.00 | 0.00 |
| 002000 | Sale Of Inve | estments | 51,694,424.60 | 37,333,767.11 | 31,190,572.33 | 35,515,319.37 |
| 002200 | Sale Of Bon | nds/Revenue Certificates | 54,291,407.30 | 0.00 | 0.00 | 0.00 |
| | | Total Revenues For Fund | \$145,471,496.88 | \$73,987,398.99 | \$68,932,874.20 | \$70,340,547.86 |
| 480000-20-2- | 137003 | Construction TF State Univ System | m | | | |
| 002000 | Sale Of Inve | estments | 0.00 | 4,691,789.90 | 800,000.00 | 3,154,124.13 |
| | | Total Revenues For Fund | \$0.00 | \$4,691,789.90 | \$800,000.00 | \$3,154,124.13 |
| 480000-20-2-178001 | | Educational Enhancement Trust F | Fund | | | |
| 000500 | Interest | | 0.00 | 0.00 | 47,021.06 | 0.00 |
| 001500 | Transfers | | 1,465,272,238.69 | 1,288,291,452.26 | 1,320,008,050.53 | 1,405,954,547.15 |
| 001600 | Distribution- | Transfers Required By Law | 104,127,566.09 | 122,264,363.79 | 48,156,595.49 | 0.00 |
| 001800 | Refunds | | 252,812.68 | 1,658,394.23 | 666,230.81 | 1,651,313.51 |
| 002000 | Sale Of Inve | estments | 1,196,814,622.62 | 1,217,483,391.02 | 1,014,499,689.78 | 732,605,802.39 |
| 003700 | Prior Year V | Varrant Cancellations | 3,129.71 | 0.00 | 21,706.00 | 12,442.00 |
| | | Total Revenues For Fund | \$2,766,470,369.79 | \$2,629,697,601.30 | \$2,383,399,293.67 | \$2,140,224,105.05 |
| 480000-20-2- | 543001 | State School Trust Fund | | | | |
| 000100 | Fees | | 1,088,479.45 | 1,163,183.22 | 1,149,303.13 | 1,184,083.51 |
| 000400 | Miscellaneo | us Receipts | 0.00 | 0.00 | 1,522,763.15 | 0.00 |
| 001200 | Fines, Forfe | itures, Judgments, And Penalties | 2,120,238.95 | 1,768,643.35 | 0.00 | 0.00 |
| 001500 | Transfers | | 0.00 | 0.00 | 176,863,805.00 | 267,438,054.71 |
| 001800 | Refunds | | 717,660.98 | 1,644,702.35 | 2,541.68 | 3,651,832.10 |
| 002000 | Sale Of Inve | estments | 246,286,218.35 | 178,157,915.03 | 265,457,000.00 | 101,450,000.00 |
| 003600 | Unclaimed F | Property Receipts | 151,992,985.66 | 197,000,000.00 | 0.00 | 0.00 |
| | | Total Revenues For Fund | \$402,205,583.39 | \$379,734,443.95 | \$444,995,412.96 | \$373,723,970.32 |

| | | | FY 2009 | FY 2008 | FY 2007 | FY 2006 |
|--------------|---------------|----------------------------------|--------------------|--------------------|--------------------|--------------------|
| 480000 | Departn | nent Of Education | | | | |
| 480000-20-2- | -555001 | Pub Educ Capital Outlay & Debt S | Service TF | | | |
| 000300 | Taxes | | 653,150,600.52 | 648,250,493.32 | 605,384,922.09 | 563,641,736.66 |
| 001500 | Transfers | | 0.00 | 4,695,437.62 | 0.00 | 0.00 |
| 001600 | Distribution- | Transfers Required By Law | 473,100,960.08 | 455,857,328.46 | 545,996,178.53 | 599,560,909.39 |
| 001800 | Refunds | | 7,633,323.91 | 9,169,954.67 | 21,163,261.96 | 10,294,728.98 |
| 002000 | Sale Of Inve | estments | 2,403,900,216.63 | 2,187,587,818.57 | 2,048,183,500.35 | 1,532,385,036.78 |
| 002200 | Sale Of Bon | ds/Revenue Certificates | 969,203,955.90 | 1,207,293,331.96 | 954,073,865.40 | 630,252,905.79 |
| | | Total Revenues For Fund | \$4,506,989,057.04 | \$4,512,854,364.60 | \$4,174,801,728.33 | \$3,336,135,317.60 |
| 480000-20-2- | -612001 | Sch/Dist & Com Coll Dist Cap Out | tlay & Dept Ser TF | | | |
| 001500 | Transfers | | 119,244,262.00 | 114,810,342.21 | 121,892,797.88 | 118,862,918.00 |
| 001800 | Refunds | | 0.00 | 0.00 | 221,326.37 | 0.00 |
| 002000 | Sale Of Inve | estments | 121,018,190.99 | 122,982,967.52 | 119,231,508.76 | 117,340,767.69 |
| 002200 | Sale Of Bon | ds/Revenue Certificates | 0.00 | 43,778,061.15 | 16,182,135.15 | 334,700.00 |
| | | Total Revenues For Fund | \$240,262,452.99 | \$281,571,370.88 | \$257,527,768.16 | \$236,538,385.69 |
| 480000-20-2- | -682001 | University Concurrency TF | | | | |
| 001500 | Transfers | | 0.00 | 13,196,881.77 | 12,958,781.48 | 12,568,062.21 |
| 001800 | Refunds | | 0.00 | 0.00 | 4,820.21 | 1,108.78 |
| 002000 | Sale Of Inve | estments | 65,629,684.35 | 3,900,000.00 | 20,617,690.00 | 10,700,000.00 |
| | | Total Revenues For Fund | \$65,629,684.35 | \$17,096,881.77 | \$33,581,291.69 | \$23,269,170.99 |
| 480000-74-2- | -026095 | Ancillary FAC Const TF 2006 | | | | |
| 002000 | Sale Of Inve | estments | 14,897,294.61 | 27,138,315.27 | 7,455,312.00 | 0.00 |
| 002200 | Sale Of Bon | ds/Revenue Certificates | 0.00 | 0.00 | 0.00 | 60,154,209.78 |
| | | Total Revenues For Fund | \$14,897,294.61 | \$27,138,315.27 | \$7,455,312.00 | \$60,154,209.78 |

| | | | FY 2009 | FY 2008 | FY 2007 | FY 2006 |
|--------------------|--------------|----------------------------------|---------------------|-----------------|-----------------|-----------------|
| 480000 | Departn | nent Of Education | | | | |
| 480000-74-2- | 026256 | From GR Fund | | | | |
| 002000 | Sale Of Inve | estments | 0.00 | 320,642.44 | 5,014,063.00 | 6,050,000.00 |
| 002200 | Sale Of Bon | ds/Revenue Certificates | 0.00 | 0.00 | 0.00 | 11,109,658.16 |
| | | Total Revenues For Fund | \$0.00 | \$320,642.44 | \$5,014,063.00 | \$17,159,658.16 |
| 480000-74-2-026548 | | ANC FAC Const TF | | | | |
| 002000 | Sale Of Inve | estments | 851,316.65 | 14,951,866.81 | 2,000,000.00 | 0.00 |
| 002200 | Sale Of Bon | ds/Revenue Certificates | 0.00 | 0.00 | 16,857,779.90 | 0.00 |
| | | Total Revenues For Fund | \$851,316.65 | \$14,951,866.81 | \$18,857,779.90 | \$0.00 |
| 480000-74-2- | 026646 | ANC FAC Const TF | | | | |
| 002000 | Sale Of Inve | estments | 0.00 | 6,012,595.18 | 19,889,258.00 | 0.00 |
| 002200 | Sale Of Bon | ds/Revenue Certificates | 0.00 | 0.00 | 25,839,257.55 | 0.00 |
| | | Total Revenues For Fund | \$0.00 | \$6,012,595.18 | \$45,728,515.55 | \$0.00 |
| 480000-74-2- | 026850 | Ancillary Facilities Const TF U | F Parking Garage | | | |
| 002000 | Sale Of Inve | estments | 16,803,600.28 | 636,469.07 | 0.00 | 0.00 |
| 002200 | Sale Of Bon | ds/Revenue Certificates | 0.00 | 20,270,403.13 | 0.00 | 0.00 |
| | | Total Revenues For Fund | \$16,803,600.28 | \$20,906,872.20 | \$0.00 | \$0.00 |
| 480000-74-2- | 026851 | Ancillary Facilities Const TF FS | SU Parking Garage 5 | | | |
| 002000 | Sale Of Inve | estments | 388,539.00 | 12,550,000.00 | 0.00 | 0.00 |
| 002200 | Sale Of Bon | ds/Revenue Certificates | 0.00 | 12,938,539.00 | 0.00 | 0.00 |
| | | Total Revenues For Fund | \$388,539.00 | \$25,488,539.00 | \$0.00 | \$0.00 |

| | | | FY 2009 | FY 2008 | FY 2007 | FY 2006 |
|--------------|-----------|-----------------------------------|----------------|-----------------|----------------|-----------------|
| 489000 | Florida | School For The Deaf And The Blind | | | | |
| 489000-20-2- | 555002 | Pub Ed Cap | | | | |
| 001500 | Transfers | | 7,617,855.43 | 15,094,257.82 | 8,683,800.00 | 12,472,482.00 |
| | | Total Revenues For Fund | \$7,617,855.43 | \$15,094,257.82 | \$8,683,800.00 | \$12,472,482.00 |

| | | | FY 2009 | FY 2008 | FY 2007 | FY 2006 |
|---------------|---------------------------------|------------------------------------|-----------------|-----------------|-----------------|-----------------|
| 520000 | Department Of Community Affairs | | | | | |
| 520000-20-2-3 | 349001 | Florida Forever Program Trust Fund | | | | |
| 001600 | Distribution- | Transfers Required By Law | 72,953,225.73 | 50,389,970.27 | 90,419,932.69 | 79,535,434.28 |
| 001800 | Refunds | | 157,100.60 | 34,425.00 | 207,154.17 | 77,183.75 |
| | | Total Revenues For Fund | \$73,110,326.33 | \$50,424,395.27 | \$90,627,086.86 | \$79,612,618.03 |

| | | FY 2009 | FY 2008 | FY 2007 | FY 2006 |
|--------------|--|--------------------------|---------------------|---------------------|---------------------|
| 550000 | Department Of Transportation | | | | |
| 550000-10-2- | State Transportation (Primary |) Trust Fund | | | |
| 000100 | Fees | 3,884,669.56 | 1,909,650.31 | 1,621,542.69 | 1,632,416.86 |
| 000200 | Licenses | 8,290,720.48 | 9,674,137.22 | 10,094,902.36 | 9,669,645.35 |
| 000400 | Miscellaneous Receipts | 179,395.11 | 101,064.99 | 217,060.61 | 113,912.97 |
| 000500 | Interest | 785,953.31 | 1,428,531.94 | 1,418,096.14 | 1,023,044.53 |
| 000700 | U S Grants | 1,989,317,220.85 | 2,076,037,549.99 | 2,158,241,416.13 | 1,647,400,372.01 |
| 001100 | Other Grants | 18,648,812.04 | 175,234.54 | 250,359.94 | 0.00 |
| 001200 | Fines, Forfeitures, Judgments, And Penalties | 17,830,858.07 | 23,826,840.90 | 18,795,503.31 | 16,132,862.81 |
| 001500 | Transfers | 2,889,832,858.08 | 3,479,037,359.84 | 3,378,228,196.86 | 3,854,410,781.32 |
| 001800 | Refunds | 547,214,192.54 | 626,403,922.86 | 441,643,293.43 | 500,732,788.98 |
| 001900 | Sales of Goods and Services | 10,472,655.44 | 13,884,249.21 | 14,974,830.29 | 12,860,131.62 |
| 002000 | Sale Of Investments | 4,694,000,000.00 | 5,251,000,000.00 | 4,553,300,000.00 | 4,347,000,000.00 |
| 002100 | Land Sales Or Leases | 10,700,081.46 | 11,824,615.22 | 22,121,945.25 | 12,145,777.12 |
| 002300 | Repayment Of Loans | 3,120,904.45 | 2,700,000.00 | 0.00 | 112,000,000.00 |
| 002500 | Collections Of Federal And/Or State Taxes | 972,688.77 | 1,134,384.82 | 1,280,565.00 | 1,183,111.20 |
| 002700 | Security/Escrow Deposits | 942,120.68 | 1,280,179.10 | 1,739,310.02 | 541,883.17 |
| 002800 | Insurance Recoveries-Fire Losses | 76,757.34 | 0.00 | 528,046.05 | 739,017.32 |
| 002900 | Sale Of Surplus Property | 760,612.05 | 760,806.27 | 1,242,399.50 | 1,754,987.94 |
| 003600 | Unclaimed Property Receipts | 4,416.22 | 622.23 | 12,076.24 | 4,497.54 |
| 003700 | Prior Year Warrant Cancellations | 782,584.02 | 3,619,680.25 | 684,439.90 | 5,272,254.75 |
| 003800 | 12 Month Old Warrants (12 Mo Void) | 15,637.41 | 187,813.37 | 6,239.16 | 0.00 |
| 004000 | Other Non Operating Receipts | 1,297,533.65 | 2,739,767.07 | 3,463,685.28 | 3,223,168.68 |
| 004700 | Repayment Of Revolving Funds | 102,500.00 | 0.00 | 0.00 | 2,600.00 |
| | Total Revenues For Fund | \$10,199,233,171.53 | \$11,507,726,410.13 | \$10,609,863,908.16 | \$10,527,843,254.17 |
| 550000-20-2- | 586001 Right-Of-Way Acquisition And | l Bridge Construction TF | | | |
| 001500 | Transfers | 287,000,000.00 | 210,000,000.00 | 336,102,205.08 | 386,790,372.00 |
| 002000 | Sale Of Investments | 292,328,000.00 | 156,398,000.00 | 261,707,000.00 | 311,350,500.00 |
| 003700 | Prior Year Warrant Cancellations | 666,817.00 | 39,113.00 | 5,200.00 | 43,016.00 |
| | Total Revenues For Fund | \$579,994,817.00 | \$366,437,113.00 | \$597,814,405.08 | \$698,183,888.00 |

| | | | FY 2009 | FY 2008 | FY 2007 | FY 2006 |
|--------------|--------------|----------------------------------|--------------------|--------------------|--------------------|--------------------|
| 550000 | Departn | nent Of Transportation | | | | |
| 550000-50-2- | 199001 | Everglades Parkway Construction | on Trust Fund | | | |
| 002000 | Sale Of Inve | estments | 0.00 | 0.00 | 4,115,823.32 | 449,185.76 |
| | | Total Revenues For Fund | \$0.00 | \$0.00 | \$4,115,823.32 | \$449,185.76 |
| 550000-50-2- | 324001 | Turnpike Renewal & Replaceme | nt Trust Fund | | | |
| 001500 | Transfers | | 51,699,999.96 | 60,300,000.00 | 78,249,370.41 | 35,196,000.00 |
| 002000 | Sale Of Inve | estments | 33,387,000.00 | 91,014,000.00 | 67,265,000.00 | 28,480,000.00 |
| 002800 | Insurance R | ecoveries-Fire Losses | 104,192.28 | 0.00 | 0.00 | 0.00 |
| | | Total Revenues For Fund | \$85,191,192.24 | \$151,314,000.00 | \$145,514,370.41 | \$63,676,000.00 |
| 550000-50-2- | 326001 | Turnpike General Reserve Trust | Fund | | | |
| 000100 | Fees | | 90,748.57 | 59,774.16 | 69,304.75 | 89,051.88 |
| 000400 | Miscellaneo | us Receipts | 4,701.85 | 4,918.92 | 4,251.03 | 14,711.19 |
| 000500 | Interest | | 71,119.05 | 130,730.30 | 309,941.17 | 142,532.54 |
| 001100 | Other Grant | s | 622,505.94 | 37,421.25 | 13,050.00 | 0.00 |
| 001200 | Fines, Forfe | itures, Judgments, And Penalties | 10,757.38 | 13,810.61 | 179,694.60 | 2,642.66 |
| 001500 | Transfers | | 172,782,698.87 | 404,220,968.28 | 339,934,824.70 | 206,442,460.09 |
| 001800 | Refunds | | 14,444,453.81 | 3,521,461.64 | 4,649,632.74 | 4,445,025.87 |
| 001900 | Sales of Go | ods and Services | 3,679.82 | 3,830.00 | 2,737.00 | 2,155.00 |
| 002000 | Sale Of Inve | estments | 654,443,000.00 | 748,985,000.00 | 618,375,000.00 | 609,667,002.46 |
| 002100 | Land Sales | Or Leases | 9,130,384.52 | 10,754,701.32 | 11,720,969.13 | 10,203,683.74 |
| 002700 | Security/Esc | crow Deposits | 150,000.00 | 0.00 | 0.00 | 0.00 |
| 002800 | Insurance R | ecoveries-Fire Losses | 44,075.42 | 1,617,276.19 | 0.00 | 99,489.40 |
| 002900 | Sale Of Sur | plus Property | 3,329.00 | 7,618.39 | 298.75 | 1,240.00 |
| 003000 | Receipts Fro | om Sba-Excluding | 247,908,339.26 | 398,249,216.64 | 424,811,206.93 | 463,130,712.76 |
| 003700 | Prior Year V | Varrant Cancellations | 0.00 | 20,000.00 | 0.00 | 0.00 |
| | | Total Revenues For Fund | \$1,099,709,793.49 | \$1,567,626,727.70 | \$1,400,070,910.80 | \$1,294,240,707.59 |

| | | | FY 2009 | FY 2008 | FY 2007 | FY 2006 |
|--------------------|---------------|---------------------------------|------------------|------------------|------------------|------------------|
| 550000 | Departm | ent Of Transportation | | | | |
| 550000-50-2-3 | 340008 | Turnpike Bond Construction 200 | OB TF | | | |
| 002000 | Sale Of Inves | stments | 558,702.55 | 2,488,806.46 | 4,605,835.00 | 874,328.00 |
| | | Total Revenues For Fund | \$558,702.55 | \$2,488,806.46 | \$4,605,835.00 | \$874,328.00 |
| 550000-50-2-3 | 340009 | Turnpike Bond Construction 200 | 3C TF | | | |
| 002000 | Sale Of Inves | stments | 0.00 | 0.00 | 0.00 | 61,783,409.26 |
| | | Total Revenues For Fund | \$0.00 | \$0.00 | \$0.00 | \$61,783,409.26 |
| 550000-50-2-3 | 340010 | Turnpike Bond Construction 200 | 4A TF | | | |
| 002000 Sale Of Inv | | stments | 0.00 | 0.00 | 126,706,651.65 | 125,478,621.02 |
| | | Total Revenues For Fund | \$0.00 | \$0.00 | \$126,706,651.65 | \$125,478,621.02 |
| 550000-50-2-3 | 340011 | TPK Bond Construction TF 2006. | A | | | |
| 002000 | Sale Of Inves | stments | 0.00 | 92,166,300.63 | 187,821,082.31 | 0.00 |
| 002200 | Sale Of Bond | ls/Revenue Certificates | 0.00 | 0.00 | 275,563,487.72 | 0.00 |
| | | Total Revenues For Fund | \$0.00 | \$92,166,300.63 | \$463,384,570.03 | \$0.00 |
| 550000-50-2-3 | 340013 | Turnpike Bond Construction TF | 2008A | | | |
| 002000 | Sale Of Inves | stments | 159,242,300.50 | 38,488,589.74 | 0.00 | 0.00 |
| 002200 | Sale Of Bond | ls/Revenue Certificates | 0.00 | 193,124,059.15 | 0.00 | 0.00 |
| | | Total Revenues For Fund | \$159,242,300.50 | \$231,612,648.89 | \$0.00 | \$0.00 |
| 550000-74-2-4 | 413001 | Jax Transportation Auth Proj Co | nst TF 1990 | | | |
| 002000 | Sale Of Inves | stments | 0.00 | 0.00 | 0.00 | 5,853,042.76 |
| | | Total Revenues For Fund | \$0.00 | \$0.00 | \$0.00 | \$5,853,042.76 |

| | | | FY 2009 | FY 2008 | FY 2007 | FY 2006 |
|--|---------------|--|---------|-----------------|-----------------|-----------------|
| <i>550000</i> | Departme | ent Of Transportation | | | | |
| 550000-74-2-41 | 3002 | Jax Transportation Auth Proj Const TF 1992 | | | | |
| 002000 | Sale Of Inves | tments | 0.00 | 0.00 | 5,201,748.21 | 1,849,263.81 |
| | | Total Revenues For Fund | \$0.00 | \$0.00 | \$5,201,748.21 | \$1,849,263.81 |
| 550000-74-2-413003 Jax Transportation Auth Proj Cor | | Jax Transportation Auth Proj Const TF 1997 | | | | |
| 002000 | Sale Of Inves | tments | 0.00 | 16,595,397.09 | 11,004,032.83 | 17,397,579.18 |
| | | Total Revenues For Fund | \$0.00 | \$16,595,397.09 | \$11,004,032.83 | \$17,397,579.18 |
| 550000-74-2-418001 Jefferson Co 1992 Proj Const TF DOT | | Jefferson Co 1992 Proj Const TF DOT | | | | |
| 002000 | Sale Of Inves | tments | 0.00 | 0.00 | 0.00 | 1,231,137.18 |
| | | Total Revenues For Fund | \$0.00 | \$0.00 | \$0.00 | \$1,231,137.18 |

| | | FY 2009 | FY 2008 | FY 2007 | FY 2006 |
|---------------|-------------------------------------|------------------|------------------|------------------|------------------|
| 600000 | Department Of Children And Families | | | | |
| 600000-20-2-4 | Welfare Transition TF | | | | |
| 000500 | Interest | 3,753.50 | 9,713.81 | 0.00 | 0.00 |
| 000700 | U S Grants | 589,515,426.07 | 586,546,928.14 | 524,954,275.89 | 544,684,343.27 |
| 001500 | Transfers | 12,000,000.00 | 16,000,000.00 | 0.00 | 0.00 |
| 001800 | Refunds | 31,217.17 | 107,302.78 | 169,470.72 | 6,218.11 |
| 003700 | Prior Year Warrant Cancellations | 54.54 | 1,761.97 | 0.00 | 1,317.48 |
| | Total Revenues For Fund | \$601,550,451.28 | \$602,665,706.70 | \$525,123,746.61 | \$544,691,878.86 |

| | | | FY 2009 | FY 2008 | FY 2007 | FY 2006 |
|--------------|-----------|-------------------------|----------------|----------------|---------|----------------|
| 640000 | Departn | nent Of Health | | | | |
| 640000-20-2- | 401001 | Welfare Transition TF | | | | |
| 001500 | Transfers | | 5,569,055.86 | 8,326,720.00 | 0.00 | 8,937,877.06 |
| | | Total Revenues For Fund | \$5,569,055.86 | \$8,326,720.00 | \$0.00 | \$8,937,877.06 |

| | | | FY 2009 | FY 2008 | FY 2007 | FY 2006 |
|--------------|-------------|-------------------------------|----------------|----------------|-----------------|-----------------|
| 670000 | Agency | For Persons With Disabilities | | | | |
| 670000-20-2- | 021017 | Administrative TF | | | | |
| 000700 | U S Grants | | 100,147.30 | 165,688.72 | 135,188.18 | 208,029.36 |
| 001500 | Transfers | | 0.00 | 0.00 | 0.00 | 1,554,163.51 |
| 001800 | Refunds | | 0.00 | 0.00 | 150.00 | 0.00 |
| 002300 | Repayment C | Of Loans | 17,595.00 | 10,046.06 | 21,182.90 | 0.00 |
| | | Total Revenues For Fund | \$117,742.30 | \$175,734.78 | \$156,521.08 | \$1,762,192.87 |
| 670000-20-2- | 122026 | Tobacco Settlement TF | | | | |
| 001500 | Transfers | | 4,264,800.00 | 9,281,380.00 | 22,609,461.00 | 22,609,461.00 |
| | | Total Revenues For Fund | \$4,264,800.00 | \$9,281,380.00 | \$22,609,461.00 | \$22,609,461.00 |
| 670000-20-2- | 261025 | Federal Grants TF | | | | |
| 000700 | U S Grants | | 735,888.43 | 822,563.26 | 703,695.91 | 269,700.43 |
| 001500 | Transfers | | 64,467.54 | 85,838.45 | 32,382.93 | 526,735.85 |
| 001800 | Refunds | | 3,777.64 | 134.61 | 0.00 | 0.00 |
| | | Total Revenues For Fund | \$804,133.61 | \$908,536.32 | \$736,078.84 | \$796,436.28 |

| | | | FY 2009 | FY 2008 | FY 2007 | FY 2006 |
|--------------|----------------------------------|----------------------------------|------------------|-----------------|-----------------|------------------|
| 670000 | Agency | For Persons With Disabilities | | | | |
| 670000-20-2- | -516013 | Operations & Maintenance TF | | | | |
| 000100 | Fees | | 5,422,709.43 | 5,380,540.34 | 5,637,661.72 | 5,804,530.90 |
| 000200 | Licenses | | 26.00 | 5.00 | 0.00 | 136.00 |
| 000400 | Miscellaneo | ous Receipts | 0.00 | 50.00 | 0.00 | 0.00 |
| 000700 | U S Grants | | 24,928,157.49 | 21,150,047.80 | 20,104,396.12 | 13,836,792.92 |
| 001200 | Fines, Forfe | itures, Judgments, And Penalties | 0.00 | 3,415.00 | 4,115.00 | 3,375.00 |
| 001500 | Transfers | | 79,427,538.04 | 64,484,430.21 | 66,354,844.51 | 145,052,536.50 |
| 001800 | Refunds | | 27,115.40 | 11,242.38 | 49,643.96 | 62,038.20 |
| 001900 | Sales of Goods and Services | | 38.18 | 0.00 | 0.00 | 104.40 |
| 002000 | Sale Of Investments | | 110,000.00 | 0.00 | 0.00 | 0.00 |
| 002800 | Insurance Recoveries-Fire Losses | | 0.00 | 0.00 | 54,554.40 | 4,084.61 |
| 002900 | Sale Of Sur | plus Property | 1,851.00 | 1,410.00 | 0.00 | 0.00 |
| 003700 | Prior Year V | Varrant Cancellations | 2,942.61 | 2,534.54 | 6,170.59 | 0.00 |
| 005900 | Client Depo | sits | 163,000.00 | 0.00 | 0.00 | 0.00 |
| | | Total Revenues For Fund | \$110,083,378.15 | \$91,033,675.27 | \$92,211,386.30 | \$164,763,598.53 |
| 670000-20-2- | -639027 | Social Service Block Grant TF | | | | |
| 001500 | Transfers | | 17,740,081.00 | 19,738,545.00 | 17,720,074.00 | 25,309,459.93 |
| 001800 | Refunds | | 5,542.25 | 114,883.43 | 25,304.61 | 5,360.22 |
| 003700 | Prior Year V | Varrant Cancellations | 8,258.80 | 23,073.16 | 94,191.26 | 0.00 |
| | | Total Revenues For Fund | \$17,753,882.05 | \$19,876,501.59 | \$17,839,569.87 | \$25,314,820.15 |

| | | | FY 2009 | FY 2008 | FY 2007 | FY 2006 |
|---------------|---------------|--------------------------------------|-------------------|------------------|------------------|------------------|
| 720000 | Departm | nent Of Management Services | | | | |
| 720000-20-2-5 | 532002 | Police And Firefighters Premium T | ax TF | | | |
| 001600 | Distribution- | Transfers Required By Law | 150,116,965.20 | 206,099,663.38 | 157,105,368.51 | 144,621,074.26 |
| 001800 | Refunds | | 211,716.12 | 388,940.89 | 225,398.67 | 311,418.04 |
| 002000 | Sale Of Inve | stments | 159,510,000.00 | 161,219,000.00 | 126,692,000.00 | 130,000,000.00 |
| | | Total Revenues For Fund | \$309,838,681.32 | \$367,707,604.27 | \$284,022,767.18 | \$274,932,492.30 |
| 720000-60-2-2 | 225001 | Florida Facilities Pool Working Cap | oital TF | | | |
| 001500 | Transfers | | 5,500,000.00 | 0.00 | 0.00 | 0.00 |
| 002000 | Sale Of Inve | stments | 613,000.00 | 24,000.00 | 0.00 | 0.00 |
| 003000 | Receipts Fro | m Sba-Excluding | 205,000.00 | 500,000.00 | 500,000.00 | 2,540,000.00 |
| | | Total Revenues For Fund | \$6,318,000.00 | \$524,000.00 | \$500,000.00 | \$2,540,000.00 |
| 720000-60-2-3 | 313001 | Florida Facilitiess Pool Clearing Tr | rust Fund | | | |
| 002100 | Land Sales (| Or Leases | 91,621,639.09 | 92,738,385.08 | 87,930,523.89 | 85,455,842.14 |
| | | Total Revenues For Fund | \$91,621,639.09 | \$92,738,385.08 | \$87,930,523.89 | \$85,455,842.14 |
| 720000-60-2-4 | 495002 | Public FAC Financing TF 1988 | | | | |
| 002000 | Sale Of Inve | stments | 758,741.85 | 0.00 | 0.00 | 0.00 |
| | | Total Revenues For Fund | \$758,741.85 | \$0.00 | \$0.00 | \$0.00 |
| 720000-60-2-4 | 495005 | Public Facilities Financing TF 1991 | Construct Acct | | | |
| 002000 | Sale Of Inve | stments | 45,196.25 | 0.00 | 0.00 | 0.00 |
| | | Total Revenues For Fund | \$45,196.25 | \$0.00 | \$0.00 | \$0.00 |
| 720000-60-2-4 | 495008 | Public Facilities Financing TF 1993 | BC Construct Acct | | | |
| 002000 | Sale Of Inve | stments | 268,960.23 | 0.00 | 0.00 | 0.00 |
| | | Total Revenues For Fund | \$268,960.23 | \$0.00 | \$0.00 | \$0.00 |

| | | FY 2009 | FY 2008 | FY 2007 | FY 2006 |
|--------------------|---------------------------------------|------------------|----------------|--------------|--------------|
| 720000 Depa | rtment Of Management Services | | | | |
| 720000-60-2-495009 | Public FAC Financing TF 1996 | | | | |
| 002000 Sale Of I | nvestments | 22,675.84 | 0.00 | 0.00 | 0.00 |
| | Total Revenues For Fund | \$22,675.84 | \$0.00 | \$0.00 | \$0.00 |
| 720000-60-2-495010 | Public Facilities Financing TF 1996A | A Construct Acct | | | |
| 002000 Sale Of I | nvestments | 464,625.61 | 0.00 | 0.00 | 0.00 |
| | Total Revenues For Fund | \$464,625.61 | \$0.00 | \$0.00 | \$0.00 |
| 720000-60-2-495011 | Public Facilities Financing TF 1996E | 3 Construct Acct | | | |
| 002000 Sale Of I | nvestments | 311,566.51 | 0.00 | 0.00 | 0.00 |
| | Total Revenues For Fund | \$311,566.51 | \$0.00 | \$0.00 | \$0.00 |
| 720000-60-2-495012 | Public Facilities Financing TF 1997 | A Construct Acct | | | |
| 002000 Sale Of I | nvestments | 657,616.87 | 96,638.42 | 657,544.97 | 195,843.16 |
| | Total Revenues For Fund | \$657,616.87 | \$96,638.42 | \$657,544.97 | \$195,843.16 |
| 720000-60-2-495014 | Public Facilities Financing TF Series | s 1998B | | | |
| 002000 Sale Of I | nvestments | 2,180,014.14 | 1,126,750.53 | 0.00 | 0.00 |
| | Total Revenues For Fund | \$2,180,014.14 | \$1,126,750.53 | \$0.00 | \$0.00 |
| 720000-60-2-495015 | Public Facilities Financing TF Series | s 1999A | | | |
| 002000 Sale Of I | nvestments | 1,068,734.83 | 0.00 | 0.00 | 0.00 |
| | Total Revenues For Fund | \$1,068,734.83 | \$0.00 | \$0.00 | \$0.00 |
| 720000-60-2-495016 | Public Facilities Financing TF Series | s 1999B | | | |
| 002000 Sale Of I | nvestments | 303,394.56 | 0.00 | 0.00 | 0.00 |
| | Total Revenues For Fund | \$303,394.56 | \$0.00 | \$0.00 | \$0.00 |

| | | | FY 2009 | FY 2008 | FY 2007 | FY 2006 |
|--|---------------------|-----------------------------------|---------------------|--------------------|--------------------|--------------------|
| 720000 | Departn | nent Of Management Services | | | | |
| 720000-60-2-495017 Public Facilities Financing TF Series | | ries 2000 | | | | |
| 002000 | Sale Of Investments | | 324,629.66 | 0.00 | 0.00 | 0.00 |
| | | Total Revenues For Fund | \$324,629.66 | \$0.00 | \$0.00 | \$0.00 |
| 720000-60-2- | 495018 | Public Facilities Financing TF Se | ries 2001 | | | |
| 002000 | Sale Of Investments | | 43,602,347.50 | 1,222,740.99 | 0.00 | 0.00 |
| 002200 | Sale Of Bon | ds/Revenue Certificates | 0.00 | 0.00 | 93,113,323.40 | 0.00 |
| | | Total Revenues For Fund | \$43,602,347.50 | \$1,222,740.99 | \$93,113,323.40 | \$0.00 |
| 720000-60-2- | 495019 | Public Facilities Financing TF 20 | 008 | | | |
| 002000 | Sale Of Investments | | 3,296,262.62 | 0.00 | 0.00 | 0.00 |
| 002200 | Sale Of Bon | ds/Revenue Certificates | 33,291,678.40 | 0.00 | 0.00 | 0.00 |
| | | Total Revenues For Fund | \$36,587,941.02 | \$0.00 | \$0.00 | \$0.00 |
| 720000-73-2- | 309001 | Florida Retirement System Trust | Fund | | | |
| 000600 | Employee A | and Employer Contributions | 1,726,977.33 | 858,278.72 | 1,875,515.88 | 2,835,261.64 |
| 001500 | Transfers | | 119.02 | 124.65 | 471.78 | 2,446.23 |
| 001800 | Refunds | | 124,832.04 | 39,944.51 | 33,756.39 | 286,298.66 |
| 002000 | Sale Of Inve | estments | 5,670,377,000.00 | 5,166,870,993.00 | 4,777,779,450.00 | 4,364,824,250.00 |
| 003700 | Prior Year W | Varrant Cancellations | 559,122.76 | 848,212.97 | 338,170.42 | 694,299.93 |
| 003800 | 12 Month Ol | ld Warrants (12 Mo Void) | 1,022,164.03 | 1,408,796.13 | 944,783.34 | 707,561.64 |
| | | Total Revenues For Fund | \$5,673,810,215.18 | \$5,170,026,349.98 | \$4,780,972,147.81 | \$4,369,350,118.10 |
| 720000-73-2- | 345001 | FL Retirement Sys Preservation (| of Benefits Plan TF | | | |
| 000600 | Employee A | and Employer Contributions | 223,883.37 | 59,847.27 | 166,076.03 | 156,470.69 |
| | | Total Revenues For Fund | \$223,883.37 | \$59,847.27 | \$166,076.03 | \$156,470.69 |

| | | | FY 2009 | FY 2008 | FY 2007 | FY 2006 |
|---------------|-------------------------------------|-------------------------------------|------------------------|------------------|------------------|------------------|
| 720000 | Departn | nent Of Management Services | | | | |
| 720000-73-2-3 | 379001 | Institute of Food & Agriculture Sc. | ience Supp Retiremt TF | | | |
| 000600 | Employee And Employer Contributions | | 0.00 | 0.00 | 1,264,745.34 | 1,183,362.50 |
| 002000 | Sale Of Investments | | 0.00 | 0.00 | 545,700.00 | 959,000.00 |
| 003800 | 12 Month O | d Warrants (12 Mo Void) | 0.00 | 0.00 | 1,872.54 | 0.00 |
| | | Total Revenues For Fund | \$0.00 | \$0.00 | \$1,812,317.88 | \$2,142,362.50 |
| 720000-73-2- | 515002 | Senior Mgmt Svcs Optional Annua | ity Program TF | | | |
| 000600 | Employee A | nd Employer Contributions | 637,088.08 | 718,656.14 | 831,549.71 | 958,615.54 |
| 002000 | Sale Of Inve | estments | 382,580.18 | 627,763.00 | 785,599.37 | 627,000.00 |
| | | Total Revenues For Fund | \$1,019,668.26 | \$1,346,419.14 | \$1,617,149.08 | \$1,585,615.54 |
| 720000-73-2- | 517001 | Optional Retirement Program Trus | st Fund | | | |
| 000600 | Employee A | nd Employer Contributions | 198,970,718.28 | 207,726,752.01 | 199,254,209.83 | 182,188,162.93 |
| 001500 | Transfers | | 4,023.66 | 0.00 | 0.00 | 0.00 |
| 002000 | Sale Of Inve | estments | 40,066,066.00 | 77,832,000.00 | 97,936,690.97 | 97,216,357.48 |
| | | Total Revenues For Fund | \$239,040,807.94 | \$285,558,752.01 | \$297,190,900.80 | \$279,404,520.41 |
| 720000-73-2- | 570001 | Pretax Benefits TF DMS | | | | |
| 000600 | Employee A | nd Employer Contributions | 101,493,611.62 | 100,208,205.67 | 98,170,485.96 | 96,022,719.45 |
| 001200 | Fines, Forfe | itures, Judgments, And Penalties | 42,500.00 | 0.00 | 0.00 | 0.00 |
| 001800 | Refunds | | 0.00 | 13.94 | 4.95 | 146.16 |
| 002000 | Sale Of Inve | estments | 71,024,000.00 | 110,628,000.00 | 99,412,000.00 | 84,416,200.00 |
| 003700 | Prior Year V | Varrant Cancellations | 2,562.12 | 694.43 | 1,366.75 | 0.00 |
| | | Total Revenues For Fund | \$172,562,673.74 | \$210,836,914.04 | \$197,583,857.66 | \$180,439,065.61 |
| 720000-73-2- | 583001 | Retiree Health Insurance Subsidy | TF | | | |
| 000600 | Employee A | nd Employer Contributions | 3,222,984.13 | 2,128,822.93 | 147,581.52 | 179,889.32 |
| 002000 | Sale Of Inve | estments | 318,600,000.00 | 303,811,000.00 | 290,438,500.00 | 275,556,000.00 |
| | | Total Revenues For Fund | \$321,822,984.13 | \$305,939,822.93 | \$290,586,081.52 | \$275,735,889.32 |

| | | | FY 2009 | FY 2008 | FY 2007 | FY 2006 |
|--------------------|--------------|-----------------------------------|--------------------|--------------------|--------------------|--------------------|
| 720000 | Departr | ment Of Management Services | | | | |
| 720000-73-2- | 667002 | State Employees Life Insurance Ti | rust Fund | | | |
| 000600 | Employee A | and Employer Contributions | 37,292,049.30 | 38,071,813.13 | 33,797,763.15 | 29,522,131.52 |
| 001500 | Transfers | | 0.00 | 1,100,000.00 | 3,500,000.00 | 4,400,000.00 |
| 001800 | Refunds | | 0.00 | 0.00 | 148.75 | 0.00 |
| 002000 | Sale Of Inve | estments | 29,459,000.00 | 35,416,000.00 | 29,777,000.00 | 30,037,000.00 |
| 003700 | Prior Year V | Varrant Cancellations | 287.81 | 343.05 | 4.20 | 0.00 |
| | | Total Revenues For Fund | \$66,751,337.11 | \$74,588,156.18 | \$67,074,916.10 | \$63,959,131.52 |
| 720000-73-2-667003 | | State Employees Life Insurance P | remiums TF | | | |
| 000600 | Employee A | and Employer Contributions | 0.00 | 0.00 | 93.63 | 1,791.17 |
| 002000 | Sale Of Inve | estments | 0.00 | 0.00 | 10,234,163.68 | 16,099,000.00 |
| | | Total Revenues For Fund | \$0.00 | \$0.00 | \$10,234,257.31 | \$16,100,791.17 |
| 720000-73-2- | 668003 | State Employees Health Insurance | e Trust Fund | | | |
| 000600 | Employee A | and Employer Contributions | 1,560,996,455.90 | 1,490,512,108.74 | 1,359,240,632.55 | 1,267,734,960.46 |
| 001200 | Fines, Forfe | eitures, Judgments, And Penalties | 89,316.19 | 247,589.54 | 8,429.90 | 8,148.72 |
| 001500 | Transfers | | 21,000,000.00 | 25,407,057.19 | 22,600,000.00 | 25,500,000.00 |
| 001800 | Refunds | | 29,319,779.16 | 37,810,615.55 | 22,714,781.66 | 26,070,722.47 |
| 002000 | Sale Of Inve | estments | 1,075,220,000.00 | 1,017,888,000.00 | 851,337,000.00 | 918,792,000.00 |
| 003700 | Prior Year V | Varrant Cancellations | 11,565.46 | 22,312.74 | 0.00 | 742.24 |
| | | Total Revenues For Fund | \$2,686,637,116.71 | \$2,571,887,683.76 | \$2,255,900,844.11 | \$2,238,106,573.89 |
| 720000-73-2- | 668004 | State Employees Health Ins TF Tri | Care | | | |
| 000600 | Employee A | and Employer Contributions | 0.00 | 3,334,029.55 | 7,074,833.27 | 5,541,583.90 |
| 002000 | Sale Of Inve | estments | 0.00 | 3,494,936.97 | 5,467,000.00 | 4,778,000.00 |
| | | Total Revenues For Fund | \$0.00 | \$6,828,966.52 | \$12,541,833.27 | \$10,319,583.90 |

| | | | FY 2009 | FY 2008 | FY 2007 | FY 2006 |
|---------------|-------------------------------------|-----------------------------------|--------------------|--------------------|--------------------|--------------------|
| 720000 | Departn | nent Of Management Services | | | | |
| 720000-73-2- | 671002 | State Employees Disability Insura | nce TF | | | |
| 000600 | Employee And Employer Contributions | | 754,560.38 | 1,002,123.68 | 959,813.37 | 2,014,345.32 |
| 002000 | Sale Of Inve | stments | 0.00 | 193,000.00 | 3,618,000.00 | 4,517,000.00 |
| | | Total Revenues For Fund | \$754,560.38 | \$1,195,123.68 | \$4,577,813.37 | \$6,531,345.32 |
| 720000-73-2- | 705001 | FRS Contributions Clearing TF | | | | |
| 000600 | Employee And Employer Contributions | | 3,710,667,048.41 | 3,592,757,760.87 | 3,310,304,748.64 | 2,595,135,746.86 |
| 002000 | 2000 Sale Of Investments | | 0.00 | 0.00 | 24,800,400.00 | 0.00 |
| | | Total Revenues For Fund | \$3,710,667,048.41 | \$3,592,757,760.87 | \$3,335,105,148.64 | \$2,595,135,746.86 |
| 720000-74-2- | 638001 | Social Security Contribution Trus | t Fund | | | |
| 002000 | Sale Of Inve | estments | 0.00 | 0.00 | 0.00 | 223.96 |
| | | Total Revenues For Fund | \$0.00 | \$0.00 | \$0.00 | \$223.96 |
| 720000-74-2- | 674002 | State Employees Savings Bond To | rust Fund | | | |
| 002000 | Sale Of Inve | estments | 0.00 | 0.00 | 0.00 | 38.63 |
| | | Total Revenues For Fund | \$0.00 | \$0.00 | \$0.00 | \$38.63 |

| | | | FY 2009 | FY 2008 | FY 2007 | FY 2006 |
|--------------|--------------|----------------------------------|--------------------|--------------------|--------------------|--------------------|
| 730000 | Departi | ment Of Revenue | | | | |
| 730000-20-2- | 028001 | Apalachicola Bay Oyster Surchar | ge Clearing TF | | | |
| 000100 | Fees | | 0.00 | 0.00 | 0.00 | 26,589.50 |
| | | Total Revenues For Fund | \$0.00 | \$0.00 | \$0.00 | \$26,589.50 |
| 730000-20-2- | 166001 | Documentary Stamp Tax Clearing | Trust Fund | | | |
| 000300 | Taxes | | 1,122,781,683.99 | 1,954,931,180.92 | 3,032,836,536.76 | 4,058,326,210.27 |
| 001800 | Refunds | | 1,474,063.93 | 708,754.83 | 325,255.70 | 81,902.49 |
| 004000 | Other Non (| Operating Receipts | 12,282,702.56 | 24,176,322.57 | 36,189,363.95 | 47,942,773.93 |
| | | Total Revenues For Fund | \$1,136,538,450.48 | \$1,979,816,258.32 | \$3,069,351,156.41 | \$4,106,350,886.69 |
| 730000-20-2- | 319001 | Fuel Tax Collection Trust Fund | | | | |
| 000300 | Taxes | | 2,226,487,657.50 | 2,294,863,554.14 | 2,318,494,478.63 | 2,238,436,312.88 |
| 000400 | Miscellaneo | ous Receipts | 0.00 | 0.00 | 0.00 | 9,502.15 |
| 001800 | Refunds | | 38,367.47 | 240,286.81 | 461,597.66 | 15,491.34 |
| 003700 | Prior Year V | Narrant Cancellations | 0.00 | 11.24 | 12,477.35 | 38,505.19 |
| | | Total Revenues For Fund | \$2,226,526,024.97 | \$2,295,103,852.19 | \$2,318,968,553.64 | \$2,238,499,811.56 |
| 730000-20-2- | 492002 | Motor Vehicle Warranty Trust Fur | nd | | | |
| 000100 | Fees | | 1,324,765.40 | 2,098,792.28 | 2,320,075.73 | 2,358,264.01 |
| 001500 | Transfers | | 441.00 | 452.00 | 688.00 | 606.00 |
| 001800 | Refunds | | 5,950.00 | 21,902.57 | 56,658.22 | 102,202.33 |
| | | Total Revenues For Fund | \$1,331,156.40 | \$2,121,146.85 | \$2,377,421.95 | \$2,461,072.34 |
| 730000-20-2- | 494001 | Motor Vehicle Rental Surcharge C | Clearing TF | | | |
| 000100 | Fees | | 120,477,469.58 | 138,441,244.23 | 134,379,445.18 | 136,715,423.06 |
| 001800 | Refunds | | 13,712,091.59 | 12,886,589.08 | 11,816,829.67 | 13,981,065.39 |
| | | Total Revenues For Fund | \$134,189,561.17 | \$151,327,833.31 | \$146,196,274.85 | \$150,696,488.45 |

| | | | FY 2009 | FY 2008 | FY 2007 | FY 2006 | |
|--------------------|---------|---|------------------|------------------|------------------|------------------|--|
| 730000 | Departn | ment Of Revenue | | | | | |
| 730000-20-2- | 508001 | Oil And Gas Tax Trust Fund | | | | | |
| 000300 | Taxes | | 7,860,482.89 | 13,263,928.76 | 9,288,043.81 | 9,554,037.39 | |
| 001800 | Refunds | | 0.00 | 122,636.16 | 0.00 | 0.00 | |
| | | Total Revenues For Fund | \$7,860,482.89 | \$13,386,564.92 | \$9,288,043.81 | \$9,554,037.39 | |
| 730000-20-2- | 544001 | Pollutant Tax Clearing Trust Fund | | | | | |
| 000300 | Taxes | | 236,530,384.15 | 253,530,922.54 | 261,436,580.10 | 266,145,467.91 | |
| 001800 | Refunds | | 5,250.38 | 12,048.98 | 67,864.60 | 69,838.03 | |
| | | Total Revenues For Fund | \$236,535,634.53 | \$253,542,971.52 | \$261,504,444.70 | \$266,215,305.94 | |
| 730000-20-2- | 617001 | Second-Hand Dealer & Secondary Metals Recycler Cl | | | | | |
| 000100 | Fees | | 12.00 | 12,127.50 | 10,503.00 | 11,609.00 | |
| | | Total Revenues For Fund | \$12.00 | \$12,127.50 | \$10,503.00 | \$11,609.00 | |
| 730000-20-2- | 618001 | State Alternative Fuel User Fees | | | | | |
| 000100 | Fees | | 122,645.43 | 142,513.20 | 178,428.50 | 285,870.72 | |
| | | Total Revenues For Fund | \$122,645.43 | \$142,513.20 | \$178,428.50 | \$285,870.72 | |
| 730000-20-2-636001 | | Severance Tax Solid Mineral Trust I | Fund | | | | |
| 000100 | Fees | | 7,894,077.57 | 10,412,471.56 | 7,292,474.54 | 3,570,338.58 | |
| 000300 | Taxes | | 73,455,876.93 | 43,229,733.19 | 36,507,907.03 | 45,966,128.92 | |
| | | Total Revenues For Fund | \$81,349,954.50 | \$53,642,204.75 | \$43,800,381.57 | \$49,536,467.50 | |

| | | | FY 2009 | FY 2008 | FY 2007 | FY 2006 |
|--------------------|---------------|---------------------------------|------------------|------------------|------------------|------------------|
| 730000 | Departm | nent Of Revenue | | | | |
| 730000-20-2- | 645002 | Solid Waste Management Clearing | Trust Fund | | | |
| 000100 | Fees | | 23,043,594.47 | 27,190,226.09 | 29,063,558.06 | 29,514,575.38 |
| 000300 | Taxes | | 7,816,690.95 | 9,026,680.19 | 9,278,774.91 | 9,355,620.13 |
| 001800 | Refunds | | 2,900,459.57 | 76,231.01 | 353,729.12 | 560,072.10 |
| 005000 | Suspense | | 12,625,400.18 | 15,601,276.31 | 15,614,843.50 | 15,134,127.00 |
| | | Total Revenues For Fund | \$46,386,145.17 | \$51,894,413.60 | \$54,310,905.59 | \$54,564,394.61 |
| 730000-20-2-733001 | | Dept of Revenue Premium Tax Cle | aring TF | | | |
| 000300 | Taxes | | 654,045,281.45 | 718,285,950.12 | 774,034,517.03 | 678,310,170.91 |
| 001800 | Refunds | | 1,263,609.38 | 7,439,014.19 | 177,195.85 | 433,839.70 |
| | | Total Revenues For Fund | \$655,308,890.83 | \$725,724,964.31 | \$774,211,712.88 | \$678,744,010.61 |
| 730000-71-2- | 625002 | Security Deposits Trust Fund | | | | |
| 002700 | Security/Esc | row Deposits | 165,606.48 | 35,154.59 | 5,700.00 | 29,974.52 |
| | | Total Revenues For Fund | \$165,606.48 | \$35,154.59 | \$5,700.00 | \$29,974.52 |
| 730000-74-2- | 081002 | Child Support Clearing TF | | | | |
| 001500 | Transfers | | 2,241,987.00 | 2,241,987.00 | 31,395,913.00 | 7,700,000.00 |
| 001800 | Refunds | | 413,552.34 | 333,531.73 | 156,011.25 | 100,106.85 |
| 005900 | Client Depos | sits | 289,457,109.16 | 218,058,132.68 | 168,812,251.39 | 163,971,636.56 |
| | | Total Revenues For Fund | \$292,112,648.50 | \$220,633,651.41 | \$200,364,175.64 | \$171,771,743.41 |
| 730000-74-2- | 144001 | County Revenue Sharing TF | | | | |
| 001500 | Transfers | | 50,000,000.00 | 50,000,000.00 | 55,000,000.00 | 50,000,000.00 |
| 001600 | Distribution- | Transfers Required By Law | 339,394,623.46 | 376,961,910.31 | 401,172,936.79 | 397,046,671.52 |
| | | Total Revenues For Fund | \$389,394,623.46 | \$426,961,910.31 | \$456,172,936.79 | \$447,046,671.52 |

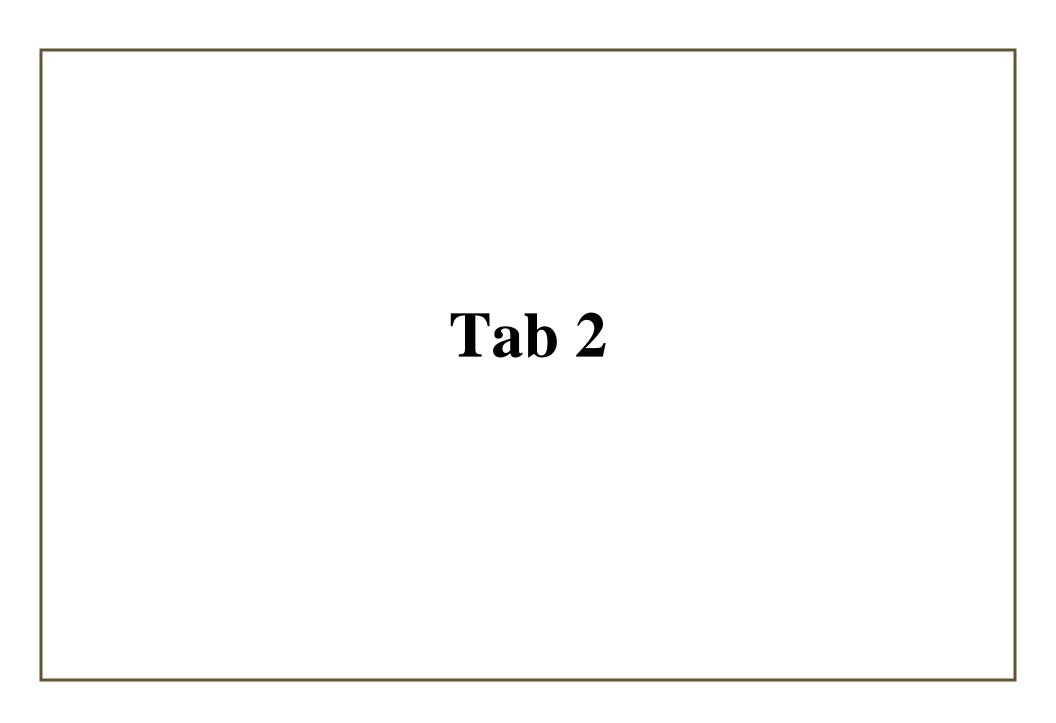
| | | | FY 2009 | FY 2008 | FY 2007 | FY 2006 |
|-----------------------|---------------|-------------------------------------|---------------------|--------------------|--------------------|--------------------|
| 730000 | Departi | ment Of Revenue | | | | |
| 730000-74-2- | -290002 | Firefighters Supplemental Compe | ensation TF DOR | | | |
| 001600 | Distribution- | -Transfers Required By Law | 27,381,019.01 | 30,477,550.95 | 17,765,613.10 | 13,096,735.39 |
| 003700 | Prior Year V | Varrant Cancellations | 0.00 | 93,348.49 | 0.00 | 110,833.27 |
| | | Total Revenues For Fund | \$27,381,019.01 | \$30,570,899.44 | \$17,765,613.10 | \$13,207,568.66 |
| 730000-74-2- | -448001 | Local Option Fuel Tax Trust Fund | ı | | | |
| 001500 | Transfers | | 5,801,289.91 | 6,297,015.90 | 7,274,296.27 | 8,083,446.69 |
| 001800 | Refunds | | 2,428,237.06 | 0.00 | 0.00 | 0.00 |
| 004000 | Other Non (| Operating Receipts | 749,711,804.82 | 769,853,795.44 | 778,194,393.28 | 806,819,675.76 |
| | | Total Revenues For Fund | \$757,941,331.79 | \$776,150,811.34 | \$785,468,689.55 | \$814,903,122.45 |
| 730000-74-2- | -449001 | Local Alternative Fuel User Fees | Clearing TF | | | |
| 001800 | Refunds | | 57,891.84 | 72,625.57 | 118,372.14 | 262,162.98 |
| | | Total Revenues For Fund | \$57,891.84 | \$72,625.57 | \$118,372.14 | \$262,162.98 |
| 730000-74-2- | -455001 | Local Gov't Half-Cent Sales Tax C | Clearing Trust Fund | | | |
| 001500 | Transfers | | 1,446,409,262.57 | 1,583,954,692.85 | 1,723,507,521.21 | 1,710,008,248.29 |
| 001600 | Distribution- | -Transfers Required By Law | 58,617,680.10 | 56,633,102.89 | 49,193,752.38 | 52,371,007.23 |
| 001800 | Refunds | | 0.00 | 114,763.86 | 0.00 | 0.00 |
| | | Total Revenues For Fund | \$1,505,026,942.67 | \$1,640,702,559.60 | \$1,772,701,273.59 | \$1,762,379,255.52 |
| 730000-74-2- | 459002 | Discretionary Sales Surtax Clearing | ng TF | | | |
| 001600 Distribution-1 | | -Transfers Required By Law | 75,709,755.11 | 69,197,693.86 | 62,558,707.93 | 64,932,183.46 |
| 001800 | Refunds | | 0.00 | 0.00 | 0.00 | 4,639.83 |
| 004000 | Other Non (| Operating Receipts | 1,682,364,358.82 | 1,832,187,718.02 | 1,933,881,381.91 | 1,904,505,921.27 |
| | | Total Revenues For Fund | \$1,758,074,113.93 | \$1,901,385,411.88 | \$1,996,440,089.84 | \$1,969,442,744.56 |

| | | | FY 2009 | FY 2008 | FY 2007 | FY 2006 |
|--------------|---------------|-----------------------------------|--------------------|--------------------|--------------------|--------------------|
| 730000 | Departi | ment Of Revenue | | | | |
| 730000-74-2- | -460001 | Local Option Tourist Developmen | t TF | | | |
| 001500 | Transfers | | 11,941.38 | 24,246.91 | 20,692.83 | 16,496.00 |
| 004000 | Other Non (| Operating Receipts | 5,044,510.84 | 6,383,719.00 | 6,372,141.45 | 4,447,006.68 |
| | | Total Revenues For Fund | \$5,056,452.22 | \$6,407,965.91 | \$6,392,834.28 | \$4,463,502.68 |
| 730000-74-2- | -465001 | Communications Service Tax Clea | aring TF | | | |
| 000300 | Taxes | | 1,441,593,077.82 | 1,417,092,476.90 | 1,387,220,272.35 | 1,329,417,616.40 |
| 001800 | Refunds | | 5,474,098.46 | 16,670,794.57 | 307,412.49 | 730,889.11 |
| 003700 | Prior Year \ | Varrant Cancellations | 0.00 | 14,186.48 | 0.00 | 210.28 |
| | | Total Revenues For Fund | \$1,447,067,176.28 | \$1,433,777,457.95 | \$1,387,527,684.84 | \$1,330,148,715.79 |
| 730000-74-2- | -501001 | Municipal Revenue Sharing TF | | | | |
| 001500 | Transfers | | 45,000,000.00 | 45,000,000.00 | 50,000,000.00 | 45,000,000.00 |
| 001600 | Distribution | -Transfers Required By Law | 302,905,303.92 | 332,691,868.83 | 349,747,679.58 | 348,360,360.49 |
| 003700 | Prior Year \ | Varrant Cancellations | 0.00 | 0.00 | 0.00 | 2,095.83 |
| | | Total Revenues For Fund | \$347,905,303.92 | \$377,691,868.83 | \$399,747,679.58 | \$393,362,456.32 |
| 730000-74-2- | -588001 | DOR Clerks of the Court TF | | | | |
| 000100 | Fees | | 10,140,959.81 | 7,545,811.91 | 5,254,886.81 | 5,522,054.78 |
| 001200 | Fines, Forfe | eitures, Judgments, And Penalties | 11,618,614.64 | 15,465,510.99 | 9,614,416.46 | 24,689,217.70 |
| 001800 | Refunds | | 217,696.05 | 0.00 | 0.00 | 0.00 |
| 005000 | Suspense | | 2,514,769.54 | 3,435,814.55 | 3,181,994.32 | 3,152,926.18 |
| | | Total Revenues For Fund | \$24,492,040.04 | \$26,447,137.45 | \$18,051,297.59 | \$33,364,198.66 |
| 730000-74-2- | -662001 | Local Communications Services 1 | Fax Clearing TF | | | |
| 001600 | Distribution- | -Transfers Required By Law | 873,700,000.00 | 818,000,000.00 | 744,000,000.00 | 784,000,000.00 |
| 001800 | Refunds | | 10,567,128.62 | 0.00 | 0.00 | 0.00 |
| | | Total Revenues For Fund | \$884,267,128.62 | \$818,000,000.00 | \$744,000,000.00 | \$784,000,000.00 |

| | | | FY 2009 | FY 2008 | FY 2007 | FY 2006 |
|--------------|-------------|--------------------------------|-----------------|-----------------|-----------------|-----------------|
| 730000 | Departi | ment Of Revenue | | | | |
| 730000-74-2- | 777001 | Ninth-Cent Fuel Tax Trust Fund | | | | |
| 004000 | Other Non (| Operating Receipts | 79,970,579.40 | 83,434,901.41 | 84,969,839.70 | 82,952,928.83 |
| | | Total Revenues For Fund | \$79,970,579.40 | \$83,434,901.41 | \$84,969,839.70 | \$82,952,928.83 |

| | | | FY 2009 | FY 2008 | FY 2007 | FY 2006 |
|--------------------|---------------|-------------------------------------|------------------|--------------------|--------------------|--------------------|
| 760000 | Departn | nent Of Highway Safety And Moto | or Vehicles | | | |
| 760000-20-2- | 410001 | International Registration Clearing |) TF | | | |
| 000200 | Licenses | | 26,933,221.11 | 49,752,631.15 | 53,425,538.68 | 62,004,805.81 |
| 001200 | Fines, Forfei | tures, Judgments, And Penalties | 110,620.00 | 171,005.00 | 146,840.00 | 131,225.00 |
| 001500 | Transfers | | 35,280.00 | 71,390.00 | 55,880.00 | 69,630.00 |
| 001800 | Refunds | | 0.00 | 3,537.05 | 19,448.53 | 0.00 |
| | | Total Revenues For Fund | \$27,079,121.11 | \$49,998,563.20 | \$53,647,707.21 | \$62,205,660.81 |
| 760000-20-2- | 452001 | License Tax Collection TF | | | | |
| 000200 | Licenses | | 18,021,775.96 | 18,345,482.96 | 18,728,018.91 | 19,334,349.91 |
| 001800 | Refunds | | 0.00 | 0.00 | 3,586.33 | 0.00 |
| | | Total Revenues For Fund | \$18,021,775.96 | \$18,345,482.96 | \$18,731,605.24 | \$19,334,349.91 |
| 760000-20-2-488001 | | Motor Vehicle License Clearing Th | = | | | |
| 000100 | Fees | | 0.00 | 0.00 | 184.20 | 4,325.27 |
| 000200 | Licenses | | 962,318,761.07 | 993,563,330.03 | 1,006,222,596.73 | 1,015,924,793.86 |
| 000400 | Miscellaneou | us Receipts | 5,797.50 | 0.00 | 0.00 | 13,000.00 |
| 001500 | Transfers | | 27,360,394.34 | 42,558,001.45 | 48,235,116.77 | 47,335,740.60 |
| 001800 | Refunds | | 0.00 | 69,906.72 | 28,760.70 | 453.34 |
| 001900 | Sales of Goo | ods and Services | 84,850.49 | 114,826.50 | 133,627.59 | 128,417.23 |
| | | Total Revenues For Fund | \$989,769,803.40 | \$1,036,306,064.70 | \$1,054,620,285.99 | \$1,063,406,730.30 |
| 760000-74-2- | 625002 | Security Deposits TF Hwy Safety | Admin Div | | | |
| 001800 | Refunds | | 0.00 | 16,687.70 | 9,050.56 | 0.00 |
| 002700 | Security/Esc | row Deposits | 2,147,463.54 | 2,356,972.82 | 2,849,957.01 | 3,501,873.96 |
| | | Total Revenues For Fund | \$2,147,463.54 | \$2,373,660.52 | \$2,859,007.57 | \$3,501,873.96 |

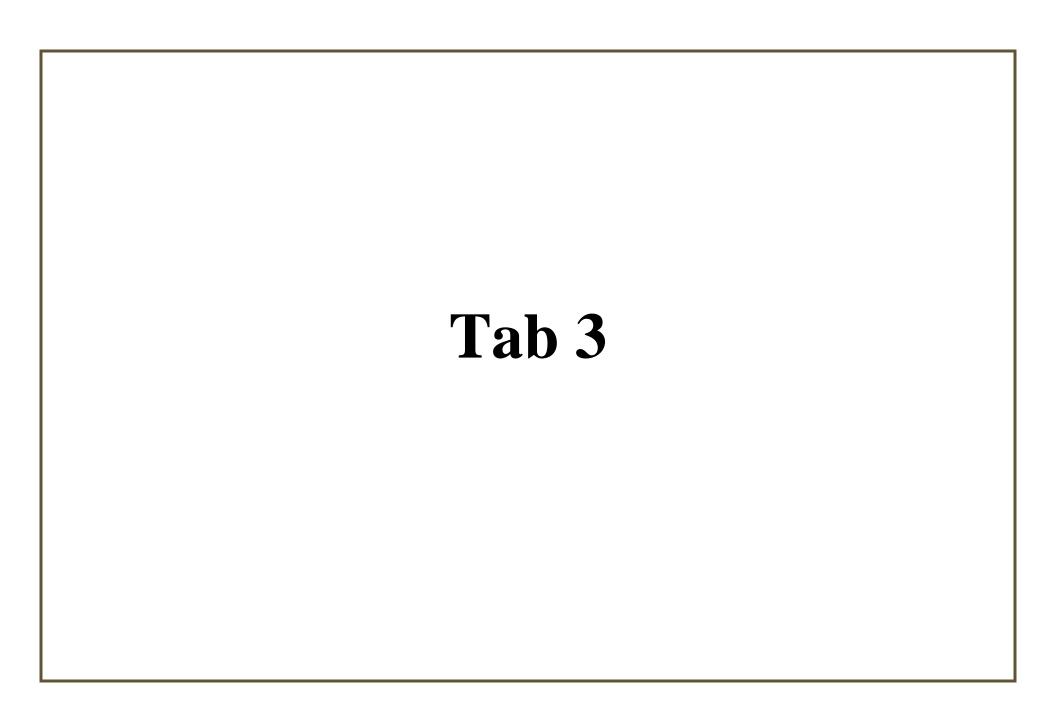
| | | | FY 2009 | FY 2008 | FY 2007 | FY 2006 |
|--------------------|----------------------------------|------------------------------------|-----------------|------------------|-----------------|-----------------|
| 800000 | Departm | ent Of Juvenile Justice | | | | |
| 800000-20-2-685001 | | Shared County/State Juvenile Deten | tion TF | | | |
| 000100 | Fees | | 93,493,034.95 | 100,511,106.59 | 91,983,069.02 | 88,338,323.49 |
| 001800 | Refunds | | 1,425.69 | 387,549.15 | 1,479.79 | 0.00 |
| 003700 | Prior Year Warrant Cancellations | | 934.00 | 0.00 | 2,100.26 | 0.00 |
| | | Total Revenues For Fund | \$93,495,394.64 | \$100,898,655.74 | \$91,986,649.07 | \$88,338,323.49 |



TRUST FUNDS SCHEDULED TO TERMINATE

DURING THE PERIOD SEPTEMBER 1, 2009 THROUGH AUGUST 31, 2010 (REVISED 10/15/2009)

There are no trust funds scheduled to terminate during the period September 1, 2009 through August 31, 2010.



During the Regular Session of the Legislature in Year 2010

OLO - 310000 EXECUTIVE OFFICE OF THE GOVERNOR

| L1 | SF | FID | FUND TITLE |
|----|----|-----|--|
| 31 | 2 | 175 | ECONOMIC DEVELOPMENT TRANSPORTATION TF-EOG |
| 31 | 2 | 177 | ECONOMIC DEVELOPMENT TF EOG TRADE & TOURISM |
| 31 | 2 | 338 | FLORIDA INTERNATIONAL TRADE & PROMOTION TRUST FUND |
| 31 | 2 | 339 | GRANTS & DONATIONS TF EOG |
| 31 | 2 | 535 | PLANNING AND BUDGETING SYSTEM TRUST FUND-EOG |
| 31 | 2 | 551 | PROFESSIONAL SPORTS DEVELOPMENT TRUST FUND |
| 31 | 2 | 595 | BROWNFIELD PROPERTY OWNERSHIP CLEAR ASSIT REV OLV |
| 31 | 2 | 605 | SALARY CLEARING TRUST FUND-FLAIR USE ONLY |
| 31 | 2 | 722 | TOURISM PROMOTION TF EOG |
| 31 | 2 | 732 | FROM TRUST FUNDS DFS/EOG |

During the Regular Session of the Legislature in Year 2010

OLO - 420000 DEPARTMENT OF AGRICULTURE AND CONSUMER SERVICES

| L1 | SF | FID | FUND TITLE |
|----|----|-----|--|
| 42 | 2 | 021 | ADMINISTRATIVE TRUST FUND AGRIADMIN DIV. |
| 42 | 2 | 025 | AGRICULTURAL LAW ENFORCEMENT TRUST FUND |
| 42 | 2 | 093 | CITRUS INSPECTION TRUST FUND DEPT OF AGRICULTURE |
| 42 | 2 | 133 | CONTRACT AND GRANTS TRUST FUND DACS |
| 42 | 2 | 163 | DIVISION OF LICENSING TRUST FUND DOS |
| 42 | 2 | 261 | FEDERAL GRANTS TRUST FUND - DACS |
| 42 | 2 | 321 | GENERAL INSPECTION TRUST FUND DACS |
| 42 | 2 | 349 | FLORIDA FOREVER PROGRAM TRUST FUND |
| 42 | 2 | 360 | AGRICULTURAL EMERGENCY ERADICATION TRUST FUND |
| 42 | 2 | 381 | INCIDENTAL TRUST FUND DACS |
| 42 | 2 | 466 | MARKET TRADE SHOW TRUST FUND |
| 42 | 2 | 473 | MARKET IMPROVEMENTS WORKING CAPITAL TF DACS |
| 42 | 2 | 507 | PLANT INDUSTRY TRUST FUND DACS |
| 42 | 2 | 528 | PEST CONTROL TRUST FUND-DEPT AG&CS |
| 42 | 2 | 564 | QUARTER HORSE RACING PROMOTION TF DACS |
| 42 | 2 | 584 | RELOCATION AND CONSTRUCTION TRUST FUND DACS |
| 42 | 2 | 605 | SALARY CLEARING TRUST FUND-FLAIR USE ONLY |
| 42 | 2 | 609 | FLORIDA SALTWATER PRODUCTS PROMOTION TF DACS |
| 42 | 2 | 719 | FED EQUITABLE SHARING/LAW ENFORCEMENT TF DACS |
| 42 | 2 | 773 | VITICULTURE TRUST FUND DACS |
| 42 | 2 | 920 | FLORIDA AGRICULTURAL PROMOTION CAMPAIGN TF |
| 42 | 2 | 931 | CONSERVATION AND RECREATION LANDS PROGRAM T F |

During the Regular Session of the Legislature in Year 2010

OLO - 450000 DEPARTMENT OF STATE

| L1 | SF | FID | FUND TITLE |
|----|----|-----|---|
| 45 | 2 | 279 | FLORIDA FINE ARTS TRUST FUND DOS |
| 45 | 2 | 339 | GRANTS AND DONATIONS TF DOS-DIV OF ARCHIVES |
| 45 | 2 | 450 | LIBRARY SERVICES TF DOS |
| 45 | 2 | 478 | CULTURAL INSTITUTIONS TRUST FUND DOS |
| 45 | 2 | 510 | OPERATING TRUST FUNDDOS SEC. STATE-ARCH. DIV. |
| 45 | 2 | 572 | RECORDS MANAGEMENT TRUST FUND-DEPT OF STATE |
| 45 | 2 | 605 | SALARY CLEARING TRUST FUND-FLAIR USE ONLY |

During the Regular Session of the Legislature in Year 2010

OLO - 520000 DEPARTMENT OF COMMUNITY AFFAIRS

| L1 | SF | FID | FUND TITLE |
|----|----|-----|--|
| 52 | 2 | 021 | ADMINISTRATIVE TRUST FUND DCA-MGT DIV. |
| 52 | 2 | 109 | FL SM CITIES COMM DEVELOPMENT BLOCK GRANT TF-DCA |
| 52 | 2 | 118 | COMMUNITY SERVICES BLOCK GRANT TRUST FUND DCA |
| 52 | 2 | 174 | ENERGY CONSUMPTION TF DCA-RES MGT DIV. |
| 52 | 2 | 191 | EMERGENCY MANAGEMENT, PREPAREDNESS & ASSIST TF DCA |
| 52 | 2 | 244 | FLORIDA COMMUNITIES TRUST FUND DCA |
| 52 | 2 | 250 | LOCAL GOVERNMENT HOUSING TRUST FUND DCA |
| 52 | 2 | 255 | STATE HOUSING TRUST FUND DCA |
| 52 | 2 | 332 | FLORIDA PRESERVATION 2000 TRUST FUND-SERIES 1991 |
| 52 | 2 | 339 | GRANTS & DONATIONS TRUST FUND DCA-MGT DIV. |
| 52 | 2 | 349 | FLORIDA FOREVER PROGRAM TRUST FUND |
| 52 | 2 | 451 | LOW INCOME HOME ENERGY ASST TF DCA-PROG PLAN |
| 52 | 2 | 510 | OPERATING TRUST FUND DCA |
| 52 | 2 | 525 | FEDERAL EMERGENCY MGMT PROGRAMS SUPPORT TF DCA |
| 52 | 2 | 605 | SALARY CLEARING TRUST FUND-FLAIR USE ONLY |
| 52 | 2 | 750 | U.S. CONTRIBUTIONS TRUST FUND DCA |

During the Regular Session of the Legislature in Year 2010

OLO - 570000 DEPARTMENT OF CITRUS

| L1 | SF | FID | FUND TITLE |
|----|----|-----|--|
| 57 | 2 | 090 | CITRUS ADVERTISING TRUST FUND DEPT OF CITRUS |
| 57 | 2 | 605 | SALARY CLEARING TRUST FUND-FLAIR USE ONLY |

During the Regular Session of the Legislature in Year 2010

OLO - 600000 DEPARTMENT OF CHILDREN AND FAMILIES

| L1 | SF | FID | FUND TITLE |
|----|----|-----|---|
| 60 | 2 | 021 | ADMINISTRATIVE TRUST FUND-DEPT OF CHILDREN & FAM |
| 60 | 2 | 027 | ALCOHOL, DRUG ABUSE, & MENTAL HEALTH T F-DEPT C&F |
| 60 | 2 | 083 | CHILD WELFARE TRAINING T F-DEPT OF CHIL & FAMIL |
| 60 | 2 | 088 | CHILDREN AND ADOLESCENT SUBSTANCE ABUSE T F-DCF |
| 60 | 2 | 113 | COMMUNITY RESOURCES DEVELOPMENT T F-DCF |
| 60 | 2 | 122 | C & F TOBACCO SETTLEMENT TF |
| 60 | 2 | 128 | CHILD ADVOCACY TRUST FUND |
| 60 | 2 | 157 | DOMESTIC VIOLENCE TRUST FUND-DEPT OF C&F |
| 60 | 2 | 261 | FEDERAL GRANTS TRUST FUND - DCF |
| 60 | 2 | 339 | GRANTS AND DONATIONS TRUST FUND-DEPT OF C&F |
| 60 | 2 | 401 | WELFARE TRANSITION TRUST FUNDS |
| 60 | 2 | 516 | OPERATIONS AND MAINTENANCE TRUST FUND-DCF |
| 60 | 2 | 579 | REFUGEE ASSISTANCE TRUST FUND-DEPT OF C&F |
| 60 | 2 | 605 | SALARY CLEARING TRUST FUND-FLAIR USE ONLY |
| 60 | 2 | 639 | SOCIAL SERVICES BLOCK GRANT T F-DEPT OF C&F |
| 60 | 2 | 792 | WORKING CAPITAL TRUST FUND-C&F |

During the Regular Session of the Legislature in Year 2010

OLO - 610000 PUBLIC SERVICE COMMISSION

| L1 | SF | FID | FUND TITLE |
|----|----|-----|---|
| 61 | 2 | 573 | REGULATORY TRUST FUND PSC |
| 61 | 2 | 605 | SALARY CLEARING TRUST FUND-FLAIR USE ONLY |

During the Regular Session of the Legislature in Year 2010

OLO - 720000 DEPARTMENT OF MANAGEMENT SERVICES

| L1 | SF | FID | FUND TITLE |
|----|----|-----|--|
| 72 | 2 | 021 | ADMINISTRATIVE TRUST FUND DMS |
| 72 | 2 | 033 | ARCHITECTS INCIDENTAL TRUST FUND DMS |
| 72 | 2 | 066 | AIRCRAFT TRUST FUND DMS |
| 72 | 2 | 105 | COMMUNICATIONS WORKING CAPITAL TRUST FUND DMS |
| 72 | 2 | 225 | FLORIDA FACILITIES POOL WORKING CAPITAL TF |
| 72 | 2 | 309 | FLORIDA RETIREMENT SYSTEM TRUST FUND DMS |
| 72 | 2 | 313 | FLORIDA FACILITIES POOL CLEARING TRUST FUND DMS |
| 72 | 2 | 339 | GRANTS & DONATIONS TF ADMIN-HUM REL DIV. DMS |
| 72 | 2 | 344 | WIRELESS EMERGENCY TELEPHONE SYSTEM TRUST FUND |
| 72 | 2 | 345 | FL RETIREMENT SYS PRESERVATION OF BENEFITS T F |
| 72 | 2 | 379 | INSTITUTE OF FOOD AG SCIE SUPP RET TRUST FUND |
| 72 | 2 | 432 | STATE AGENCY LAW ENFORCEMENT RADIO SYSTEM TF DMS |
| 72 | 2 | 486 | MOTOR VEHICLE OPERATING TRUST FUND DMS |
| 72 | 2 | 495 | PUBLIC FACILITIES FINANCING TRUST FUND 2008 |
| 72 | 2 | 510 | OPERATING TF ADMIN HR |
| 72 | 2 | 515 | SENIOR MANAGEMENT SERVICE OPTIONAL ANNTY PRG DMS |
| 72 | 2 | 517 | OPTIONAL RETIREMENT PROGRAM TRUST FUND DMS |
| 72 | 2 | 532 | POLICE AND FIREFIGHTERS PREMIUM TAX TF DMS |
| 72 | 2 | 558 | PUBLIC EMPLOYEES RELATIONS COMMISSION TF |
| 72 | 2 | 570 | PRETAX BENEFITS TRUST FUND DMS |
| 72 | 2 | 583 | RETIREE HEALTH INSURANCE SUBSIDY TRUST FUND DMS |
| 72 | 2 | 605 | SALARY CLEARING TRUST FUND-FLAIR USE ONLY |
| 72 | 2 | 638 | SOCIAL SECURITY CONTRIBUTION TRUST FUND DMS |

During the Regular Session of the Legislature in Year 2010

| 72 | 2 | 667 | STATE EMPLOYEES LIFE INSURANCE PREMIUMS TF |
|----|---|-----|---|
| 72 | 2 | 668 | STATE EMPLOYEES HEALTH INSURANCE TRUST FUND DMS |
| 72 | 2 | 671 | STATE EMPLOYEES DISABILITY INSURANCE TF DMS |
| 72 | 2 | 674 | ST EMPLOYEE SAVINGS BOND TF ADMIN-RETR DIV. DMS |
| 72 | 2 | 678 | STATE PERSONNEL SYSTEM TRUST FUND DMS |
| 72 | 2 | 696 | SUPERVISION TRUST FUND DMS |
| 72 | 2 | 699 | SURPLUS PROPERTY REVOLVING TRUST FUND DMS |
| 72 | 2 | 705 | FRS CONTRIBUTIONS CLEARING TF |
| 72 | 2 | 792 | WORKING CAPITAL TF DMS-EDP DIV. ADMIN CONTRL |

During the Regular Session of the Legislature in Year 2010

OLO - 729700 DIVISION OF ADMINISTRATIVE HEARINGS

| Ll | SF | FID | FUND TITLE |
|----|----|-----|---|
| 72 | 2 | 021 | ADMINISTRATIVE TRUST FUND ADMIN HEARINGS DIV. |
| 72 | 2 | 510 | OPER ATING TRUST FUND-DOAH |



ALEX SINK CHIEF FINANCIAL OFFICER STATE OF FLORIDA

Florida Department of Financial Services